International route new registrant retention rates 2013-2017: Practitioner psychologists



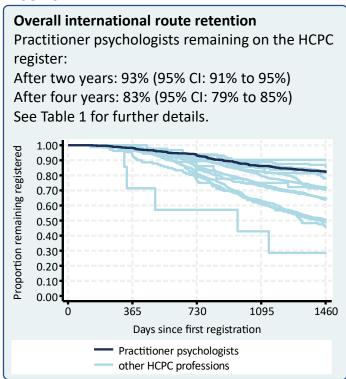
INTRODUCTION

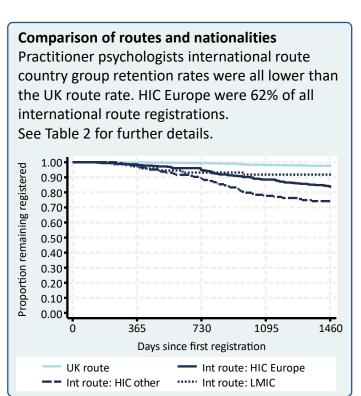
The HCPC has assessed the length of time that International route registrants remained registered for following their first registration. This analysis is hoped to contribute to wider workforce planning efforts.

METHODS

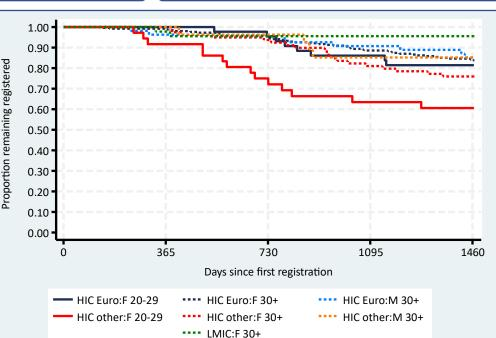
All new international route Practitioner psychologists first registering between 01 March 2013 and 28 Feb 2017 were included (n=574) and their registration status at least four years later determined. The registrant's nationalities were grouped by World Bank income categories as at 2015 into High Income Countries (HIC) or Low & Middle Income Countries (LMIC). The Kaplan-Meier method was used to estimate the percent remaining registered and the corresponding 95% confidence intervals for those estimates.

RESULTS









International route new registrant retention rates 2013-2017: Practitioner psychologists



Table 1: Overall international route retention							
Profession	n	%	95% CI				
Operating dept. practitioners	31	90.3	72.9 to 96.8				
Clinical scientists	161	86.3	80.0 to 90.8				
Practitioner psychologists	574	82.5	79.2 to 85.4				
Biomedical scientists	863	82.1	79.4 to 84.5				
Arts therapists	49	81.6	67.7 to 90.0				
Hearing aid dispensers	86	77.9	67.6 to 85.3				
Prosthetists / orthotists	36	72.2	54.5 to 84.0				
Radiographers	2,056	71.5	69.5 to 73.4				
Paramedics	998	70.5	67.6 to 73.2				
Physiotherapists	3,457	64.5	62.9 to 66.1				
Dietitians	548	63.9	59.7 to 67.7				
Occupational therapists	1,114	50.5	47.5 to 53.4				
Speech & language therapists	623	48.7	44.7 to 52.6				
Chiropodists / podiatrists	132	46.0	37.3 to 54.3				
Orthoptists	7	28.6	4.1 to 61.2				

CONCLUSIONS

Practitioner psychologists had the third highest international route retention rate with fewer than one in five having left within four years.

For all HCPC professions combined, lower fouryear retention rates were observed in international route registrants who were one or more of younger, female or from HIC, particularly from those outside of Europe.

In these regards, international route Practitioner psychologists, in comparison to all other HCPC professions combined, were:

- more likely to be aged 30+ (82% vs. 31%)
- more likely to be female (82% vs. 68%)
- more likely to be from HIC Europe :
 - HIC Europe (62% vs. 44%)
 - HIC other (25% vs. 37%)
 - LMIC (13% vs. 19%)

The difference in these percentages, particularly in terms of age and country income group, may in part explain the relatively high level of international route retention for Practitioner psychologists.

Table 2: Comparison of routes and nationalities, Practitioner psychologists						
Retention rate						
95% CI						
97.0 to 97.9						
79.8 to 87.4						
66.2 to 80.6						
82.6 to 96.2						
79.8 to 66.2 to						

Table 3: International route demographic groups, Practitioner psychologists							
	,		Retention rate				
Demographic group	n	%	%	95% CI			
HIC Europe: Female 20-29	44	8	81.4	66.3 to 90.3			
HIC Europe: Female 30+	254	44	84.2	79.2 to 88.2			
HIC Europe: Male 20-29	5	1	-	-			
HIC Europe: Male 30+	54	9	85.2	72.6 to 93.3			
HIC other: Female 20-29	36	6	60.6	42.7 to 74.5			
HIC other: Female 30+	79	14	76.0	64.9 to 83.9			
HIC other: Male 20-29	2	<1	-	-			
HIC other: Male 30+	27	5	85.2	65.2 to 94.2			
LMIC: Female 20-29	14	2	-	-			
LMIC: Female 30+	45	8	95.6	83.4 to 98.9			
LMIC: Male 20-29	3	1	-	-			
LMIC: Male 30+	11	2	-	-			

Table 4: Largest international route nationalities, Practitioner psychologists						
r ractitioner psycholog	R					
Country of nationality	n	%	%	95% CI		
Australia	80	14	73.6	62.4 to 81.9		
United Kingdom	71	12	90.1	80.3 to 95.1		
Italy	59	10	88.1	76.7 to 94.2		
Portugal	46	8	89.1	75.8 to 95.3		
South Africa	38	7	86.8	71.2 to 94.3		
Spain	34	6	91.2	75.1 to 97.1		
Republic of Ireland	33	6	63.6	45.0 to 77.5		
United States	33	6	78.8	60.6 to 89.3		
Greece	31	5	87.1	69.2 to 95.0		
Poland	24	4	95.8	73.9 to 99.4		
New Zealand	17	3	-	-		
Romania	13	2	-	-		
France	11	2	-	-		
Netherlands	11	2	-	-		
India	10	2	-	-		