Case Information

The statistical information relating to the work of the Fitness to Practise Department can be found in the management information pack. This report provides other pertinent information. The FTP team are currently working on revisions to the management pack which will be available at a future Committee. Management reports are produced and reviewed on a monthly basis to aid in resource and activity planning. Forecasting is done on a regular basis and at least at the 3, 6 and 8 (to time with the budget cycle) points to ensure activity continues as planned or is re-planned where required

Number of open cases pre-Investigating Committee Panel

At the end of December 2013 there were 787 non GSCC transfer cases open. This includes new cases received regarding social workers since 1 August 2012. 472 new cases concerning social workers have been received since August 2012. This is 56% of the total number of cases received since this date.

The internal measure is that 73% of pre-ICP cases should be 5 months old or less. In December 77% of cases under investigation were less than five months old since receipt with no ICP date fixed. The types of cases that are older than 5 months old continue to be those involving on-going disciplinary investigations or capability proceedings which are delayed due

| Date | Ver. | Dept/Cmte | Doc Type | Title | Status |
|---------|------|-----------|-----------------|--|-------------------|
| 12-2012 | b | INF | CER | Director's Report Committee February 2013 | Final DD: None |

to the long-term absence of the registrant. We hold monthly case progression conferences, which require a review of cases that are more than 4 months old with no ICP date fixed. The case progression conferences focus on cases over 5 months old to ensure matters are progressed as quickly as possible. Further, the Case Advancement Team holds its own case management strategy meetings to identify specialist methods for progressing more complex cases or identifying pragmatic solutions to cases that may be difficult to progress.

The monthly case progression conferences are also an opportunity for case managers to discuss issues and seek advice on how to progress cases. Six cases were considered at the Case Progression Conference in December. Two cases involved Local Authorities that had not responded to requests for information made under Article 25(1) in relation to cases involving Social Work registrants. No cases were referred to the Advancement Team.

The number of cases per Case Manager is in line with forecast. However, the cases are not evenly distributed amongst Case Managers- a number of case managers have caseloads exceeding 40. This is because a number of new starters commenced in November and therefore cannot carry full caseloads until they have completed the requisite training. Cases will be more evenly distributed once the new Case Managers complete their training and induction. Each week, the Case Team Managers review the distribution of cases and

Int. Aud. Internal RD: None the resources available with a view to reallocating work and targeting the work of the Case Support Officers to best effect.

Case to referred to final hearing

Of the non social work transfer cases considered by an Investigating Committee panel between April 2012 and December 2012 the case to answer percentage was 58%. We have closed 400 cases between April and December 2012 without referral to an Investigating Committee Panel because the case did not meet the standard of acceptance for allegations.

Investigations Managers continued to attend ICPs in December in November to brief panels on their role, remind them of the realistic prospect test and the impact of referring "weak" cases or poorly framed allegations to final hearing. The Lead Hearings Officer has also continued to bring to the attention of the Investigations Managers issues concerning allegation drafting which will be fed into the on-going training programme.

Number of cases awaiting hearing

At the end of December 2012, there were 245 non social work transfer cases awaiting consideration by a substantive hearing panel with 66 cases non-social work cases ready to fix and in the process of being scheduled. 56 cases have been fixed for a final hearing and a further 21 in the process of being rescheduled.

General Social Care Council Transfer Cases

At the end of December, there were 120 cases within the pre ICP and enquiry remit. 15 GSCC transfer case were closed between August and December without referral to an investigating committee. 83 cases have been considered by panels of the Investigating Committee with a case to answer percentage of 90%. One final hearing has been heard with the registrant struck off the Register. As at the end of December, 7 hearings have been or are in the process of being fixed. From January 2013, a weekly tele-conference has taken place with Kingsley Napley to discuss the transfer cases that are ready to list

Suitability Scheme

The Suitability Scheme is now operational with transfer student cases received from the GSCC assessed via the scheme. A common theme is whether information addressed to the suitability scheme should be managed via that scheme.

High Court and First Tier Tribunal Cases

At the end of December there were 3 outstanding high court appeals, an application to further extend an interim order and 3 on-going judicial review matters. There are no on-going appeals against registration appeal panel decisions.

7 of the 9 First Tier Tribunal cases have now concluded. 4 appeals were allowed and 3 were dismissed.

 Date
 Ver.
 Dept/Cmte

 12-2012
 b
 INF

Doc Type Title

CER

Director's Report Committee

February 2013

Status

Final DD: None Int. Aud. Internal RD: None

Meetings and other Stakeholder Events

Bircham Dyson Bell Law Commission Department of Health General Social Care Council Unison Kingsley Napley Irish Nursing Board Nursing and Midwifery Council GSCC Care Quality Commission **GB** Training RCSLT CHRE **CLEAR** conference **UK Independent Medical Services Picker Institute** Unite Annual Regulation Event – Glasgow **Business Continuity Exercise** Mazars Care Councils – Northern Ireland, Wales and Scotland CLEAR – US BDB conferences with counsel

Resources

Alison Abodarham formerly Head of Adjudication left the HCPC in December to move with her family to Switzerland. Zoe

DateVer.Dept/CmteDoc TypeTitle12-2012bINFCERDirector's Report Committee
February 2013

Status Final DD: None Maguire, formerly Head of Investigations has been appointed to the vacancy created by Alison's departure.

Zoe starts her maternity leave in early February 2013 and therefore arrangements have been put in place to cover her new substantive post of Head of Adjudication until she returns to HCPC in January 2014. Brian James, Head of Assurance and Development (and previously maternity cover Head of Adjudication), will cover for Zoe as well as the responsibilities of the Development part of his role. Eve Seall, Head of Case Management will cover for the Assurance component of Head of Assurance and Development post.

We are also in the process of planning the recruitment of Head of Investigations.

Rebecca Hall joined the department as a case manager in January 2013 and we are planning for the maternity cover arrangements for 3 other employees within the directorate.

Partners

FTP continue to deliver new and refresher training for FTP partners.

Other

Work is underway to prepare for the tender on the provision of legal services and the provision of transcription writer services. Aside from this, papers on the agenda for the Fitness to Practise committee cover the other activity undertaken or due

Int. Aud. Internal RD: None to be undertaken by the Department. The PSA report on the initial stages of the NMC fitness to practise process was published in December 2012, the Executive will undertake a review of this report and that of on the initial stages of the GPhC's fitness to practise process in due course.

Date Ver. 12-2012 b

Title Doc Type

CER

Dept/Cmte

INF

Director's Report Committee

February 2013

Status DD: None

Final

Int. Aud.

Internal RD: None

Management Information Pack

Marc Seale, Chief Executive & Registrar Fitness to Practise Figures for April to December 2012 to Executive Management Team



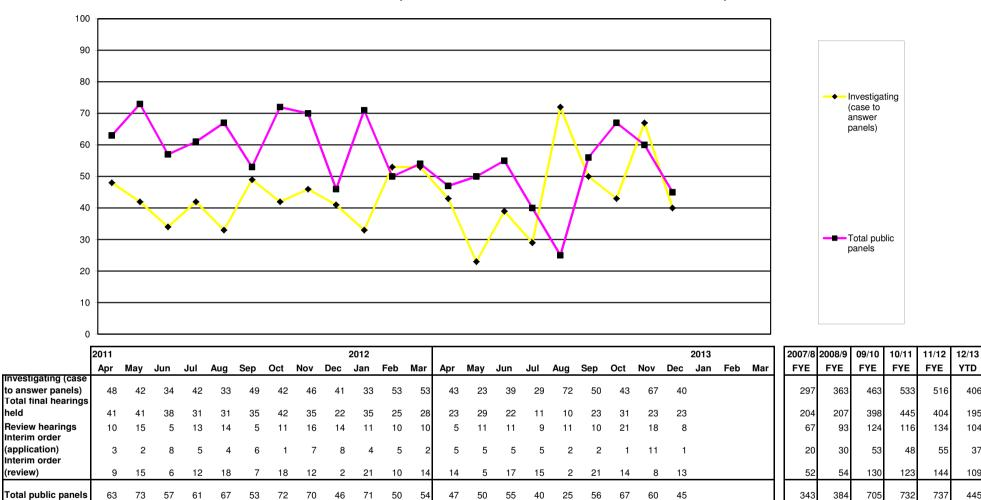


Management Reporting Information to Executive Management Team Fitness to Practise Figures for April to December 2012

| Fitness to Practise | Total Cases Considered | 2 |
|----------------------|--|----|
| | Enquiries and allegations: source | 2 |
| | Enquiries and Allegations: Profession & source of complaint | 2 |
| | Total Investigating Panel decisions and referrals | 30 |
| | Investigating Panel Decisions by profession and source of allegation | 3 |
| | Interim Orders by profession | 3 |
| | Panel hearings decisions | 3: |
| | Final hearings (CCC and HC) representation | 34 |
| | Final hearings: decisions by profession | 35 |
| | Review hearings: decisions by profession | 30 |
| | Length of time: Allegations | 37 |
| | Length of time: Cases Investigating Committee 2003-4 to 2012 -13 | 38 |
| | Allegations made: conclusion of final hearing 2003-4 to 2012 -13 | 39 |
| | Allegations made: conclusion of final hearing percentages | 4(|
| | Allegations made: Investigating Panel 2003-4 to 2012 -13 | 4 |
| | Allegations made: Investigating Panel percentages | 42 |
| | Investigating Panel: Case Conclusion (concluded final hearing cases) | 43 |
| | Investigating Panel: Case Conclusion percentages | 44 |
| Registration Appeals | Registration Appeals | 45 |
| Protection of Title | Protection of Title | 46 |
| Health and Character | Health and Character Declarations | 47 |

Total cases considered April 2011 - March 2013

Fitness to Practise Department



This table displays how many cases were considered by each type of panel

 1,168

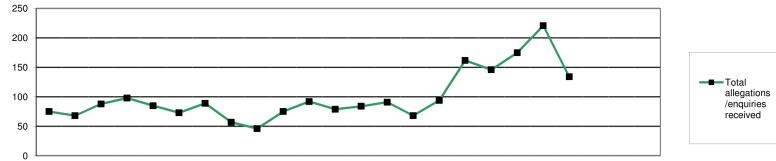
1,265

1,253

held

Total panels

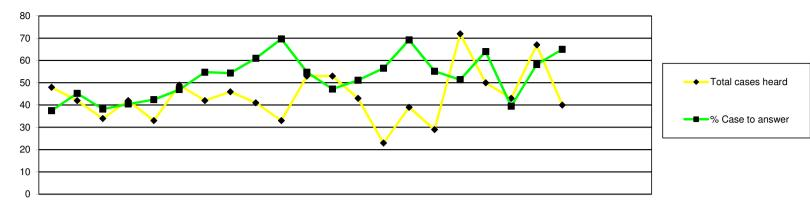
Enquiries and Allegations: source April 2011 - March 2013



| | - | 2011 | | | | | | | | 2 | 2012 | | | | | | | | | | | 2 | 2013 | | | 2005/6 | 2006/7 | 2007/8 | 2008/9 | 09/10 | 10/11 | 11/12 | 12/13 |
|-----------------|-------------------------------------|---------|--------|--------|-----|-----|-----|-----|--------|-----|------|---------|--------|-----|-----|--------|-----|-----|-----|-----|-----|-----|------|-----|-----|----------|-----------|-----------|-----------|----------|----------|----------|-------|
| | | | May | Jun | Jul | Aug | Sep | Oct | Nov | Dec | | Feb | Mar | Apr | May | Jun | Jul | Aug | Sep | Oct | Nov | | | Feb | Mar | FYE | FYE | FYE | FYE | FYE | FYE | FYE | YTD |
| | Fotal enquiries | 45 | 26 | 29 | 48 | 46 | 45 | 49 | 33 | 27 | 45 | 58 | 49 | 64 | 69 | 45 | | 145 | 134 | | 200 | 120 | | | | | | 109 | 142 | 243 | 275 | 500 | 1015 |
| | Article 22(6)/Anon | 18 | 8 | 16 | 27 | 19 | 23 | 23 | 20 | 10 | 21 | 20 | 21 | 7 | 0 | 2 | 8 | 1 | 4 | 5 | 7 | 5 | | | | | | 14 | 15 | 15 | 58 | 226 | 39 |
| | Employer | 8 | 5 | 3 | 7 | 9 | 1 | 1 | 2 | 2 | 3 | 15 | 9 | 7 | 18 | 6 | 28 | 41 | 30 | 29 | 46 | 28 | | | | | | 44 | 50 | 78 | 48 | 65 | 233 |
| liry | Other | 1 | 2 | 1 | 0 | 1 | 3 | 4 | 0 | 1 | 3 | 1 | 1 | 0 | 18 | 4 | 1 | 10 | 3 | 6 | 13 | 5 | | | | | | 2 | 10 | 14 | 4 | 18 | 60 |
| ngu | Other Registrant | 0 | 3 | 2 | 4 | 2 | 9 | 7 | 0 | 0 | 6 | 3 | 6 | 5 | 6 | 5 | 2 | 5 | 18 | 5 | 10 | 13 | | | | Not rec | orded | 13 | 19 | 18 | 44 | 42 | 69 |
| e | Police | 0 | 1 | 0 | 0 | 0 | 0 | 1 | 1 | 0 | 1 | 1 | 0 | 1 | 1 | 0 | 1 | 2 | 5 | 2 | 0 | 0 | | | | | | 3 | 4 | 4 | 1 | 5 | 12 |
| ŝ | Professional body | 0 | 1 | 0 | 0 | 0 | 0 | 0 | 0 | 0 | 0 | 0 | 2 | 2 | 0 | 0 | 0 | 0 | 1 | 2 | 4 | 2 | | | | | | 1 | 2 | . 0 | 0 | 3 | 11 |
| 7 | Public | 18 | 6 | 7 | 10 | 15 | 9 | 13 | 10 | 14 | 11 | 18 | 10 | 24 | 15 | 19 | 27 | 65 | 54 | 75 | 90 | 46 | | | | | | 32 | 42 | 114 | 120 | 141 | 415 |
| | Self-referral | NA | NA | NA | NA | NA | NA | NA | NA | NA | NA | NA | NA | 18 | 11 | .0 | 9 | 21 | 19 | 38 | 30 | 21 | | | | | | NA | NA | | NA | NA | 176 |
| | Fotal allegations | 30 | 42 | 59 | 50 | 39 | 28 | 40 | 24 | 19 | 30 | 34 | 30 | 20 | 22 | 23 | 18 | 17 | 12 | 13 | 21 | 14 | | | | 316 | 322 | 315 | 341 | 529 | 484 | 425 | 160 |
| | Article 22(6)/Anon | 4 | 10 | 6 | 1 | 5 | 10 | 40 | 4 | 2 | 4 | 1 | 200 | | 0 | 1 | 0 | 0 | 0 | 0 | 0 | 0 | | | | 57 | 23 | 49 | 48 | | 108 | 57 | 100 |
| | | 9 | 16 | 20 | 4 | 17 | 10 | 4 | 4 | 10 | 4 | 25 | 19 | 15 | 14 | ۱ ٥ | 7 | 10 | 10 | 11 | 10 | - | | | | 113 | 23 164 | 127 | 40 149 | | 169 | 224 | 107 |
| Ξ | Employer | 9 | 10 | 30 | 27 | 17 | 13 | 25 | | 12 | 14 | | 19 | 15 | 14 | 0 | 7 | 10 | 10 | | 13 | 13 | | | | | | | | | | | 107 |
| lleg | Other | | 2 | 3 | 0 | 3 | 0 | 1 | 0 | 1 | 1 | 2 | I | 0 | 1 | 0 | 2 | 0 | 0 | 0 | 0 | 0 | | | | 30 | 16 | 22 | 30 | | 14 | 15 | 3 |
| ofa | Other Registrant Police | 1 | 0 | 2 | 1 | 3 | 1 | 0 | 2 | 0 | 0 | 1 | 0 | 1 | 0 | 2 | 0 | 0 | 2 | 0 | 0 | 0 | | | | 13 27 | 7 31 | 3 32 | 14 32 | 21 36 | 30 24 | 11 22 | 5 |
| e | Professional body | | 2 | 0 | 4 | 0 | 0 | 1 | ۰ ٥ | 1 | - | 0 | ۰ ۵ | 0 | 0 | 0 | 0 | 0 | 0 | 0 | 2 | 0 | | | | 27 | 1 | 52 | 52 | 30 | 24 | 22 | , |
| 2 | - | 2 | 2 | 0 | 2 | 0 | 0 | 1 | 0 | 1 | 1 | 0 | 0 | 0 | 0 | 0 | 0 | 0 | 0 | 0 | 2 | 0 | | | | 0 | | 0 | 1 | 1 | 3 | 9 | 2 |
| | Public | 12 | 10 | / | 12 | 6 | 3 | 9 | 6 | 3 | 8 | 5 | 6 | 3 | 3 | 11 | | 0 | 0 | 0 | 2 | 0 | | | | 61 | 77 | 76 | 67 | 152 | 136 | 87 | 26 |
| _ | Self-referral Barring allegation | NA 0 | NA | NA | NA | NA | NA | NA | NA | NA | NA | NA 0 | NA | 1 | 1 | 1 | 1 | 1 | 0 | 2 | 2 | 0 | | | | | | N/A | | | 4 | 0 | 9 |
| | Convict/caution | 4 | 5 | 9 | 12 | 9 | 9 | 3 | 3 | 2 | 13 | 10 | 3 | 1 | 0 | 0 | 0 | 0 | 0 | 0 | 1 | 1 | | | | 41 | 41 | N/A 49 | 51 | 68 | 4 60 | 82 | 3 |
| /pe | | | 5 | 0 | | 0 | 0 | | | - | .0 | | 0 | | 0 | 0 | 0 | 0 | 0 | 0 | | | | | | | | | | 50 | 00 | | 0 |
| n t) | Health ncorrect or | 0 | 5 1 | 6 1 | 2 | 0 | 0 | 2 | 0 | 0 | 0 | 4 | 0 | 0 | 0 | 0 | 0 | 0 | 0 | 0 | 0 | 0 | | | | 33 | 3 | 4 | 6 | 5 10 | 6 1 | 20 6 | 0 |
| atic | competence | 4 | 5 | 4 | 7 | 1 | 0 | 6 | 0 | 21 | 37 | 45 | 4 | 2 | 2 | 6 | 3 | 0 | 0 | 0 | 1 | 1 | | | | 33 | 44 | 29 | 50 | - | 27 | 134 | 15 |
| Allegation type | Visconduct | 62 | 51 | 67 | 71 | 29 | 19 | 28 | 20 | 21 | 22 | 29 | 23 | 3 | 11 | 16 | 8 | 4 | 3 | 4 | 7 | 0 | | | | 205 | 228 | 177 | 223 | 354 | 381 | 442 | 56 |
| ◄ | Not classified | 4 | 1 | 1 | 4 | 0 | 0 | 0 | 0 | 1 | 2 | 3 | 0 | 14 | 9 | 1 | 7 | 13 | 9 | 9 | 0 | Ő | | | | 200 | LLU | 24 | 3 | | 4 | 16 | 62 |
| | Other regulator | 0 | 0 | 0 | 1 | 0 | 0 | 0 | 0 | 0 | 0 | 0 | 0 | 0 | 0 | 0 | 0 | 0 | 0 | 0 | 0 | 0 | | | | 1 | 0 | 2 | 1 | 0 | 1 | 1 | 0 |
| | Total allegations | | | | | | | | | | | | | | | | | | | | | | | | | | | | | | | | |
| | enquiries received | 75 | 68 | 88 | 98 | 85 | 73 | 89 | 57 | 46 | 75 | 92 | 79 | 84 | 91 | 68 | 94 | 162 | 146 | 175 | 221 | 134 | | | | 314 | 318 | 424 | 483 | 772 | 759 | 925 | 1,175 |
| IL | CCCIVEU | 10 | 00 | 00 | 30 | 00 | 13 | 03 | 57 | 40 | 75 | 92 | 19 | 04 | 31 | 00 | 94 | 102 | 140 | 175 | 221 | 134 | | | | 514 | 310 | 424 | 403 | 112 | 109 | 920 | 1,175 |

Enquiries and Allegations: Profession & source of complaint April 2012 to November 2012 Fitness to Practise Department

| | Article 22(6)/Anon | Employer | Other | Other registrant | Police | Professional bodies | Public | Self referral | Total 2 | 2007/8 | Total 2008/9 | Total 2009/10 | Total 2010/11 | Total 2011/12 | |
|----------------------------|-----------------------|----------|-------|------------------|--------|---------------------|--------|---------------|---------|--------|--------------|------------------|------------------|------------------|--|
| Arts therapists | 0 | 3 | 2 | 0 | 0 | 0 | 1 | 1 | 1 | 6 | 10 | 5 | 9 | 4 | |
| Biomedical scientists | 3 | 8 | 0 | 13 | 0 | 0 | 0 | 6 | 2 | 6 | 43 | 39 | 36 | 66 | |
| Chiropodists & podiatrists | 3 | 6 | 2 | 3 | 2 | 0 | 20 | 3 | 4 | C | 62 | 76 | 74 | 55 | |
| Clinical scientists | 0 | 1 | 0 | 3 | 0 | 0 | 2 | 1 | 6 | | 8 | 4 | 10 | 9 | |
| Dietitians | 1 | 4 | 0 | 0 | 0 | 1 | 2 | 3 | 1 | 4 | 1 | 12 | 9 | 12 | |
| Hearing aid dispensers | 2 | 8 | 0 | 1 | 0 | 2 | 8 | 1 | | | | | 44 | 23 | |
| Occupational therapists | 4 | 24 | 0 | 5 | 0 | 1 | 15 | 13 | 4 | 5 | 55 | 79 | 63 | 96 | |
| ODPs | 0 | 26 | 1 | 1 | 1 | 0 | 2 | 4 | 3 | 3 | 55 | 37 | 39 | 63 | |
| Orthoptists | 0 | 0 | 0 | 0 | 0 | 0 | 1 | 1 | 3 | | 0 | 2 | 0 | 2 | |
| Paramedics | 16 | 79 | 9 | 9 | 0 | 0 | 14 | 57 | 9 | 4 | 100 | 162 | 188 | 253 | |
| Physiotherapists | 0 | 21 | 6 | 2 | 4 | 2 | 48 | 15 | 8 | 5 | 95 | 127 | 104 | 118 | |
| Practitioner psychologists | 2 | 16 | 20 | 16 | 0 | 1 | 78 | 8 | N | A | N/A | 149 | 117 | 139 | |
| Prosthetists & orthotists | 1 | 0 | 0 | 0 | 0 | 0 | 0 | 0 | 3 | | 6 | 7 | 1 | 2 | |
| Radiographers | 1 | 19 | 0 | 2 | 4 | 0 | 4 | 7 | 3 | 2 | 34 | 47 | 40 | 58 | |
| Social workers | 7 | 115 | 22 | 18 | 8 | 6 | 234 | 62 | | | | | | | |
| SLTs | 0 | 10 | 1 | 1 | 0 | 0 | 12 | 3 | 2 | 2 | 14 | 26 | 25 | 25 | |
| Total | 40 | 340 | 63 | 74 | 19 | 13 | 441 | 185 | 42 | 4 | 483 | 772 | 759 | 925 | |



| | | 2011 | | | | | | | | | 2012 | | | | | | | | | | | | 2013 | | | 2006/7 | 2007/8 | 2008/9 | 09/10 | 10/11 | 11/12 | 12/13 |
|--------|--|----------|-----|----------|----------|----------|----------|----------|----------|----------|----------|----------|----------|----------|----------|----------|----------|----------|----------|-----|----------|---------|------|-------|-----|--------------|----------|--------|-----------|--------|-----------|-------|
| | | - | May | Jun | Jul | Aug | Sep | Oct | Nov | | - | Feb I | Mar | Apr | May | Jun | Jul | Aug | Sep | Oct | Nov | | | Feb N | lar | FYE | FYE | FYE | FYE | FYE | FYE | YTD |
| | Total cases heard | 48 | 42 | 34 | 42 | 33 | 49 | 42 | 46 | 41 | 33 | 53 | 53 | 43 | 23 | 39 | 29 | 72 | 50 | 43 | 67 | 40 | | | | 178 | 299 | 363 | 499 | 533 | 516 | 406 |
| | Referred to CCC (Reg representations) | 12 | 13 | 10 | 13 | 11 | 16 | 16 | 15 | 17 | 17 | 23 | 13 | 12 | 7 | 16 | 13 | 20 | 19 | 11 | 26 | 13 | | | | | 97 | 126 | 194 | 178 | 176 | 137 |
| | Referred to CCC (Rep representations) | 3 | 2 | 1 | 2 | 0 | 2 | 2 | 2 | 0 | 0 | 1 | 4 | 1 | 0 | 3 | 0 | 5 | 2 | 1 | 3 | 3 | | | | | 25 | 14 | 20 | 22 | 19 | 18 |
| | Referred to CCC (No representations) | 3 | 2 | 2 | 1 | 2 | 4 | 5 | 6 | 8 | 6 | 3 | 7 | 9 | 6 | 8 | 3 | 11 | 9 | 5 | 10 | 9 | | | | | 57 | 60 | 67 | 79 | 49 | 70 |
| | Referred to HC (Reg representations) | 0 | - | 0 | 1 | - | 1 | 0 | 2 | 0 | 0 | 0 | 0 | 0 | 0 | 0 | 0 | 1 | 2 | 0 | 0 | 1 | | | | led | 3 | | 6 | 6 | 6 | 4 |
| | Referred to HC (Rep representations) | 0 | 1 | 0 | 0 | 0 | 0 | 0 | - | 0 | 0 | 0 | 1 | 0 | 0 | 0 | 0 | | - | 0 | 0 | 0 | | | | Not recorded | 2 | _ | 0 | о С | 2 | |
| | Referred to HC (No representations) | 0 | 0 | 0 | 0 | 0 | 0 | 0 | 0 | 0 | 0 | 0 | ، 0 | 0 | ů 0 | Ŭ 0 | Ŭ 0 | ũ | 0 | 0 | 0 | 0 | | | | Not r | 1 | 0 | 1 | 5 | 0 | 0 |
| | Referred to IC (Reg representations) | 0 | 0 | 0 | 0 | 0 | 0 | 0 | 0 | 0 | 0 | 0 | 0 | 0 | 0 | 0 | 0 | 0 | 0 | 0 | 0 | 0 | | | | | | 0 | 1 | 1 | 0 | 0 |
| | Referred to IC (Rep representations) | 0 | 0 | 0 | 0 | 0 | 0 | 0 | 0 | 0 | 0 | 0 | 0 | 0 | 0 | 0 | 0 | 0 | 0 | 0 | 0 | 0 | | | | | 0 | 0 | · 0 | ' 0 | 0 | 0 |
| Iswei | Referred to IC (No | 0 | 0 | 0 | 0 | 0 | 0 | 0 | 0 | 0 | 0 | 0 | 0 | 0 | 0 | 0 | 0 | 0 | 0 | 0 | 0 | 0 | | | | | 0 | 1 | 1 | 0 | 0 | 0 |
| to Ar | representations) Total case to answer | 10 | - | 0 | 17 | 14 | 0 | 0 | 0 | 0 | 0 | 0 29 | 0 | 0 | 10 | 0 | 16 | 0 | 20 | 17 | Ŭ | 0 26 | | | | | 0 186 | | 290 | 306 | 254 | 229 |
| Case | % Case to answer | 18 38 | | 13 38 | 17 40 | 14 42 | 23 47 | 23 55 | 25 54 | 25 61 | 23 70 | 29 55 | 25 47 | 22 51 | 13 57 | 27 69 | 16 55 | 37 51 | 32 64 | 40 | 39 58 | 65 | | | _ | 82 | 62 | | 290 58 | 57 | 204 49 | 56 |
| ver C | Not referred (Reg representations) | 24 | | 17 | 18 | 16 | 22 | 12 | 17 | 9 | 5 | 20 | 20 | 17 | 7 | 7 | 8 | 26 | 11 | 21 | 24 | 11 | | | | ded | 78 | | | 195 | 197 | 132 |
| answ | Not referred (Rep representations) | 1 | 1 | 2 | 0 | 1 | 1 | 5 | 2 | 4 | 1 | 1 | 2 | 2 | 1 | 1 | 3 | 4 | 4 | 3 | 0 | 2 | | | | Not recorded | 8 | 13 | 8 | 13 | 21 | 20 |
| ase to | Not referred (No representations) | 2 | 3 | 2 | 3 | 2 | 2 | 1 | 1 | 2 | 3 | 3 | 5 | 0 | 2 | 2 | 1 | 4 | 0 | 2 | 2 | 0 | | | | Not | 21 | 21 | 14 | 10 | 29 | 13 |
| No ca | Total cases not referred | 27 | 21 | 21 | 21 | 19 | 25 | 18 | 20 | 15 | 9 | 23 | 27 | 19 | 10 | 10 | 12 | 34 | 15 | 26 | 26 | 13 | | | | | 107 | 149 | 198 | 223 | 246 | 165 |
| | Further Information | 3 | 2 | 0 | 4 | 0 | 1 | 1 | 1 | 1 | 1 | 2 | 2 | 2 | 0 | 2 | 1 | 1 | 3 | 0 | 2 | 1 | | | | 14 | 6 | 8 | 10 | 21 | 18 | 12 |

Fitness to Practise Department

By profession

| by profession | No Case to | | | | | | | | |
|----------------------------|------------|----|---------|--------|----|-----------|-----------|-----------|---------|
| | Answer | | Case to | answer | | Total YTD | 2007/2008 | 2008/2009 | 2009/10 |
| | | FI | CCC | HC | IC | | FYE | FYE | FYE |
| Arts therapists | 2 | 0 | 0 | 0 | 0 | 2 | 11 | 6 | 4 |
| Biomedical scientists | 2 | 1 | 18 | 0 | 0 | 21 | 14 | 42 | 26 |
| Chiropodists & podiatrists | 13 | 0 | 10 | 0 | 0 | 23 | 31 | 31 | 53 |
| Clinical scientists | 0 | 0 | 2 | 0 | 0 | 2 | 6 | 7 | 3 |
| Dietitians | 3 | 0 | 7 | 0 | 0 | 10 | 9 | 5 | 7 |
| Hearing aid dispensers | 1 | 0 | 7 | 1 | 0 | 9 | | - | - |
| Occupational therapists | 22 | 0 | 14 | 0 | 0 | 36 | 29 | 40 | 60 |
| ODPs | 4 | 0 | 20 | 1 | 0 | 25 | 24 | 30 | 49 |
| Orthoptists | 0 | 0 | 1 | 0 | 0 | 1 | 2 | 1 | 0 |
| Paramedics | 32 | 6 | 63 | 0 | 0 | 101 | 62 | 72 | 115 |
| Physiotherapists | 27 | 3 | 29 | 0 | 0 | 59 | 56 | 75 | 93 |
| Practitioner psychologists | 37 | 2 | 15 | 2 | 0 | 56 | 0 | 0 | 38 |
| Prosthetists & orthotists | 0 | 0 | 1 | 0 | 0 | 1 | 4 | 2 | 4 |
| Radiographers | 10 | 0 | 16 | 0 | 0 | 26 | 41 | 32 | 34 |
| Social workers | 7 | 0 | 10 | 0 | 0 | 17 | | | |
| SLTs | 5 | 0 | 12 | 0 | 0 | 17 | 10 | 20 | 13 |
| Total YTD | 165 | 12 | 225 | 4 | 0 | 406 | 299 | 363 | 499 |

By source of allegation

| | No Case to Answer | | Case to | answer | | Total YTD |
|--------------------|----------------------|----|---------|--------|----|-----------|
| | | FI | CCC | HC | IC | |
| Article 22(6)/Anon | 14 | 4 | 45 | 1 | 0 | 64 |
| Employer | 49 | 4 | 131 | 2 | 0 | 186 |
| Other | 6 | 2 | 8 | 1 | 0 | 17 |
| Other Registrant | 11 | 0 | 6 | 0 | 0 | 17 |
| Police | 6 | 1 | 6 | 0 | 0 | 13 |
| Professional body | 0 | 0 | 1 | 0 | 0 | 1 |
| Public | 70 | 1 | 19 | 0 | 0 | 90 |
| Self referral | 9 | 0 | 9 | 0 | 0 | 18 |
| Total YTD | 165 | 12 | 225 | 4 | 0 | 406 |

| 2008/2009 FYE | 2009/10 FYE | 2010/11 FYE | 2011/12 FYE | 2012/13 YTD |
|------------------|----------------|----------------|----------------|----------------|
| 46 | 70 | 94 | 139 | 64 |
| 176 | 211 | 208 | 204 | 186 |
| 19 | 15 | 13 | 14 | 17 |
| 12 | 32 | 37 | 22 | 17 |
| 30 | 29 | 28 | 21 | 13 |
| 2 | 2 | 2 | 5 | 1 |
| 78 | 140 | 151 | 111 | 90 |
| | | | | 18 |
| 363 | 499 | 533 | 516 | 406 |

2010/11

FYE

2011/12

FYE

2012/13

YTD

Interim Orders Panels by profession April 2012 to December 2012 Fitness to Practise Department

| | | | | | | Hearing |
|----------------------------|----------------------------|-------------------------|-----------------------------|----------|---------|------------------------|
| | Applications Considered | Applications Granted | Applications Not Granted | Reviewed | Revoked | 200 [°] FY |
| Arts therapists | 0 | 0 | 0 | 0 | 0 | 4 |
| Biomedical scientists | 0 | 0 | 0 | 13 | 0 | 8 |
| Chiropodists & podiatrists | 2 | 2 | 0 | 6 | 2 | 6 |
| Clinical scientists | 0 | 0 | 0 | 0 | 0 | 4 |
| Dietitians | 0 | 0 | 0 | 0 | 0 | 0 |
| Hearing aid dispensers | 2 | 1 | 1 | 0 | 0 | |
| Occupational therapists | 2 | 2 | 0 | 5 | 0 | 3 |
| ODPs | 8 | 7 | 1 | 32 | 2 | 18 |
| Orthoptists | 0 | 0 | 0 | 0 | 0 | 0 |
| Paramedics | 8 | 8 | 0 | 24 | 1 | 16 |
| Physiotherapists | 3 | 3 | 0 | 20 | 1 | 8 |
| Practitioner psychologists | 2 | 2 | 0 | 6 | 0 | |
| Prosthetists & orthotists | 0 | 0 | 0 | 0 | 0 | 0 |
| Radiographers | 1 | 1 | 0 | 3 | 0 | 7 |
| Social workers | 2 | 2 | 0 | 0 | 0 | |
| SLTs | 2 | 2 | 0 | 3 | 0 | 0 |
| Total | 32 | 30 | 2 | 112 | 6 | 74 |

| Hearings held |
|---------------|---------------|---------------|---------------|---------------|---------------|
| 2007/8 | 2008/9 | 2009/10 | 2010/11 | 2011/12 | Total 2012/13 |
| FYE | FYE | FYE | FYE | FYE | YTD |
| 4 | 4 | 2 | 0 | 0 | 0 |
| 8 | 16 | 8 | 7 | 23 | 13 |
| 6 | 5 | 13 | 10 | 10 | 8 |
| 4 | 0 | 0 | 5 | 9 | 0 |
| 0 | 0 | 0 | 0 | 0 | 0 |
| | | | 2 | 2 | 2 |
| 3 | 6 | 9 | 10 | 11 | 7 |
| 18 | 18 | 20 | 29 | 35 | 40 |
| 0 | 0 | 0 | 0 | 0 | 0 |
| 16 | 14 | 46 | 50 | 64 | 32 |
| 8 | 13 | 20 | 25 | 27 | 23 |
| | | 3 | 11 | 7 | 8 |
| 0 | 0 | 0 | 0 | 0 | 0 |
| 7 | 6 | 12 | 18 | 8 | 4 |
| | | | | | 2 |
| 0 | 3 | 8 | 4 | 1 | 5 |
| 74 | 85 | 141 | 171 | 197 | 144 |

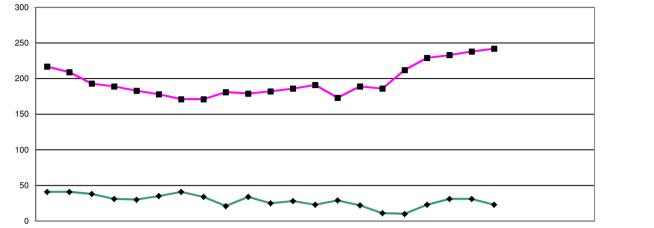
Panel Hearings Decisions April 2011 to March 2013

Fitness to Practise Department

----- Hearings

listed

Cases to be heard



| | | 2011 | | | | | | | | | 2012 | | | | | | | | | | | | 2013 | | | 2005/6 | 2006/7 | 2007/8 | 2008/9 | 09/10 | 10/11 | 11/12 | 12/13 |
|-------------------------|---|------|-----|-----|-----|-----|-----|-----|-----|-----|------|-----|-----|-----|---------|---------|-----|---------|-----|---------|---------|---------|------|-----|-----|--------|--------|--------|--------|-------|-------|-------|-----------|
| | | Apr | May | Jun | Jul | Aug | Sep | Oct | Nov | Dec | Jan | Feb | Mar | Apr | May | Jun | Jul | Aug | Sep | Oct | Nov | Dec | Jan | Feb | Mar | FYE | FYE | FYE | FYE | FYE | FYE | FYE | YTD |
| ence and Health ttee | Hearings listed Adjourned / cancelled / postponed | 41 | 41 | 38 | 31 | 30 | 35 | 41 | 34 | 21 | 34 | 25 | 28 | 23 | 29 3 | 22 2 | 11 | 10 0 | 23 | 31 6 | 31 5 | 23 0 | | | | 73 | 119 | 176 | 231 | 351 | 424 | 399 | 203 20 |
| Ť | Caution | 7 | 8 | 6 | 7 | 3 | 8 | 6 | 5 | 4 | 9 | 2 | 4 | 4 | 7 | 6 | 3 | 0 | 6 | 3 | 2 | 1 | | | | 8 | 32 | 28 | 24 | 46 | 71 | 69 | 32 |
| and | Conditions of practice | 3 | 4 | 1 | 2 | 1 | 5 | 1 | 3 | 0 | 3 | 5 | 1 | 0 | 2 | 1 | 0 | 0 | 0 | 2 | 0 | 0 | | | | 5 | 5 | 7 | 10 | 14 | 21 | 29 | 5 |
| nce tee | No further action | 0 | 1 | 0 | 0 | 0 | 1 | 0 | 0 | 0 | 0 | 0 | 0 | 0 | 0 | 0 | 0 | 0 | 0 | 0 | 1 | 0 | | | | 4 | 6 | 4 | 7 | 7 | 3 | 2 | 1 |
| mit | Not well founded | 5 | 7 | 10 | 3 | 3 | 7 | 13 | 4 | 2 | 5 | 3 | 4 | 6 | 6 | 5 | 3 | 4 | 1 | 7 | 4 | 6 | | | | | 0 | 19 | 36 | 70 | 83 | 66 | 42 |
| Compete Commit | Not well founded Part heard | 13 | 9 | 6 | 11 | 11 | 4 | 8 | 11 | 8 | 9 | 1 | 5 | 2 | 1 | 1 | 1 | 0 | 0 | 0 | 3 | 2 | | | | 22 | 22 | 32 | 35 | 90 | 107 | 96 | 10 |
| 3 0 0 0 | Referred to other committee | 0 | 0 | 1 | 0 | 0 | 0 | 0 | 1 | 1 | 0 | 0 | 0 | 0 | 0 | 0 | 0 | 0 | 0 | 1 | 1 | 0 | | | | 1 | 0 | 1 | 0 | 2 | 5 | 3 | 2 |
| ct 8 | Removed - consent | 2 | 0 | 3 | 0 | 0 | 0 | 0 | 1 | 0 | 1 | 0 | 0 | 2 | 0 | 0 | 0 | 1 | 0 | 2 | 1 | 3 | | | | | | | | | 15 | 7 | 9 |
| Conduct | Struck off | 8 | 5 | 4 | 5 | 5 | 1 | 9 | 1 | 2 | 4 | 4 | 8 | 2 | 5 | 4 | 2 | 1 | 6 | 5 | 4 | 5 | | | | 11 | 26 | 37 | 64 | 65 | 62 | 56 | 34 |
| õ | Suspended | 1 | 5 | 3 | 3 | 7 | 5 | 3 | 8 | 4 | 3 | 9 | 4 | 4 | 5 | 3 | 2 | 4 | 8 | 5 | 10 | 6 | | | | 19 | 19 | 30 | 23 | 38 | 44 | 55 | 47 |
| _ | Cases to be heard | 217 | 209 | 193 | 189 | 183 | 178 | 171 | 171 | 181 | 179 | 182 | 186 | 191 | 173 | 189 | 186 | 212 | 229 | 233 | 238 | 242 | | | | 59 | 59 | 172 | 117 | 233 | 214 | 186 | 242 |
| | Amendeo | 0 | 0 | 0 | 0 | 0 | 0 | 0 | 0 | 0 | 0 | 0 | 0 | 0 | 0 | 0 | 0 | 0 | 0 | 0 | 0 | 0 | | | | | | | | 1 | 0 | 0 | 0 |
| 5 | No further action | 0 | 0 | 0 | 0 | 0 | 0 | 0 | 0 | 0 | 1 | 0 | 0 | 0 | 0 | 0 | 0 | 0 | 0 | 0 | 0 | 0 | | | | | | | | 1 | 1 | 1 | 0 |
| atin | Not well found | 0 | 0 | 0 | 0 | 0 | 0 | 0 | 0 | 0 | 0 | 0 | 0 | 0 | 0 | 0 | 0 | 0 | 0 | 0 | 0 | 0 | | | | | | | | 0 | 1 | 0 | 0 |
| Investigating | Part heard | 0 | 0 | 1 | 0 | 1 | 0 | 0 | 1 | 0 | 0 | 0 | 0 | 0 | 0 | 0 | 0 | 0 | 0 | 1 | 0 | 0 | | | | | | | | 0 | 0 | 3 | 1 |
| Inve | Removed | 0 | 0 | 0 | 0 | 0 | 0 | 1 | 0 | 1 | 0 | 0 | 0 | 0 | 0 | 0 | 0 | 0 | 1 | 0 | 0 | 0 | | | | | | | | 3 | 1 | 2 | 1 |
| | Investigating Committee cases to be heard | | 2 | 3 | 3 | 3 | 3 | 2 | 2 | 1 | 2 | 3 | 3 | 3 | 3 | 3 | 3 | 3 | 3 | 3 | 3 | 3 | | | | | | | | 1 | 2 | 3 | 3 |

Final hearings (CCC and HC) representation April 2012 to December 2012 Fitness to Practise Department

Representation

| | | | | | | F | inal Hearings | -CCC | | | | | |] | |
|------------------|---------|-------------|------------|----------|----------|----------|---------------|----------|------------|-----------|-----------|---------|---------|---------|---------|
| | | | | | | | | | | | | | | | |
| | | | | | | Register | | | | | Vol | | | | |
| | | Conditions | No Further | Not Well | Not | entry | | | | | Removal | 2009/10 | 2010/11 | 2011/12 | 2012/13 |
| | Caution | of Practice | Action | Founded | restored | amended | Removed | Restored | Struck off | Suspended | (Consent) | FYE | FYE | FYE | YTD |
| Represented self | 8 | 0 | 0 | 4 | 0 | 0 | 0 | 0 | 3 | 7 | 1 | 4 | 4 58 | 50 | 23 |
| Representative | 15 | 5 | 0 | 32 | 0 | 0 | 0 | 0 | 6 | 16 | 0 | 11 | 5 201 | 189 | 74 |
| None | 9 | 0 | 0 | 6 | 0 | 0 | 1 | 0 | 25 | 24 | 8 | 98 | 3 117 | 101 | 73 |
| Total | 32 | 5 | 0 | 42 | 0 | 0 | 1 | 0 | 34 | 47 | 9 | 25 | 7 376 | 340 | 170 |

| Profession | Represent ed self | Representa tive | None | % of represent ation |
|----------------------------|----------------------|--------------------|------|----------------------------|
| Arts therapists | 0 | 0 | 0 | 0 |
| Biomedical scientists | 2 | 3 | 7 | 42 |
| Chiropodists & podiatrists | 1 | 6 | 2 | 78 |
| Clinical scientists | 0 | 2 | 0 | 100 |
| Dietitians | 1 | 0 | 0 | 100 |
| Hearing aid dispensers | 1 | 1 | 2 | 50 |
| Occupational therapists | 0 | 9 | 10 | 47 |
| ODPs | 3 | 2 | 8 | 38 |
| Orthoptists | 0 | 0 | 0 | 0 |
| Paramedics | 7 | 19 | 25 | 51 |
| Physiotherapists | 3 | 17 | 7 | 74 |
| Practitioner psychologists | 0 | 10 | 2 | 83 |
| Prosthetists & orthotists | 0 | 0 | 1 | 0 |
| Radiographers | 4 | 6 | 5 | 67 |
| Social workers | 0 | 0 | 0 | 0 |
| SLTs | 1 | 1 | 4 | 33 |

Final hearings: decisions by profession April 2012 to December 2012 Fitness to Practise Department

| | | | | | Final Hearings | | | | | |
|----------------------------|---------|---------------------------|----------------------|---------------------|----------------|------------------------------|---------------------------------------|------------|-----------|-----------------------------|
| | Caution | Conditions of Practice | No Further Action | Not Well Founded | NR | Register entry amended | Removed (fraudulent/in correct) | Struck off | Suspended | Vol Removal (Consent) |
| Arts therapists | 0 | 0 | 0 | 0 | 0 | 0 | 0 | 0 | 0 | 0 |
| Biomedical scientists | 3 | 2 | 0 | 3 | 0 | 0 | 1 | 2 | 1 | 0 |
| Chiropodists & podiatrists | 0 | 0 | 0 | 5 | 0 | 0 | 0 | 2 | 1 | 0 |
| Clinical scientists | 0 | 0 | 0 | 1 | 0 | 0 | 0 | 1 | 0 | 0 |
| Dietitians | 0 | 0 | 0 | 0 | 0 | 0 | 0 | 0 | 1 | 0 |
| Hearing aid dispensers | 0 | 0 | 0 | 2 | 0 | 0 | 0 | 1 | 0 | 1 |
| Occupational therapists | 2 | 0 | 0 | 2 | 0 | 0 | 0 | 2 | 11 | 1 |
| ODPs | 2 | 0 | 0 | 2 | 0 | 0 | 0 | 3 | 6 | 0 |
| Orthoptists | 0 | 0 | 0 | 0 | 0 | 0 | 0 | 0 | 0 | 0 |
| Paramedics | 10 | 0 | 0 | 9 | 0 | 0 | 0 | 15 | 15 | 2 |
| Physiotherapists | 8 | 3 | 0 | 6 | 0 | 0 | 0 | 5 | 3 | 2 |
| Practitioner psychologists | 2 | 0 | 0 | 7 | 0 | 0 | 0 | 0 | 3 | 0 |
| Prosthetists & orthotists | 1 | 0 | 0 | 0 | 0 | 0 | 0 | 0 | 0 | 0 |
| Radiographers | 4 | 0 | 0 | 5 | 0 | 0 | 0 | 2 | 3 | 1 |
| Social workers | 0 | 0 | 0 | 0 | 0 | 0 | 0 | 0 | 0 | 0 |
| SLTs | 0 | 0 | 0 | 0 | 0 | 0 | 0 | 1 | 3 | 1 |
| Total 2012/13 YTD | 32 | 5 | 0 | 42 | 0 | 0 | 1 | 34 | 47 | 8 |
| Total 2011/12 FYE | 69 | 29 | 1 | 68 | 0 | 0 | 2 | 56 | 55 | 7 |
| Total 2009/10 FYE | 46 | 15 | 3 | 76 | 0 | 1 | 3 | 64 | 40 | 8 |
| Total 2008/2009 FYE | 24 | 12 | 4 | 39 | 0 | | | 67 | 25 | |
| Total 2007/2008 FYE | 30 | 5 | 23 | 24 | 0 | | | 37 | 35 | |
| Total 2006/2007 FYE | 25 | 5 | 6 | 15 | 1 | | | 24 | 19 | |
| Total 2005/2006 FYE | 9 | 6 | 3 | 1 | 6 | | | 9 | 20 | |

Review hearings: decisions by profession April 2012 to December 2012

Fitness to Practise Department

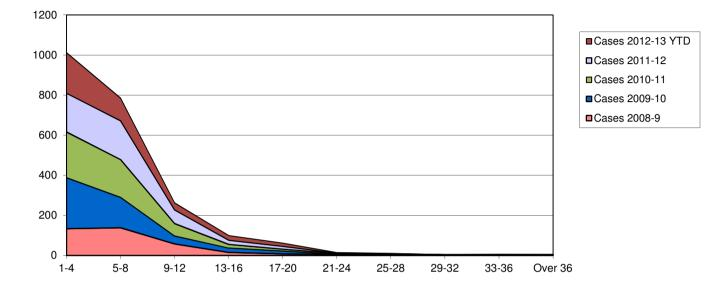
| | | | | | F | Review Hearin | ngs | | | | |
|----------------------------|--------------------------|---------------|---------|---------------------------|------------------|-----------------|----------|------------|----|-----------------------------|-------|
| | Adjourned/Par t Heard | Article 30(7) | Caution | Conditions of practice | Order revoked | Not restored | Restored | Struck off | | voi Removal (Consent) | Total |
| Arts therapists | 0 | 0 | 0 | 0 | 0 | 0 | 0 | 0 | 1 | 0 | 1 |
| Biomedical scientists | 0 | 0 | 0 | 5 | 2 | 0 | 0 | 0 | 4 | 0 | 11 |
| Chiropodists & podiatrists | 0 | 0 | 0 | 1 | 0 | 0 | 0 | 0 | 1 | 0 | 2 |
| Clinical scientists | 0 | 0 | 0 | 1 | 0 | 0 | 0 | 0 | 1 | 1 | 3 |
| Dietitians | 0 | 0 | 0 | 0 | 0 | 0 | 0 | 0 | 1 | 1 | 2 |
| Hearing aid dispensers | 0 | 0 | 0 | 0 | 1 | 0 | 0 | 1 | 1 | 0 | 3 |
| Occupational therapists | 0 | 0 | 0 | 1 | 2 | 0 | 0 | 2 | 6 | 0 | 11 |
| ODPs | 0 | 0 | 0 | 0 | 0 | 0 | 0 | 4 | 4 | 0 | 8 |
| Orthoptists | 0 | 0 | 0 | 0 | 0 | 0 | 0 | 0 | 0 | 0 | 0 |
| Paramedics | 0 | 0 | 1 | 0 | 3 | 0 | 0 | 1 | 8 | 0 | 13 |
| Physiotherapists | 1 | 1 | 1 | 2 | 6 | 0 | 0 | 4 | 7 | 0 | 22 |
| Practitioner psychologists | 1 | 0 | 0 | 0 | 3 | 0 | 0 | 1 | 0 | 0 | 5 |
| Prosthetists & orthotists | 0 | 0 | 0 | 0 | 1 | 0 | 0 | 0 | 0 | 0 | 1 |
| Radiographers | 0 | 0 | 0 | 3 | 1 | 0 | 0 | 3 | 5 | 0 | 12 |
| Social workers | 0 | 0 | 0 | 0 | 0 | 0 | 0 | 0 | 0 | 0 | 0 |
| SLTs | 0 | 0 | 0 | 0 | 1 | 0 | 0 | 1 | 6 | 0 | 8 |
| Total 2012/13 YTD | 2 | 1 | 2 | 13 | 20 | 0 | 0 | 17 | 45 | 2 | 102 |
| Total 2011/12 FYE | 9 | 1 | 0 | 23 | 17 | 0 | 3 | 26 | 49 | 9 | 137 |
| Total 2009/10 FYE | 0 | 1 | 2 | 11 | 13 | 0 | 2 | 31 | 36 | 2 | 98 |
| Total 2008/2009 FYE | 3 | 0 | 2 | 6 | 9 | 0 | 0 | 16 | 51 | 0 | 87 |
| Total 2007/2008 FYE | 4 | 0 | | 3 | 2 | 0 | 0 | 8 | 25 | 0 | 42 |
| Total 2006/2007 FYE | | | | | | Not available | Э | | | | |
| Total 2005/2006 FYE | | | | | | Not available | Э | | | | |

Length of Time Allegations April 2011 - March 2013

Fitness to Practise Department

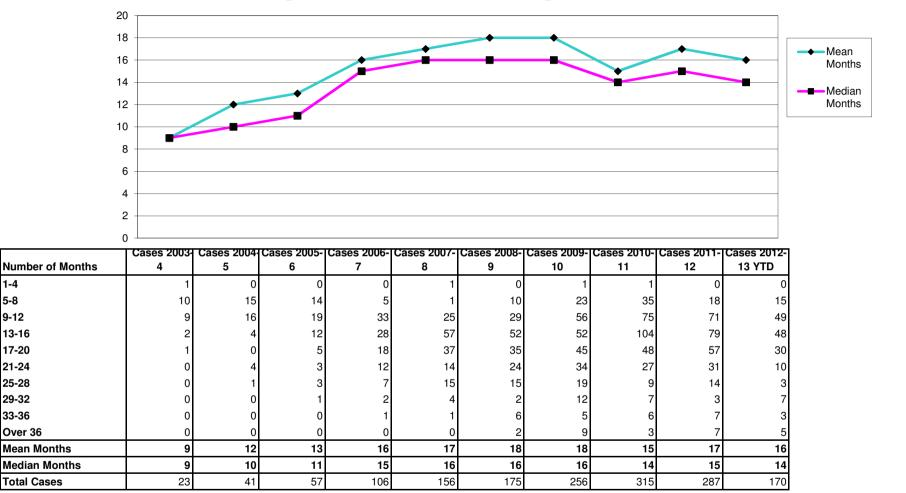
Month of Panel

| | | 2011 | | | | | | | | | 2012 | | | | | | | | | | | | 2013 | | |
|------------------------|---------|------|-----|-----|-----|-----|-----|-----|-----|-----|------|-----|-----|-----|-----|-----|-----|-----|-----|-----|-----|-----|------|-----|-----|
| | Months | Apr | Мау | Jun | Jul | Aug | Sep | Oct | Nov | Dec | Jan | Feb | Mar | Apr | May | Jun | Jul | Aug | Sep | Oct | Nov | Dec | Jan | Feb | Mar |
| | 0-4 | 142 | 164 | 195 | 210 | 217 | 212 | 193 | 186 | 149 | 150 | 139 | 135 | 139 | 143 | 113 | 137 | 120 | 202 | 222 | 149 | 139 | | | |
| | 5-8 | 76 | 63 | 59 | 58 | 62 | 61 | 83 | 99 | 99 | 99 | 77 | 64 | 53 | 58 | 62 | 66 | 50 | 43 | 30 | 25 | 29 | | | |
| | 9-12 | 23 | 16 | 27 | 23 | 25 | 23 | 22 | 20 | 26 | 34 | 46 | 46 | 37 | 38 | 27 | 29 | 20 | 20 | 16 | 14 | 14 | | | |
| <u>Б</u> | 13-16 | 7 | 9 | 6 | 10 | 8 | 6 | 11 | 13 | 12 | 15 | 11 | 12 | 13 | 12 | 21 | 21 | 21 | 14 | 12 | 10 | 9 | | | |
| ng | 17-20 | 5 | 6 | 6 | 5 | 3 | 5 | 3 | 3 | 5 | 3 | 6 | 8 | 8 | 4 | 2 | 7 | 7 | 10 | 12 | 12 | 13 | | | |
| awaiting | 21-24 | 7 | 5 | 4 | 1 | 0 | 0 | 1 | 1 | 0 | 1 | 1 | 1 | 2 | 1 | 3 | 3 | 2 | 3 | 1 | 1 | 1 | | | |
| | 25-28 | 1 | 1 | 1 | 3 | 4 | 2 | 0 | 0 | 0 | 0 | 0 | 0 | 0 | 1 | 1 | 1 | 2 | 0 | 1 | 1 | 0 | | | |
| Cases | 29-32 | 1 | 2 | 1 | 1 | 1 | 1 | 1 | 1 | 1 | 0 | 0 | 0 | 0 | 0 | 0 | 0 | 0 | 1 | 1 | 1 | 1 | | | |
| Ca | over 33 | 0 | 0 | 0 | 0 | 0 | 1 | 1 | 1 | 1 | 2 | 1 | 1 | 1 | 1 | 1 | 1 | 1 | 1 | 0 | 0 | 0 | | | |
| | 1-4 | 86 | 88 | 85 | 82 | 76 | 76 | 82 | 91 | 100 | 108 | 115 | 114 | 106 | 98 | 104 | 89 | 103 | 136 | 119 | 123 | 136 | | | |
| | 5-8 | 78 | 72 | 59 | 62 | 55 | 59 | 53 | 45 | 43 | 33 | 42 | 54 | 62 | 61 | 68 | 72 | 68 | 64 | 66 | 69 | 59 | | | |
| - | 9-12 | 33 | 26 | 28 | 24 | 27 | 27 | 23 | 24 | 20 | 21 | 14 | 9 | 18 | 9 | 12 | 20 | 32 | 24 | 34 | 34 | 33 | | | |
| l final CP) | 13-16 | 12 | 15 | 13 | 11 | 14 | 8 | 8 | 7 | 14 | 14 | 8 | 7 | 4 | 5 | 3 | 2 | 2 | 1 | 6 | 8 | 11 | | | |
| | 17-20 | 8 | 5 | 3 | 5 | 6 | 5 | 2 | 0 | 1 | 2 | 3 | 2 | 2 | 2 | 1 | 2 | 1 | 1 | 4 | 3 | 2 | | | |
| awaiting g (from lo | 21-24 | 1 | 3 | 6 | 6 | 5 | 4 | 1 | 2 | 2 | 1 | 1 | 0 | 0 | 0 | 1 | 1 | 1 | 2 | 1 | 0 | 0 | | | |
| a v j | 25-28 | 0 | 0 | 0 | 0 | 1 | 2 | 4 | 4 | 2 | 1 | 0 | 1 | 1 | 0 | 0 | 0 | 0 | 0 | 1 | 1 | 1 | | | |
| Cases a hearing | 29-32 | 1 | 2 | 1 | 0 | 0 | 0 | 0 | 0 | 1 | 1 | 2 | 1 | 1 | 1 | 0 | 0 | 0 | 0 | 1 | 0 | 0 | | | |
| Ca hea | over 33 | 0 | 0 | 1 | 2 | 2 | 0 | 0 | 0 | 0 | 0 | 0 | 1 | 0 | 0 | 1 | 1 | 1 | 1 | 0 | 0 | 0 | | | |



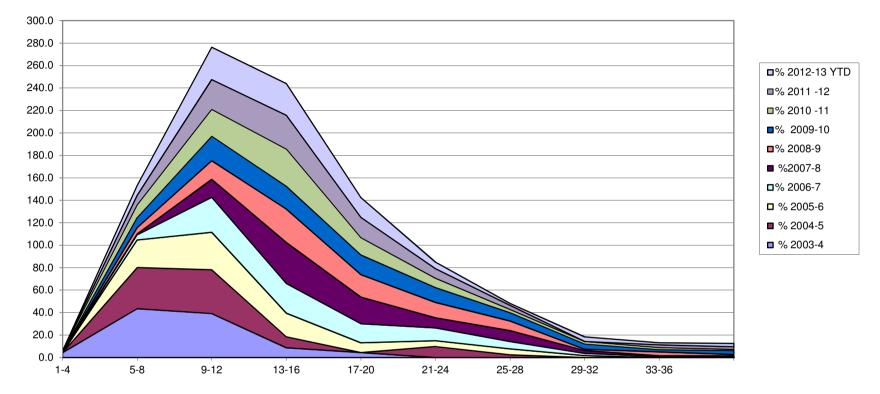
Health & Care Professions Council Length time: Cases Inv Committee (excluding further information) 2003-4 to 2012- Fitness to Practise

| | Cases 2003 | Cases 2004 | Cases 2005- | Cases 2006- | Cases 2007- | Cases 2008- | Cases 2009- | Cases 2010- | Cases 2011 | Cases 2012 |
|------------------|------------|------------|---------------|-------------|-------------|-------------|-------------|-------------|------------|------------|
| Number of Months | 4 | 5 | 6 | 7 | 8 | 9 | 10 | 11 | 12 | 13 YTD |
| 1-4 | | - | | | | 133 | 255 | 228 | 194 | 202 |
| 5-8 | | | | | | 138 | 152 | 188 | 194 | 113 |
| 9-12 | | | | | | 57 | 40 | 62 | 68 | 35 |
| 13-16 | | | | | | 15 | 22 | 18 | 21 | 23 |
| 17-20 | | | | | | 8 | 14 | 9 | 14 | 16 |
| 21-24 | | | | | | 5 | 1 | 4 | 2 | 2 |
| 25-28 | | | | | | 2 | 1 | 2 | 3 | 2 |
| 29-32 | | | | | | 1 | 1 | 1 | 1 | 0 |
| 33-36 | | | | | | 3 | 1 | 0 | 0 | 0 |
| Over 36 | | | Not availbale | | | 1 | 2 | 0 | 1 | 1 |
| Mean Months | | | | | | 7 | 6 | 6 | 7 | 6 |
| Median Months | | | | | | 5 | 4 | 5 | 5 | 5 |
| Total Cases | | | | | | 363 | 489 | 512 | 498 | 394 |



Allegations made - conclusion of final hearing 2003-4 to 2012-13

Fitness to Practise Department

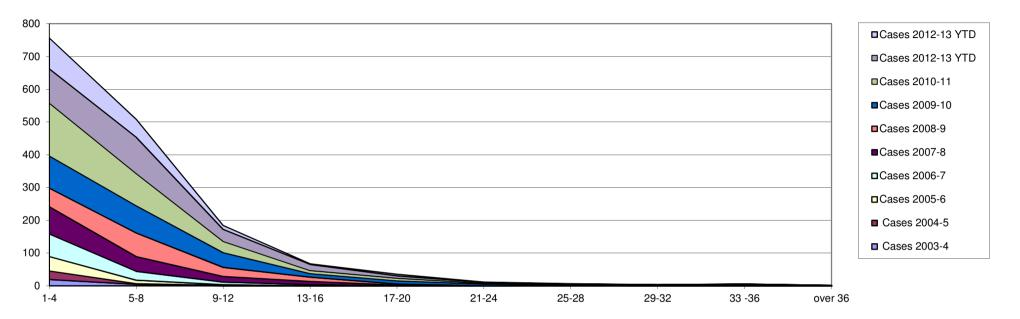


Health and Care Professions Council Allegations made - conclusion of final hearing percentages 2003-4 to 2012-13

Fitness to Practise

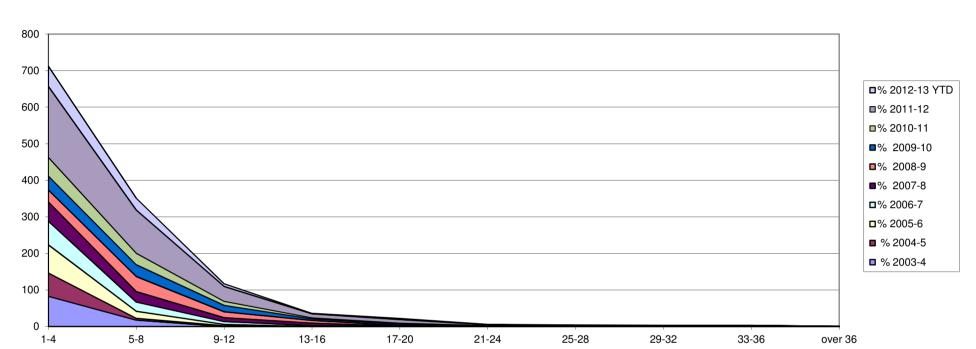
| | | | | | | | | | | % 2012-13 |
|------------------|----------|----------|----------|----------|---------|----------|-----------|------------|------------|-----------|
| Number of Months | % 2003-4 | % 2004-5 | % 2005-6 | % 2006-7 | %2007-8 | % 2008-9 | % 2009-10 | % 2010 -11 | % 2011 -12 | YTD |
| 1-4 | 4.3 | 0.0 | 0.0 | 0.0 | 0.6 | 0.0 | 0.4 | 0.3 | 0.0 | 0.0 |
| 5-8 | 43.5 | 36.6 | 24.6 | 4.7 | 0.6 | 5.7 | 9.0 | 11.1 | 8.4 | 8.8 |
| 9-12 | 39.1 | 39.0 | 33.3 | 31.1 | 16.0 | 16.6 | 21.9 | 23.9 | 26.5 | 28.8 |
| 13-16 | 8.7 | 9.8 | 21.1 | 26.4 | 36.5 | 29.7 | 20.3 | 33.1 | 30.1 | 28.2 |
| 17-20 | 4.3 | 0.0 | 8.8 | 17.0 | 23.7 | 20.0 | 17.6 | 15.3 | 18.1 | 17.6 |
| 21-24 | 0 | 9.8 | 5.3 | 11.3 | 9.0 | 13.7 | 13.3 | 8.3 | 8.4 | 5.9 |
| 25-28 | 0 | 2.4 | 5.3 | 6.6 | 9.6 | 8.6 | 7.4 | 2.9 | 3.6 | 1.8 |
| 29-32 | 0 | 0.0 | 1.8 | 1.9 | 2.6 | 1.1 | 4.7 | 2.2 | 0.0 | 4.1 |
| 33-36 | 0 | 0.0 | 0.0 | 0.9 | 0.6 | 3.4 | 2.0 | 1.9 | 2.4 | 1.8 |
| Over 36 | 0 | 0.0 | 0.0 | 0.9 | 0.6 | 1.1 | 3.5 | 1.0 | 2.4 | 2.9 |

Allegations made - Investigating Panel (concluded final hearing cases) 2003-4 to 2012-13



| | | | | | | | | | Cases 2012-13 | Cases 2012-13 |
|------------------|--------------|--------------|--------------|--------------|--------------|--------------|---------------|---------------|---------------|---------------|
| Number of Months | Cases 2003-4 | Cases 2004-5 | Cases 2005-6 | Cases 2006-7 | Cases 2007-8 | Cases 2008-9 | Cases 2009-10 | Cases 2010-11 | YTD | YTD |
| 1-4 | 19 | 26 | 44 | 69 | 83 | 57 | 98 | 161 | 105 | 94 |
| 5-8 | 4 | 2 | 11 | 27 | 45 | 72 | 83 | 98 | 111 | 55 |
| 9-12 | 0 | 1 | 2 | 8 | 17 | 28 | 45 | 34 | 37 | 12 |
| 13-16 | 0 | 0 | 0 | 3 | 10 | 13 | 11 | 9 | 19 | 2 |
| 17-20 | 0 | 0 | 0 | 0 | 2 | 3 | 10 | 8 | 7 | 5 |
| 21-24 | 0 | 0 | 0 | 0 | 0 | 0 | 5 | 2 | 3 | 1 |
| 25-28 | 0 | 1 | | 0 | 0 | 0 | 2 | 0 | 2 | 1 |
| 29-32 | 0 | 0 | 0 | 0 | 0 | 0 | 0 | 2 | 1 | 0 |
| 33 -36 | 0 | 0 | 0 | 0 | 0 | 1 | 2 | 1 | 1 | 0 |
| over 36 | 0 | 0 | 0 | 0 | 0 | 0 | 0 | 0 | 1 | 0 |
| Mean Months | 3 | 4 | 3 | 4.5 | 6 | 7 | 7 | 6 | 7 | 5 |
| Meadian Months | 3 | 3 | 3 | 3 | 4 | 6 | 5 | 4 | 5 | 4 |
| Total Cases | 23 | 41 | 57 | 107 | 157 | 175 | 256 | 315 | 287 | 170 |

Fitness to Practise

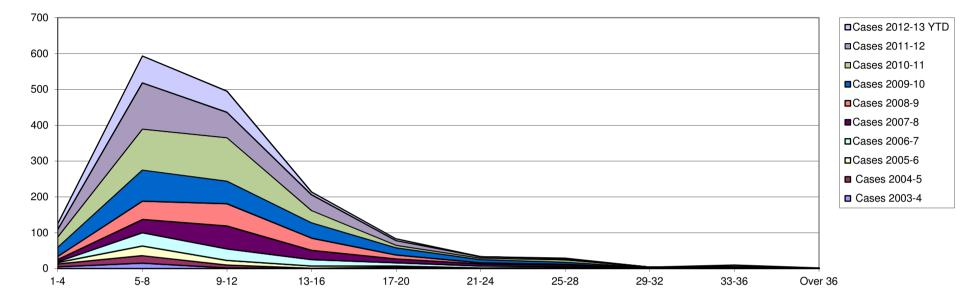


Allegations made - Investigating Panel percentages Fitness to Practise Department

| Number of Months | % 2003-4 | % 2004-5 | % 2005-6 | % 2006-7 | % 2007-8 | % 2008-9 | % 2009-10 | % 2010-11 | % 2011-12 | YTD |
|------------------|----------|----------|----------|----------|----------|----------|-----------|-----------|-----------|-----|
| 1-4 | 83 | 63 | 77 | 64 | 53 | 33 | 38 | 51 | 194 | 55 |
| 5-8 | 17 | 5 | 19 | 25 | 29 | 41 | 32 | 31 | 118 | 32 |
| 9-12 | 0 | 2 | 4 | 7 | 11 | 16 | 18 | 11 | 41 | 7 |
| 13-16 | 0 | 0 | 0 | 3 | 6 | 7 | 4 | 3 | 11 | 1 |
| 17-20 | 0 | 0 | 0 | 0 | 1 | 2 | 4 | 3 | 10 | 3 |
| 21-24 | 0 | 0 | 0 | 0 | 0 | 0 | 2 | 1 | 2 | 1 |
| 25-28 | 0 | 2 | 0 | 0 | 0 | 0 | 1 | 0 | 0 | 1 |
| 29-32 | 0 | 0 | 0 | 0 | 0 | 0 | 0 | 1 | 2 | 0 |
| 33-36 | 0 | 0 | 0 | 0 | 0 | 1 | 1 | 0 | 1 | 0 |
| over 36 | 0 | 0 | 0 | 0 | 0 | 1 | 0 | 0 | 0 | 0 |

Investigating Panel - Case Conclusion (concluded final hearing cases) Fitnes

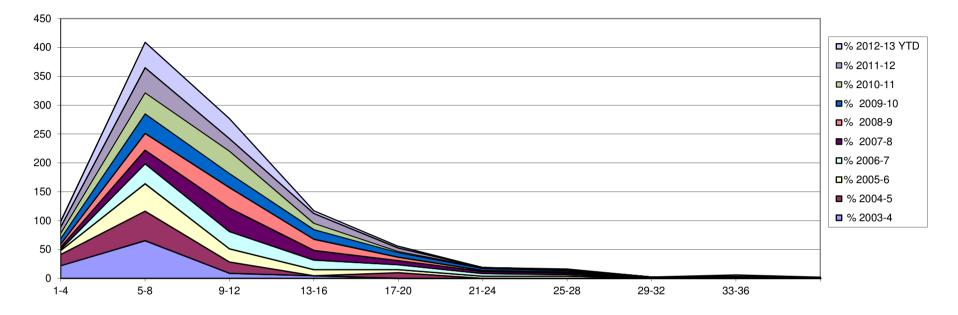




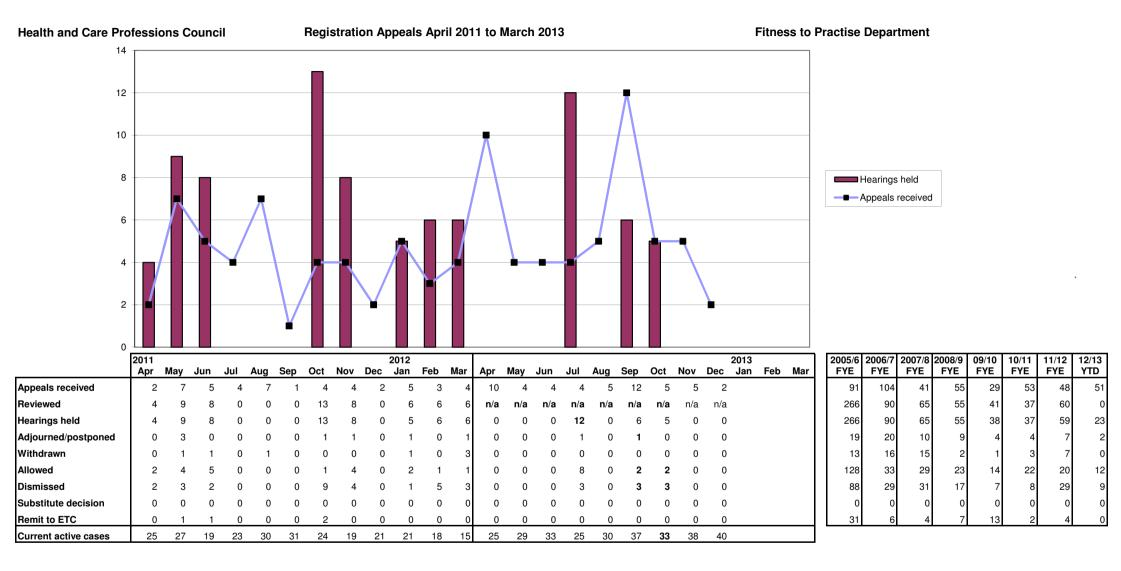
| Number of Months | Cases 2003-4 | Cases 2004-5 | Cases 2005-6 | Cases 2006-7 | Cases 2007-8 | Cases 2008-9 | Cases 2009-10 | Cases 2010-11 | Cases 2011-12 | Cases 2012-13 YTD |
|------------------|--------------|--------------|--------------|--------------|--------------|--------------|---------------|---------------|---------------|----------------------|
| 1-4 | 5 | 8 | 4 | 2 | 6 | 9 | 26 | 28 | 21 | 16 |
| 5-8 | 15 | 21 | 27 | 37 | 37 | 51 | 87 | 114 | 129 | 75 |
| 9-12 | 2 | 8 | 13 | 32 | 64 | 62 | 63 | 121 | 71 | 59 |
| 13-16 | 1 | 0 | 6 | 18 | 26 | 34 | 43 | 34 | 44 | 8 |
| 17-20 | 0 | 4 | 3 | 9 | 11 | 11 | 20 | 7 | 13 | 5 |
| 21-24 | 0 | 0 | 2 | 5 | 6 | 3 | 9 | 4 | 4 | 0 |
| 25-28 | 0 | 0 | 2 | 3 | 5 | 2 | 6 | 6 | 3 | 2 |
| 29-32 | 0 | 0 | 0 | 1 | 1 | 0 | 1 | 1 | 0 | 0 |
| 33-36 | 0 | 0 | 0 | 0 | 1 | 2 | 1 | 0 | 2 | 4 |
| Over 36 | 0 | 0 | 0 | 0 | 0 | 1 | 0 | 0 | 0 | 1 |
| Mean Months | 6 | 8 | 10 | 11.5 | 12 | 11 | 11 | 9 | 10 | 9 |
| Median Months | 5 | 7 | 8 | 10 | 11 | 10 | 9 | 9 | 8 | 8 |
| Total Cases | 23 | 41 | 57 | 107 | 157 | 175 | 256 | 315 | 287 | 170 |

Investigating Panel - Case Conclusion percentages

Fitness to Practise Department



| Number of Months | % 2003-4 | % 2004-5 | % 2005-6 | % 2006-7 | % 2007-8 | % 2008-9 | % 2009-10 | % 2010-11 | % 2011-12 | YTD |
|------------------|----------|----------|----------|----------|----------|----------|-----------|-----------|-----------|-----|
| 1-4 | 22 | 20 | 7 | 2 | 4 | 5 | 10 | 9 | 11 | 9 |
| 5-8 | 65 | 51 | 47 | 35 | 24 | 29 | 34 | 36 | 43 | 44 |
| 9-12 | 9 | 20 | 23 | 30 | 41 | 35 | 25 | 39 | 22 | 35 |
| 13-16 | 4 | 0 | 11 | 17 | 17 | 19 | 17 | 11 | 17 | 5 |
| 17-20 | 0 | 10 | 5 | 8 | 7 | 6 | 8 | 2 | 6 | 3 |
| 21-24 | 0 | 0 | 4 | 5 | 4 | 2 | 4 | 1 | 0 | 0 |
| 25-28 | 0 | 0 | 4 | 3 | 3 | 1 | 2 | 2 | 0 | 1 |
| 29-32 | 0 | 0 | 0 | 1 | 1 | 0 | 0 | 0 | 0 | 0 |
| 33-36 | 0 | 0 | 0 | 0 | 1 | 1 | 0 | 0 | 1 | 2 |
| Over 36 | 0 | 0 | 0 | 0 | 1 | 1 | 0 | 0 | 0 | 1 |



Open cases 2005/6 2006/7 2007/8 2008/9 Oct Nov Dec FYE FYE Jul Aug Sep Oct Nov Dec Feb Mar Apr May Aug Sep Jan Feb Mar FYE FYE Apr May Jun Jan Jun Jul Public Police HPC Anonymous Professional

C

Health and Care Professions Council

Protection of Title April 2011 to March 2013

Fitness to Practise Department

09/10 10/11 11/12

FYE

FYE

FYE

12/13

YTD

¢

NA

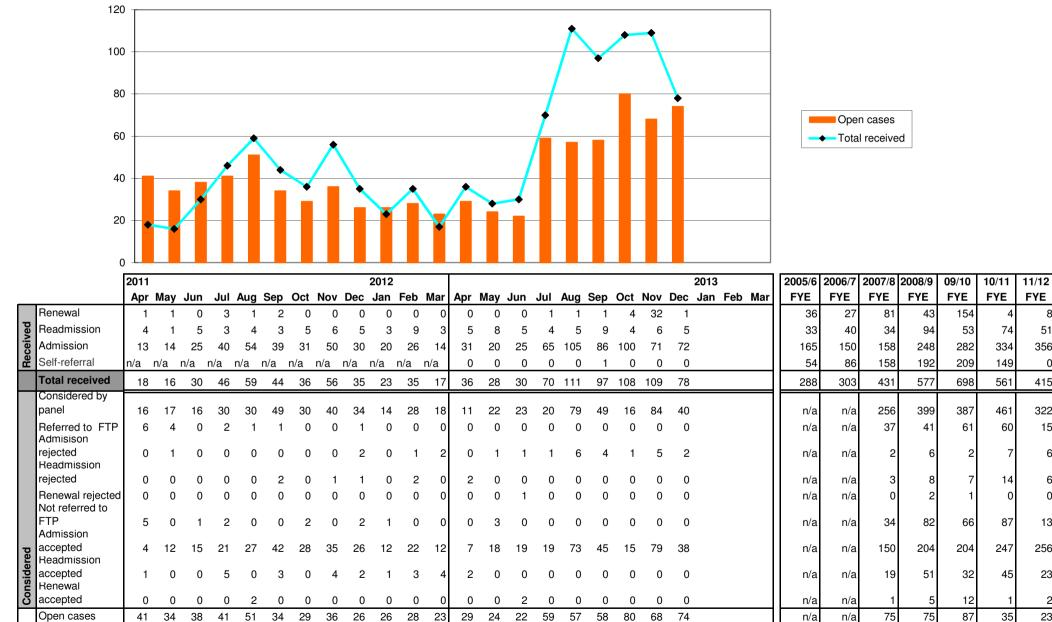
17 21

Other

Visits

Total received

Open cases



Health and Character Declarations April 2011 to March 2013 **Fitness to Practise Department**

12/13

YTD

Health and Care Professions Council