Fitness to Practise - Kelly Johnson

Final Hearings

119 cases were concluded between April and September 2009. We anticipate concluding approximately 150 further cases by the end of March 2010.

Review Hearings

42 reviews of orders have taken place between April and September 2009. In 15 cases the registrant was struck off the register. In 9 other cases the original order was revoked.

Interim Orders

64 applications or review of interim orders took place between April and September 2009. The majority of those cases are presented by HPC Case Managers acting in their capacity of presenting officers.

Investigating Committee

372 new allegations or enquiries were received between April and September 2009. This also includes 44 cases which were transferred to the HPC by the BPS and AEP in July 2009. At the end of September 2009 there were 361 open cases. This includes 90 cases that have not yet met the standard of acceptance for allegations. The case to answer referral rate currently stands at 58%

Health and Character

Between April and September 2009, 383 declarations were received. At the end of September there were 115 open declarations. It is usual for a high number of declarations to be received over the summer months as new graduates apply for registration and a number of professions are renewing their registration.

Protection of title

161 complaints about misuse of title were received between April and September 2009. We currently have 49 open complaints which is the lowest it has ever been.

Registration Appeals

12 registration appeals were received between April and September 2009. There are currently 11 open registration appeals.

High Court Appeals

There are currently 5 registrants who are appealing the decisions of Conduct and Competence Committee panels. One case has been listed for 23 October 2009 and another for 8 and 9 December 2009. We are awaiting dates in three other cases.

We are also applying to the High Court to for an extension to an interim order which due to circumstances beyond our control has not been concluded at final hearing.

In two other cases, we have agreed with the registrant for the case to be remitted back to the Conduct and Competence Committee for reconsideration.

Once all the cases referred to above have concluded, we will provide a report to the Committee and the Council on the outcome and any relevant learning points.

CHRE

We are seeking the recovery of costs in relation to an appeal withdrawn by the CHRE

Court of Appeal

The appeal in the matter of Stanley Muscat was considered by the Court of Appeal on 29 July 2009. Judgement was reserved and we are awaiting the decision.

Meetings

- 1 April 2009 Panel Chair Interviews
- 9 April 2009 Bernard Horsford re OHPA
- 15 April 2009 CHRE re health reference
- 28 April 2009 BSI Audit
- 30 April 2009 CHRE Fitness to Practise Forum
- 11 May 2009 Reading University statistics department
- 13 May 2009 National Offender Management Service
- 14 May 2009 CHRE Sexual boundaries seminar
- 14 May 2009 National Clinical Assessment Service Forum
- 18 May 2009 Public Guardian Board

- 19 May 2009 ISA/PVG Cross Border Session
- 20 May 2009 ISA/PVG Regulators meeting
- 21 May 2009 Gary Lewin, The Football Association
- 22 May 2009 Notifiable Occupations Scheme Networking Day, Home Office
- 28 May 2009 Jon Dee, PKF
- 28 May 2009NHS Counter Fraud and Security Management Service.
- 10 June 2009 Protecting Vulnerable Groups Conference, Glasgow
- 16 June 2009 Kingsley Napley six weekly meeting
- 18 June 2009 London Olympic Games Organising Committee
- 22 June 2009 National Offender Management Service
- 24 June 2009 GB Training
- 29 June 2009 Esther McMorris, 9 Feet Tall
- 8 July 2009 CHRE Learning points meetings
- 9 July 2009 NISCC visit
- 13 July 2009 BACP
- 13 July 2009 College of Physiotherapists, Ontario
- 14 July 2009 College of Paramedics
- 15 July 2009 Reading University
- 31 July 2009 Ian Todd, Nursing and Midwifery Council
- 3 August 2009 IPSOS MORI
- 5 August 2009 Department of Health
- 6 August 2009 UKCP
- 1 September 2009 Kingsley Napley
- 14 September 2009 NISCC
- 16/17 September 2009 Case Management vendor demonstrations
- 23 September 2009 Listening Event, Darlington
- 24 September 2009 Fitness to Practise department away day

30 September 2009 Ros Hayles, General Optical Council

Resources

In June 2009, Anaru Smiler was appointed to the position of Lead Hearings Officer. His role includes providing managerial support to the Head of Adjudication and ensuring that the logistical requirements of the increasing number of hearings are managed. Also in June 2009, Jameel Anwar was promoted to the newly created position of Administrative Co-ordinator. His role is to ensure that the high administrative demands of a department of this nature are appropriately co-ordinated. Gary Rope joined the department from the Registrations department as a replacement for Jameel.

Following the departures of three case managers and the creation of new case management roles within the department, Cara Donald, Paddideh Dolatashi, Joanna Power, Alan Shilabeer, Delwyn King and Nafeesah Aumerally have joined the Case Teams.

The department is now at full budgeted headcount for 2009-10. We are currently reviewing our resource requirements for the remainder of the year. Interviews for a new Hearings Officer will take place on 9 October 2009. We also have two temporary employees working within the department. One is a scheduling officer to aid in ensuring hearings are scheduled; the other is an invoice administrator to aid us in managing the high number of invoices that are received by the department.

Other

Further information on the work of the department can be found in the work plan update.

Status

DD: None

Management Information Pack

Fitness to Practise Department Figures for April to September 2009



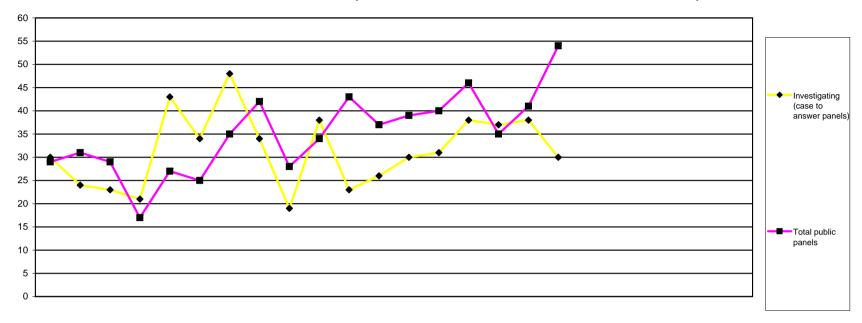
Management Reporting Information Fitness to Practise Department Figures for April to September 2009

Fitness to Practise	Total Cases Considered	2
	Enquiries and allegations: source	3
	Enquiries and Allegations: Profession & source of complaint	4
	Total Investigating Panel decisions and referrals	5
	Investigating Panel Decisions by profession and source of allegation	6
	Length of time: Allegations	7
	Length of time: Cases Investigating Committee 2003-4 to 2009-10	8
	Allegations made: conclusion of final hearing 2003-4 to 2009-10	9
	Allegations made: Investigating Panel 2003-4 to 2009-10	10
	Interim Orders by profession	11
	Panel Hearings, Decisions	12
	Final hearings (CCC and HC) representation	13
	Hearings: decisions by profession	14
	Cases Pending: Investigating Committee	15
	Cases Pending: Conduct and Competence, Health & Review Hearing	16
Registration Appeals	Registration Appeals	17
Protection of Title	Protection of Title	18
Health and Character	Health and Character Declarations	19



Total cases considered April 2008- March 2010

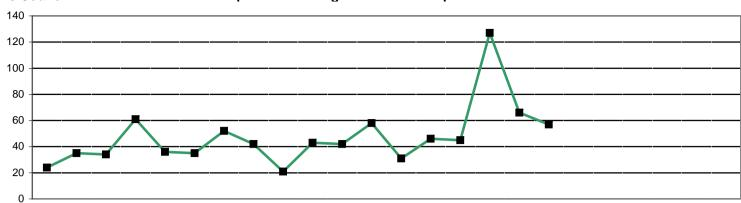
Fitness to Practise Department




		2008									2009												2010			2007/8	2008/9	09/10
		Apr	May	Jun	Jul	Aug	Sep	Oct	Nov	Dec	Jan	Feb	Mar	Apr	May	Jun	Jul	Aug	Sep	Oct	Nov	Dec	Jan	Feb	Mar	FYE	FYE	YTD
	Investigating (case to answer panels)	30	24	23	21	43	34	48	34	19	38	23	26	30	31	38	37	38	30							297	363	204
	Investigating (incorrect entry)	1	0	0	0	0	0	0	0	0	0	0	0	1	1	0	0	0	0							19	1	2
	Conduct & Competence	17	15	13	8	11	14	17	16	24	25	20	23	20	20	27	24	24	33							176	203	148
	Health	0	0	0	0	0	1	0	0	0	0	2	0	1	0	0	0	0	0							9	3	1
,,	Review cases	7	9	11	7	7	6	12	11	0	7	6	10	3	9	8	2	9	9							67	93	40
c Panels	Interim order (application)	1	2	2	1	5	1	3	4	3	1	4	3	9	2	3	2	3	5							20	30	24
Public	Interim order (review)	3	5	3	1	11	3	3	11	1	1	11	1	5	8	8	7	5	7							52	54	40
	Total public panels	29	31	29	17	27	25	35	42	28	34	43	37	39	40	46	35	41	54							343	384	255
	Total panels	59	55	52	38	77	59	83	76	47	72	66	63	69	71	84	72	79	84							640	747	459

This table displays how many cases were considered by each type of panel







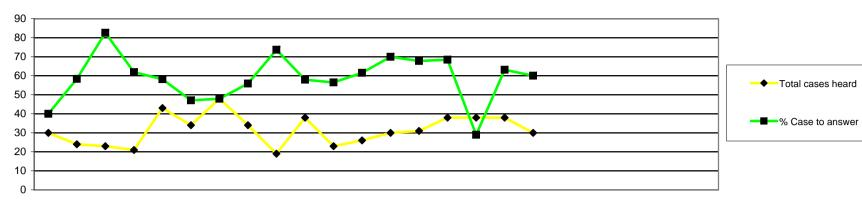
		2008									2009												2010			ſ
_		Apr	May	Jun	Jul	Aug	Sep	Oct	Nov	Dec	Jan		Mar	Apr	May	Jun		Aug		Oct	Nov	Dec	Jan	Feb	Mar	
	Total enquiries	6	13	7	12	7	16	11	9	9	14	18	20	5	19	17	45	19	22							
	Employer	3	3	1	3	2	4	3	6	3	3	9	10	3	9	8	10	8	10							
uiry	Public	3	8	3	5	1	7	1	2	3	3	4	2	0	8	4	30	6	10							
enquiry	Police	0	0	0	2	1	0	0	0	0	0	0	1	0	0	2	0	0	0							
of	Professional body	0	1	1	0	0	0	0	0	0	0	0	0	0	0	0	0	0	0							
Source	Registrant	0	0	1	1	2	1	4	1	2	0	0	7	1	1	1	2	1	1							
Soı	Other	0	0	1	0	1	1	1	0	1	4	1	0	0	0	0	2	2	1							
	Article 22(6)/Anon	0	1	0	1	0	3	2	0	0	4	4	0	1	1	2	1	2	0							
	Total allegations	18	22	27	49	29	19	41	33	12	29	24	38	26	27	28	82	47	35							Ī
uo	Employer	8	15	18	17	12	8	18	14	4	12	12	11	12	21	12	26	13	10							
allegation	Public	4	2	3	5	10	2	7	11	0	7	5	11	3	1	7	33	16	8							
alle	Police	3	3	2	6	1	5	3	3	2	0	3	1	3	2	2	4	4	4							
e of	Professional body	0	0	0	0	0	1	0	0	0	0	0	0	0	0	0	0	0	1							
Source of	Registrant	1	2	2	3	3	1	2	1	2	6	2	5	4	1	1	3	3	4							
So	Other	1	0	2	2	3	1	2	1	0	1	0	1	1	0	1	6	1	2							
	Article 22(6)/Anon	1	0	0	16	0	1	9	3	4	3	2	9	3	2	5	10	10	6							
	Misconduct	12	17	21	34	16	11	25	20	4	25	16	22	14	16	13	53	32	23							
ø	Lack of competence	2	2	2	8	10	1	4	6	2	0	4	9	6	4	10	15	8	7							
typ	Conviction/caution	4	3	3	4	1	7	10	7	3	0	4	5	5	6	4	12	4	5							
tion	Health	0	0	1	0	1	0	1	0	1	3	0	0	1	0	0	1	1	0							
Allegation type	Other regulator	0	0	0	0	0	0	0	0	1	0	0	0	0	0	0	0	0	0							
₹	Incorrect or fraudulent			6		,	6	,							4		,									
	entry Not classified	0	0	0	0	1	0	1	0	1	1 0	0	2 0	0	1 0	1	1	2	0							
	Total allegations												J													ŀ
	/enquiries received	24	35	34	61	36	35	52	42	21	43	42	58	31	46	45	127	66	57							

2005/6	2006/7	2007/8	2008/9	09/10
FYE	FYE	FYE	FYE	YTD
		109	142	127
		44	50	48
		32	42	58
Not red	corded	3	4	2
1401 101	Joraca	1	2	0
		13	19	7
		2	10	5
		14	15	7
316	322	315	341	245
113	164	127	149	94
61	77	76	67	68
27	31	32	32	19
0	1	6	1	1
30	16	22	30	16
13	7	3	14	11
57	23	49	48	36
205	228	177	223	151
33	44	29	50	50
41	41	49	51	36
2	1	1	7	3
1	0	2	1	0
33	3	4	6	5
		24	3	0
314	318	424	483	372

Enquiries and Allegations: Profession & source of complaint April 2009 - September 2009

				Professional			Article
	Employer	Public	Police	Body	Registrant	Other	22(6)/Anon
Arts therapists	0	2	0	0	0	1	•
Biomedical scientists	11	0	1	0	0	0	•
Chiropodists & podiatrists	10	16	3	0	4	1	•
Clinical scientists	0	0	0	0	0	0	(
Dietitians	4	0	0	0	0	0	2
Occupational therapists	24	9	0	0	5	2	4
ODPs	6	1	2	0	0	0	(
Orthoptists	0	0	0	0	0	0	(
Paramedics	37	13	3	0	5	2	17
Physiotherapists	23	19	7	0	5	1	2
Practitioner psychologists	9	57	1	0	3	8	;
Prosthetists & orthotists	1	2	0	0	0	0	(
Radiographers	12	2	4	1	0	1	;
SLTs	5	5	0	0	1	0	;
Total	142	126	21	1	23	16	43

Total 2007/8	Total 2008/9	Total to date
16	10	4
26	43	13
40	62	35
6	8	0
14	1	6
45	55	44
38	55	15
3	0	0
94	100	77
85	95	57
N/A	N/A	81
3	6	3
32	34	23
22	14	14
424	483	372



		2008								2	2009												2010			2006/7	2007/8	2008/9	09/10
		Apr	May	Jun	Jul	Aug	Sep	Oct	Nov	Dec	Jan	Feb	Mar	Apr	May	Jun	Jul	Aug	Sep	Oct	Nov	Dec	Jan	Feb	Mar	FYE	FYE	FYE	YTD
	Total cases heard	30	24	23	21	43	34	48	34	19	38	23	26	30	31	38	38	38	30							178	299	363	205
	Referred to CCC (Reg representations)	5	8	13	11	16	12	13	12	5	11	10	10	13	13	20	7	14	12								97	126	79
	Referred to CCC (Rep representations)	2	2	0	1	1	1	2	3	1	0	0	1	0	1	1	2	2	1								25	14	7
	Referred to CCC (No representations)	4	4	5	1	8	3	6	4	8	9	3	5	6	5	4	2	7	5								57	60	29
	Referred to HC (Reg representations)	1	0	1	0	0	0	2	0	0	1	0	0	1	1	0	0	1	0							pep	3	5	3
	Referred to HC (Rep representations)	0	0	0	0	0	0	0	0	0	0	0	0	0	0	0	0	0	0							recorded	2	0	0
	Referred to HC (No representations)	0	0	0	0	0	0	0	0	0	0	0	0	0	0	1	0	0	0							Not	1	0	1
	Referred to IC (Reg representations)	0	0	0	0	0	0	0	0	0	0	0	0	1	0	0	0	0	0								1	0	1
_	Referred to IC (Rep representations)	0	0	0	0	0	0	0	0	0	0	0	0	0	0	0	0	0	0								0	0	0
Answe	Referred to IC (No representations)	0	0	0	0	0	0	0	0	0	1	0	0	0	0	0	0	0	0								0	1	0
se to /	Total case to answer	12	14	19	13	25	16	23	19	14	22	13	16	21	21	26	11	24	18							82	186	206	121
Cas	% Case to answer	40	58.3	82.6	61.9	58.1	47.1	47.9	55.9	73.7	57.9	56.5	61.5	70	67.7	68.4	28.9	63.2	60								62	57	59
/er	Not referred (Reg representations)	11	7	4	7	12	15	14	12	4	14	9	6	9	8	10	24	11	9							pəp	78	115	71
answer	Not referred (Rep representations)	3	1	0	0	3	1	1	1	0	0	0	3	0	0	1	2	1	1							recorded	8	13	5
case to	Not referred (No representations)	2	2	0	1	3	0	8	2	1	2	0	0	0	1	1	0	1	1							Not	21	21	4
No 0	Total cases not referred	16	10	4	8	18	16	23	15	5	16	9	9	9	9	12	26	13	11								107	149	80
	Further Information	2	0	0	0	0	2	2	0	0	0	1	1	0	1	0	1	1	1							14	6	8	4

By profession

by profession						
	No Case to Answer		Case to	answer		Total YTD
		FI	CCC	HC	IC	
Arts therapists	0	0	1	0	0	1
Biomedical scientists	1	1	7	0	1	10
Chiropodists & podiatrists	19	0	7	1	0	27
Clinical scientists	0	0	1	0	0	1
Dietitians	2	0	1	0	0	3
Occupational therapists	10	0	13	1	0	24
ODPs	7	2	22	1	0	32
Orthoptists	0	0	0	0	0	0
Paramedics	11	0	33	1	0	45
Physiotherapists	23	1	15	0	0	39
Practitioner psychologists	1	0	0	0	0	1
Prosthetists & orthotists	0	0	0	0	0	0
Radiographers	4	0	15	0	0	19
SLTs	2	0	1	0	0	3
Total YTD	80	4	116	4	1	205

2007/2008 FYE	2008/2009 FYE	2009/10 YTD
11	6	1
14	42	10
31	31	27
6	7	1
9	5	3
29	40	24
24	30	32
2	1	0
62	72	45
56	75	39
0	0	1
4	2	0
41	32	19
10	20	3
299	363	205

By source of allegation

	No Case to Answer		Case to	answer		Total YTD
		FI	CCC	HC	IC	
Employer	19	3	63	4	0	89
Public	37	0	8	0	1	46
Police	5	0	6	0	0	11
Professional body	1	0	1	0	0	2
Registrant	9	1	9	0	0	19
Other	2	0	4	0	0	6
Article 22(6)/Anon	7	0	25	0	0	32
Total YTD	162	8	233	8	2	205

2008/2009 FYE	2009/10 YTD
176	89
78	46
30	11
2	2
12	19
19	6
46	32

Month of Panel

		2008									2009												2009		
	Months	Apr	May	Jun	Jul	Aug	Sep	Oct	Nov	Dec	Jan	Feb	Mar	Apr	May	Jun	Jul	Aug	Sep	Oct	Nov	Dec	Jan	Feb	Mar
	0-4	69	55	65	94	94	58	80	80	55	53	58	78	122	139	137	171	193	197						
	5-8	30	62	58	57	51	68	51	55	62	58	53	49	50	42	42	43	37	41						
_	9-12	39	19	28	37	45	40	27	24	33	34	32	35	14	16	17	23	21	18						
<u>5</u>	13-16	21	28	22	20	15	21	28	25	16	12	16	19	10	7	9	8	7	9						
	17-20	11	10	12	12	14	11	9	8	19	18	10	12	2	3	1	2	3	4						
awaiting	21-24	5	8	6	5	2	5	5	8	3	5	8	10	1	1	0	0	0	0						
	25-28	1	2	6	7	5	0	1	1	4	3	2	2	2	1	1	0	0	0						
Cases	29-32	4	3	2	1	2	5	2	2	0	1	2	3	1	1	1	2	1	1						
Čä	over 33	13	11	11	12	9	10	10	8	9	8	8	8	2	1	1	0	1	1						
	1-4	56	51	45	46	59	48	62	56	54	54	46	48	80	85	95	91	99	91						
	5-8	17	29	43	44	26	22	31	37	36	38	42	32	54	53	61	47	44	49						
_	9-12	29	22	19	22	47	20	22	29	28	30	29	31	18	22	25	29	41	26						
awaiting final g (from ICP)	13-16	35	36	45	33	26	4	40	36	23	32	28	29	21	21	17	14	8	12						
ng n	17-20	16	12	9	21	30	14	13	13	21	23	22	8	14	17	12	10	5	6						
waiting (from I	21-24	10	15	9	11	8	8	18	17	11	5	3	18	0	0	4	5	9	9						
aw g (f	25-28	2	5	5	5	5	0	6	11	14	17	9	8	2	0	1	1	1	1						
Cases av hearing	29-32	4	3	2	2	5	0	1	2	2	3	4	7	0	1	1	1	1	0						
Ca	over 33	6	6	5	1	7	1	3	5	4	5	2	1	0	0	0	0	0	1						

NB for 2008-9 the figures were recorded in weeks, from April 2009 they are recorded in months

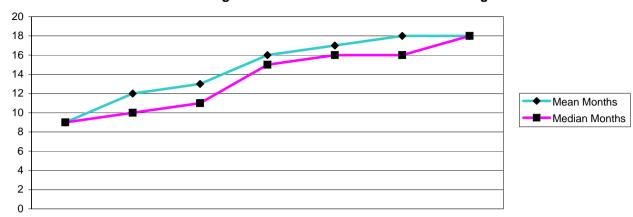
Allegation made - Investigating Committee (excluding further information) 2003-4 to 2009-10

Fitness to Practise De

250										
200 -										
										Cases 2009-10YTD
150 -	\									■ Cases 2008-9
130		\								■ Cases 2007-8
										□ Cases 2006-7
100 -										□ Cases 2005-6
100										■ Cases 2004-5
										■ Cases 2003-4
50 -										
0										
-	5-8	9-12	13-16	17-20	21-24	25-28	29-32	33-36	Over 36	

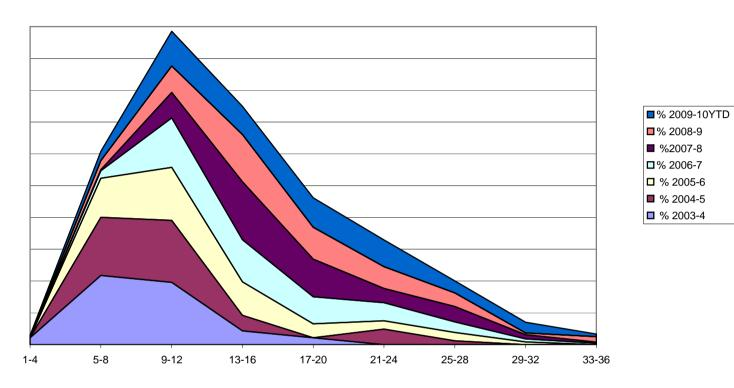
Number of Months	Cases 2003-	Cases 2004-	Cases 2005-	Cases 2006- 7	Cases 2007-	Cases 2008- 9	Cases 2009- 10YTD
1-4						133	96
5-8						138	66
9-12						57	19
13-16						15	10
17-20						8	6
21-24						5	1
25-28						2	1
29-32						1	1
33-36						3	0
Over 36			Not availbale			1	1
Mean Months						7	6
Median Months						5	5
Total Cases						363	201

epartment



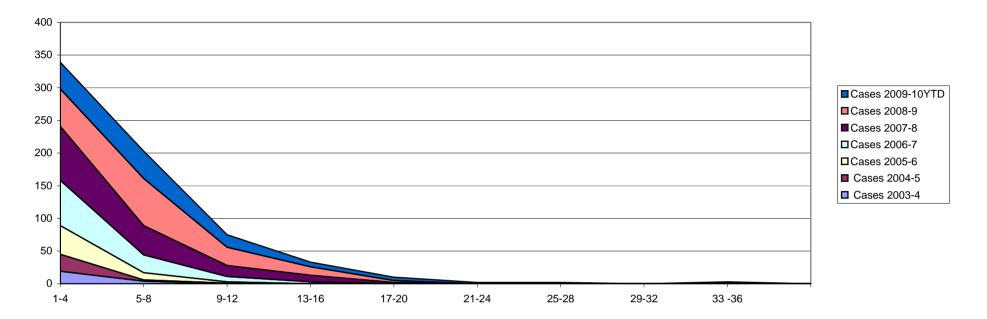
Number of Months	Cases 2003-	Cases 2004-	Cases 2005-	Cases 2006- 7	Cases 2007-	Cases 2008- 9	Cases 2009- 10YTD
1-4	1	0	0	0	1	0	1
5-8	10	15	14	5	1	10	7
9-12	9	16	19	33	25	29	26
13-16	2	4	12	28	57	52	21
17-20	1	0	5	18	37	35	22
21-24	0	4	3	12	14	24	20
25-28	0	1	3	7	15	15	9
29-32	0	0	1	2	4	2	8
33-36	0	0	0	1	1	6	2
Over 36	0	0	0	0	0	2	3
Mean Months	9	12	13	16	17	18	18
Median Months	9	10	11	15	16	16	18
Total Cases	23	41	57	106	156	175	119

Page 9 contd Allegations made - conclusion of final hearing (percentages)



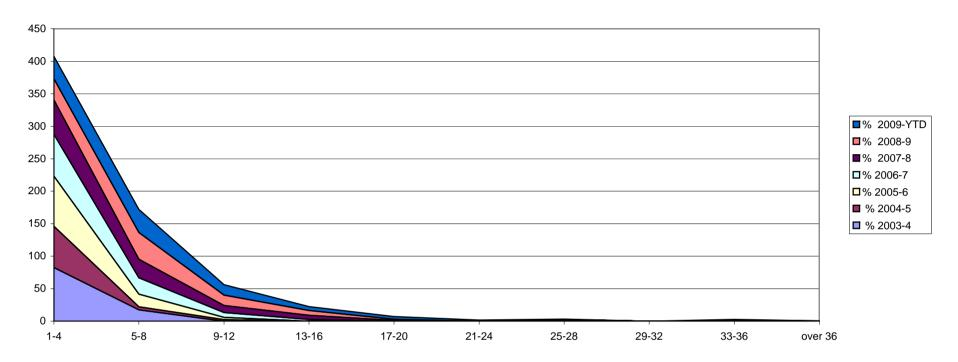
	0/ 0000 4	°′ 0004 5	٥, ٥٥٥٢ ٥	۰٬ ۵۵۵۵ ۳	°′	٥, ٥٥٥٥ ٥	% 2009-
Number of Months	% 2003-4	% 2004-5	% 2005-6	% 2006-7	%2007-8	% 2008-9	10YTD
1-4	4.3	0.0	0.0	0.0	0.6	0.0	0.8
5-8	43.5	36.6	24.6	4.7	0.6	5.7	5.9
9-12	39.1	39.0	33.3	31.1	16.0	16.6	21.8
13-16	8.7	9.8	21.1	26.4	36.5	29.7	17.6
17-20	4.3	0.0	8.8	17.0	23.7	20.0	18.5
21-24	0	9.8	5.3	11.3	9.0	13.7	16.8
25-28	0	2.4	5.3	6.6	9.6	8.6	7.6
29-32	0	0.0	1.8	1.9	2.6	1.1	6.7
33-36	0	0.0	0.0	0.9	0.6	3.4	1.7
Over 36	0	0.0	0.0	0.9	0.6	1.1	2.5

Health Professions Council Allegations made - Investigating Panel (concluded final hearing cases) 2003-4 to 2009-Fitness to Practise Department



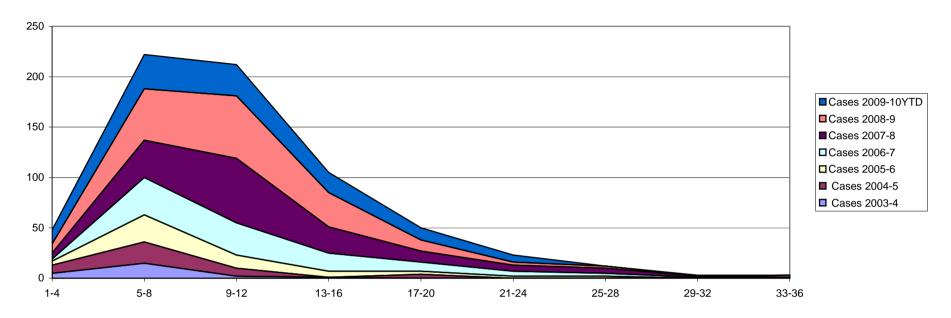
							Cases 2009-
Number of Months	Cases 2003-4	Cases 2004-5	Cases 2005-6	Cases 2006-7	Cases 2007-8	Cases 2008-9	10YTD
1-4	19	26	44	69	83	57	41
5-8	4	2	11	27	45	72	42
9-12	0	1	2	8	17	28	19
13-16	0	0	0	3	10	13	7
17-20	0	0	0	0	2	3	5
21-24	0	0	0	0	0	0	2
25-28	0	1		0	0	0	1
29-32	0	0	0	0	0	0	0
33 -36	0	0	0	0	0	1	2
over 36	0	0	0	0	0	0	0
Mean Months	3	4	3	4.5	6	7	8
Meadian Months	3	3	3	3	4	6	6
Total Cases	23	41	57	107	157	175	119

Page 10 contd Allegations made - Investigating Panel percentages



Number of Months	% 2003-4	% 2004-5	% 2005-6	% 2006-7	% 2007-8	% 2008-9	% 2009-YTD
1-4	83	63	77	64	53	33	34
5-8	17	5	19	25	29	41	35
9-12	0	2	4	7	11	16	16
13-16	0	0	0	3	6	7	6
17-20	0	0	0	0	1	2	4
21-24	0	0	0	0	0	0	2
25-28	0	2	0	0	0	0	1
29-32	0	0	0	0	0	0	0
33-36	0	0	0	0	0	1	2
over 36	0	0	0	0	0	1	0

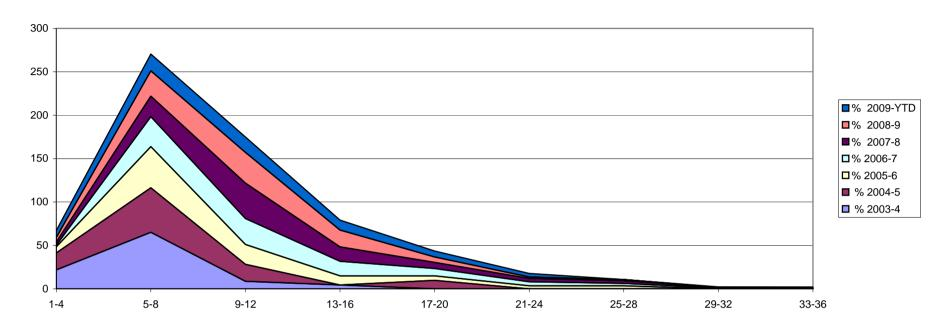
Page 10 cont Investigating Panel - Case Conclusion (concluded final hearing cases)



							Cases 2009-
Number of Months	Cases 2003-4	Cases 2004-5	Cases 2005-6	Cases 2006-7	Cases 2007-8	Cases 2008-9	10YTD
1-4	5	8	4	2	6	9	14
5-8	15	21	27	37	37	51	34
9-12	2	8	13	32	64	62	31
13-16	1	0	6	18	26	34	20
17-20	0	4	3	9	11	11	12
21-24	0	0	2	5	6	3	7
25-28	0	0	2	3	5	2	0
29-32	0	0	0	1	1	0	1
33-36	0	0	0	0	1	2	0
Over 36	0	0	0	0	0	1	0
Mean Months	6	8	10	11.5	12	11	11
Median Months	5	7	8	10	11	10	10
Total Cases	23	41	57	107	157	175	119

Page 10 cont

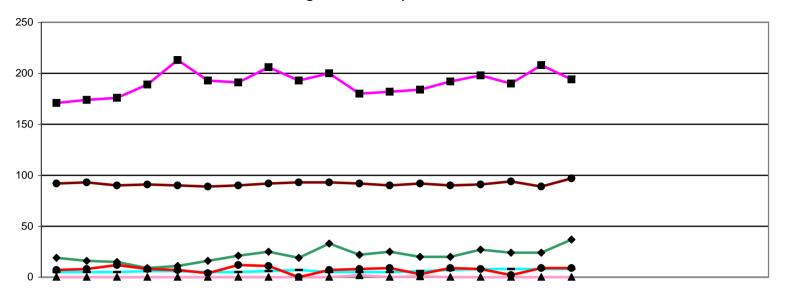
Investigating Panel - Case Conclusion percentages



Number of Months	% 2003-4	% 2004-5	% 2005-6	% 2006-7	% 2007-8	% 2008-9	% 2009-YTD
1-4	22	20	7	2	4	5	8
5-8	65	51	47	35	24	29	19
9-12	9	20	23	30	41	35	18
13-16	4	0	11	17	17	19	11
17-20	0	10	5	8	7	6	7
21-24	0	0	4	5	4	2	4
25-28	0	0	4	3	3	1	0
29-32	0	0	0	1	1	0	1
33-36	0	0	0	0	1	1	0
Over 36	0	0	0	0	1	1	0

	Applications	Applications	Applications		
	Considered	Granted	Not Granted	Reviewed	Revoked
Arts therapists	1	1	0	0	0
Biomedical scientists	1	1	0	2	0
Chiropodists & podiatrists	3	3	0	2	0
Clinical scientists	0	0	0	0	0
Dietitians	0	0	0	0	0
Occupational therapists	1	1	0	5	0
ODPs	2	2	0	6	0
Orthoptists	0	0	0	0	0
Paramedics	7	7	0	12	1
Physiotherapists	3	3	0	7	1
Practitioner psychologists	0	0	0	0	0
Prosthetists & orthotists	0	0	0	0	0
Radiographers	4	4	0	2	0
SLTs	2	1	0	4	0
Total	24	23	0	40	2

Hearings held	Hearings held	Hearings held
2007/8	2008/9	2009/10
FYE	FYE	YTD
4	4	1
8	16	3
6	5	5
4	0	0
0	0	0
3	6	6
18	18	8
0	0	0
16	14	19
8	13	10
		0
0	0	0
7	6	6
0	3	6
74	85	64



C&C cases
listed
CC cases to
be heard
Health cases
listed
HIth cases to
be heard
Review cases
listed
Review cases
to be Heard

Page 12 part 1 Panel Hearings Decisions: Conduct and Competence Cases

		2008									2009												2010			2005/6	2006/7	2007/8	2008/9	09/10
		Apr	May	Jun	Jul	Aug	Sep	Oct	Nov	Dec	Jan	Feb	Mar	Apr	May	Jun	Jul	Aug	Sep	Oct	Nov	Dec	Jan	Feb	Mar	FYE	FYE	FYE	FYE	YTD
	C&C cases listed	19	16	15	9	11	16	21	25	19	33	22	25	20	20	27	24	24	37							73	119	176	231	152
	Struck off	4	1	5	4	4	3	5	9	5	11	7	6	0	4	9	2	10	10							11	26	37	64	35
mittee	Suspended	1	3	1	1	3	2	2	1	2	2	1	4	4	2	1	3	1	6							19	19	30	23	17
omu.	Conditions of practice	0	0	0	0	1	0	3	0	3	1	1	1	1	2	0	1	0	2							5	5	7	10	6
Se C	Caution	4	1	2	0	2	2	1	2	4	2	1	3	6	2	3	7	4	0							8	32	28	24	22
ten	No further action	0	3	0	0	1	1	0	2	0	0	0	0	2	0	1	1	3	3							4	6	4	7	10
educ	Not well founded	4	5	3	1	0	6	3	3	2	2	4	3	3	4	3	4	0	5								0	19	36	19
8	Adjourned/part heard	4	2	2	2	0	0	2	1	3	7	6	6	3	5	10	6	6	7							22	22	32	35	37
duct	Cancelled	2	1	0	1	0	1	5	1	0	7	1	2	0	0	0	0	0	4								0	24	21	4
ļ	Referred to Health	0	0	0	0	0	0	0	0	0	0	0	0	0	0	0	0	0	0							1	0	1	0	0
	Removed - consent						Not av	ailable						1	0	0	0	0	0											1
	CC cases to be heard	171	174	176	189	213	193	191	206	193	200	180	182	184	192	198	190	208	194							59	59	172	117	194

Page 12 contd part 2 Panel Hearings Decisions: Health and Investigating Hearings

		2008									2009												2010			2005/6	2006/7	2007/8	2008/9	09/10
		Apr	May	Jun	Jul	Aug	Sep	Oct	Nov	Dec	Jan	Feb	Mar	Apr	May	Jun	Jul	Aug	Sep	Oct	Nov	Dec	Jan	Feb	Mar	FYE	FYE	FYE	FYE	YTD
	Health cases listed	0	0	0	0	0	0	0	0	0	0	2	0	1	0	0	0	0	0							8	7	9	2	1
	Suspended	0	0	0	0	0	0	0	0	0	0	1	0	1	0	0	0	0	0							2	2	5	1	1
g	Conditions of practice	0	0	0	0	0	0	0	0	0	0	1	0	0	0	0	0	0	0							3	1	0	1	0
nitte	Caution	0	0	0	0	0	0	0	0	0	0	0	0	0	0	0	0	0	0							0	0	0	0	0
Committee	No further action	0	0	0	0	0	0	0	0	0	0	0	0	0	0	0	0	0	0							0	1	0	0	0
	Not well founded	0	0	0	0	0	1	0	0	0	0	0	0	0	0	0	0	0	0									1	1	0
Health	Adjourned/part heard	0	0	0	0	0	0	0	0	0	0	0	0	0	0	0	0	0	0							Not red	corded	1	0	0
=	Cancelled	0	0	0	0	0	0	0	0	0	0	0	0	0	0	0	0	0	0							Not let	Joiaca	2	0	0
	Referred to C&C	0	0	0	0	0	0	0	0	0	0	0	0	0	0	0	0	0	0									0	0	0
	Hith cases to be heard	5	5	5	6	6	5	5	6	7	5	5	5	6	7	8	8	8	8							7	7	4	5	8
	Removed													1	1	0	0	0	0											2
ting	Amended													0	0	0	0	0	0											0
estigating	Not well found													0	0	0	0	0	0											0
	Adjourned/part heard													0	0	0	0	0	0											0

		2008									2009												2010			2005/6	2006/7	2007/8	2008/9	09/10
		Apr	May	Jun	Jul	Aug	Sep	Oct	Nov	Dec	Jan	Feb	Mar	Apr	May	Jun	Jul	Aug	Sep	Oct	Nov	Dec	Jan	Feb	Mar	FYE	FYE	FYE	FYE	YTD
	Review cases listed	7	8	12	8	7	4	12	11	0	7	8	9	3	9	8	2	9	9								41	67	67	40
	Struck off	0	0	0	0	1	0	5	2	0	1	4	4	2	5	3	1	1	1									10	17	13
	Suspension continued	4	7	5	4	5	3	5	7	0	5	2	4	1	3	4	0	4	3									37	51	15
	Conditions continued	1	1	0	1	0	0	0	0	0	0	0	0	0	0	1	0	0	3									2	3	4
	Suspension revoked	0	0	0	0	0	1	0	2	0	1	0	1	0	0	0	0	3	0									2	5	3
rings	Suspension revoked																													
Review Hearings	conditions imposed	0	0	0	2	1	0	0	0	0	0	0	0	0	0	0	0	0	1							_		1	3	1
/iew	Suspension revoked																									l ot r				
	caution imposed	1	0	0	0	0	0	0	0	0	0	0	0	0	0	0	1	0	0							Not recorded		0	1	1
CCC and HC	Conditions revoked	0	0	0	0	0	0	1	0	0	0	1	0	0	1	0	0	1	1							ded		5	2	3
222	Conditions revoked suspension imposed	0	0	0	0	0	0	1	0	0	0	0	0	0	0	0	0	0	0									5	1	0
	Conditions revoked																													
	caution imposed	0	0	0	0	0	0	0	0	0	0	0	0	0	0	0	0	0	0									1	0	0
	Adjourned/part heard	1	0	0	1	0	0	0	0	0	0	1	0	0	0	0	0	0	0									3	3	0
	Cancelled Review cases to be													0	0	0	0	0	0											0
	Heard	92	93	90	91	90	89	90	92	93	93	92	90	92	90	91	94	89	97								69	90	90	94

Final hearings (CCC and HC) representation April 2009 - September 2009

Fitness to Practise Department

Representation

	Final Heari	ngs-CCC												
			Condition		No					Register			Vol	
		Suspende	s of		Further	Not Well		Referred		entry		Not	Removal	Adjourned/Pa
	Struck off	d	Practice	Caution	Action	Founded	NR	to Health	Removed	amended	Restored	restored	(Consent)	rt Heard
Represented self	11	3	0	7	1	4	0	0	0	0	0	0	0	10
Representative	2	6	7	20	5	19	0	0	0	0	0	0	0	24
None	25	12	0	2	2	1	0	0	2	0	0	0	1	2
Total	38	21	7	29	8	24	0	0	2	0	0	0	1	36

2009/10 YTD
36
83
47
166

The above table does not include cases that were postponed or cancelled

Profession	RS	Rep	None	% of rep	
Arts therapists	2	4	1	86	
Biomedical scientists	5	12	6	74	
Chiropodists & podiatrists	1	5	1	86	
Clinical scientists	1	1	2	50	
Dietitians	0	2	0	0	
Occupational therapists	5	13	8	69	
ODPs	4	2	6	50	
Orthoptists	0	1	0	0	
Paramedics	7	16	16	59	
Physiotherapists	4	14	7	72	
Practitioner psychologists	0	0	0	0	
Prosthetists & orthotists	0	0	0	0	
Radiographers	6	7	5	72	
SLTs	1	8	0	100	

RS = Represented self

Rep = Represented

% of rep = percentage of representation

	Final Heari	ngs		_		•							
	Struck off	Suspended	Conditions of Practice			Not Well Founded		Referred to Health		Register entry amended	Restored	Not restored	Vol Removal (Consent)
Arts therapists	2	0	0	0	2	1	0	0	0	0	0	0	0
Biomedical scientists	2	3	3	2	1	1	0	0	1	0	0	0	0
Chiropodists & podiatrists	0	1	1	2	0	3	0	0	0	0	0	0	0
Clinical scientists	2	0	0	0	0	1	0	0	0	0	0	0	0
Dietitians	0	0	0	0	0	0	0	0	0	0	0	0	0
Occupational therapists	4	2	0	4	1	4	0	0	1	0	0	0	0
ODPs	6	3	0	1	3	5	0	0	0	0	0	0	0
Orthoptists	0	1	0	2	1	0	0	0	0	0	0	0	0
Paramedics	11	3	1	10	0	1	0	0	0	0	0	0	0
Physiotherapists	4	5	2	4	0	6	0	0	0	0	0	0	0
Practitioner psychologists	0	0	0	0	0	0	0	0	0	0	0	0	0
Prosthetists & orthotists	0	0	0	0	0	0	0	0	0	0	0	0	0
Radiographers	0	3	0	2	0	2	0	0	0	0	0	0	1
SLTs	0	0	0	1	0	2	0	0	0	0	0	0	0
Total 2009/10 YTD	31	21	7	28	8	26	0	0	2	0	0	0	1
Total 2008/2009 FYE	67	25	12	24	4	39	0	0			0	0	
Total 2007/2008 FYE	37	35	5	30	23	24	0	0			0	0	
Total 2006/2007 FYE	24	19	5	25	6	15	1	2			0	0	
Total 2005/2006 FYE	9	20	6	9	3	1	6	3			0	0	

The above table relates to registrants not cases.

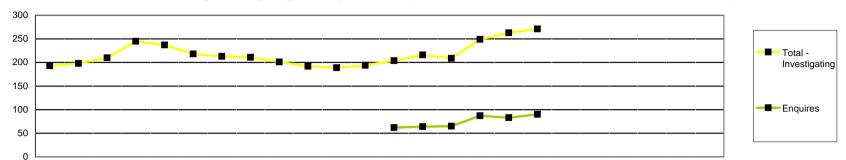
	Review He	arings								
	Struck off	Suspension	Suspension revoked				Conditions revoked	Conditions revoked caution imposed	Conditions revoked suspension imposed	Adjourned/P art Heard
Arts therapists	0	0	0	0	0	0	0	0	0	0
Biomedical scientists	0	3	0	0	0	0	1	0	0	0
Chiropodists & podiatrists	1	1	0	0	0	0	0	2	0	0
Clinical scientists	0	0	0	0	0	0	0	0	0	0
Dietitians	0	1	0	0	0	0	0	0	0	0
Occupational therapists	1	4	1	0	0	0	0	0	0	0
ODPs	3	0	0	0	0	0	0	0	0	0
Orthoptists	0	1	1	0	0	0	0	0	0	0
Paramedics	3	0	1	0	0	0	0	0	0	0
Physiotherapists	6	3	0	0	1	1	1	0	0	0
Practitioner psychologists	0	0	0	0	0	3	1	0	0	0
Prosthetists & orthotists	0	1	0	0	0	0	0	0	0	0
Radiographers	0	1	0	0	0	0	0	0	0	0
SLTs	0	0	0	0	0	0	0	0	0	0
Total 2009/10 YTD	14	15	3	0	1	4	3	2	0	0
Total 2008/2009YTD	16	51	8	2	3	3	1			3
Total 2007/2008 FYE	8	25	2	0	0	3	0			4
Total 2006/2007 FYE					Not a	vailable				
Total 2005/2006 FYE					Not a	vailable				

2009-10 Sept F2P figures Page 14

Health Professions Council Cases

Cases Pending: Investigating Panel April 2008 - May 2010

Fitness to Practise Department

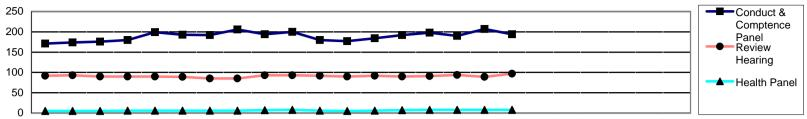


	2008									2009												2010			2005/6	2006/7	2007/8	2008/9	09/10
	Apr	May	Jun	Jul	Aug	Sep	Oct	Nov	Dec	Jan	Feb	Mar	Apr	May	Jun	Jul	Aug	Sep	Oct	Nov	Dec	Jan	Feb	Mar	FYE	FYE	FYE	FYE	YTD
Enquires																													
Arts therapists													0	0	0	0	1	0											0
Biomedical scientists													2	2	3	2	5	8											8
Chiropodists & podiatrists													4	4	2	5	4	6											6
Clinical scientists													1	1	1	1	1	0											0
Dietitians													6	6	5	5	1	2											2
Occupational therapists													10	15	15	10	11	8											8
ODPs					١	Not ava	ailable						12	8	8	8	7	8											8
Orthoptists													0	0	0	0	0	0											0
Paramedics													11	13	13	15	15	18											18
Physiotherapists													12	11	12	9	7	11											11
Practitioner psychologists*													N/A	N/A	0	26	24	20											20
Prosthetists & orthotists													1	0	1	0	0	0											0
Radiographers													2	3	3	3	2	4											4
SLTs													1	1	2	3	5	5											5
Total - Enquiries													62	64	65	87	83	90											90
Investigating Panel																													
Arts therapists	1	3	6	8	7	6	2	0	0	0	0	1	1	1	1	3	2	4							2	3	1	1	4
Biomedical scientists	11	12	16	26	27	27	20	17	16	17	13	14	11	10	10	12	10	11							5	10	13	14	11
Chiropodists & podiatrists	17	17	19	27	28	29	34	36	34	28	26	27	25	26	28	28	29	25							24	26	18	27	25
Clinical scientists	2	3	2	3	4	5	4	4	4	4	4	4	4	4	3	3	3	4							3	4	3	4	4
Dietitians	4	2	3	3	2	1	0	0	0	0	0	0	1	1	2	3	7	5							1	3	4	0	5
Occupational therapists	28	23	25	23	26	21	27	30	29	26	27	29	33	33	29	34	33	40							14	19	22	29	
ODPs	16	18	20	23	25	22	24	24	23	24	22	26	27	29	20	16	14	13							14	15	18	26	13
Orthoptists	1	1	1	1	0	0	0	0	0	0	0	0	0	0	0	0	0	0							0	1	1	0	0
Paramedics	36	42	43	40	38	41	42	40	34	37	38	35	37	44	50	65	63	57							19	47	40		57
Physiotherapists	40	44	43	52	50	40	37	35	37	33	33	39	46	47	45	43	46	49							50	55	43	39	49
Practitioner psychologists*															0	19	30	36											36
Prosthetists & orthotists	2	2	3	2	2	2	2	1	1	1	2	2	2	2	2	2	2	4							2	3	2	2	4
Radiographers	19	16	15	22	17	15	13	17	16	17	18	12	13	14	13	15	16	13							18	32	17	12	13
SLTs	16	15	14	15	11	9	8	7	7	5	6	5	4	5	6	6	8	10							6	10	16	5	10
Total - Investigating	193	198	210	245	237	218	213	211	201	192	189	194	204	216	209	249	263	271							158	228	198	194	271

^{*} Practitioner psychologists section of register opened 1st July 2009

2009-10 Sept F2P figures 15

Health Professions Council Cases Pending: Conduct and Competence, Health April 2008 - March 2010



0	_	_	_		_	_	_	_			_	_		_	_	_														
	2008									2009												2010			200				2008/9	09/10
	Apr	May	Jun	Jul	Aug	Sep	Oct	Nov	Dec	Jan	Feb	Mar	Apr	May	Jun	Jul	Aug	Sep	Oct	Nov	Dec	Jan	Feb	Mar	FY	Έ	FYE	FYE	FYE	YTD
Conduct & Comptence Panel																														
Arts therapists	8	8	8	8	9	9	5	6	7	7	7	11	12	13	6	6	7	3								0	1	8	11	3
Biomedical scientists	9	9	10	12	12	13	15	16	14	18	17	12	15	16	16	13	14	11								7	9	7	12	11
Chiropodists & podiatrists	9	11	11	11	13	14	11	14	16	17	17	15	16	15	17	18	18	17								13	12	12	15	17
Clinical scientists	5	5	6	6	7	7	7	6	6	6	4	4	4	4	3	3	3	3								1	0	3	4	3
Dietitians	4	4	3	3	3	4	5	5	4	4	2	2	2	2	2	2	2	3								3	1	4	2	3
Occupational therapists	17	17	16	19	18	19	17	18	17	21	22	25	26	27	26	27	27	22								12	19	19	25	22
ODPs	19	20	19	18	19	16	16	15	16	20	19	15	19	22	25	25	23	22								8	9	18		
Orthoptists	0	0	0	0	1	1	1	1	1	1	1	1	1	1	1	0	1	0								0	0	0		0
Paramedics	44	43	42	46	47	42	45	49	46	43	40	40	40	40	43	46	47	48								29	40	45		_
Physiotherapists	28	29	34	31	35		34	38	35	35	28	30		30	34	27	32	30								14	16	28		
Practitioner psychologists*				- 01	- 00	0-1		- 00	- 00	- 00		- 00		- 00	$\overline{}$	0	10	7							-	-	10			7
Prosthetists & orthotists	0	0	0	0	0	0	0	1	1	1	1	1	1	1	1	1	1	1								4	0	0	1	1
Radiographers	24	22	20	19	26	24	24	24	18	17	14	13	11	14	16	16	17	22								7	14	23	13	22
SLTs	4	6	7	7	9	10	12	13	13	10	8	8	8	7	8	6	5	5								7	3	4	8	5
Total - Conduct & Comptence	171	174	176	180	199				194	200	180	177	184	192	198	190	207	194							1	05	124	171	177	194
Health Panel																														
Arts therapists	0	0	0	0	0	0	0	0	0	0	0	0	0	0	0	0	0	0								0	0	0	0	0
Biomedical scientists	0	0	0	1	1	1	1	2	2	2	2	1	1	1	1	1	1	1								2	1	0		1
Chiropodists & podiatrists	0	0	0	0	0	0	0	0	0	0	0	0	1	1	1	1	1	1								0	0	0	_	1
Clinical scientists	0	0	0	0	0	0	0	0	0	0	0	0	0	0	0	0	0	0								0	0	0	_	0
Dietitians	0	0	0	0	0	0	0	0	0	0	0	0	0	0	0	0	0	0								0	0	0	_	0
Occupational therapists	1	1	1	1	1	1	1	1	1	1	1	1	1	0	0	0	0	1								2	2	0	1 1	1
ODPs	0	0	0	0	0	0	0	0	0	1	0	0	0	2	2	2	2	2								1	2	0	0	2
Orthoptists	1	1	1	1	1	1	0	0	0	0	0	0	ľ	0	0	0	0	0								0	0	1	0	0
Paramedics	0	0	0	0	0	0	0	0	0	0	0	0	0	1	1	1	1	1								0	1	0	1	1 1
Physiotherapists Practitioner psychologists*	0	0	0	0	0	0	1	1	1	1	1	1	1	1	1	J.	1	1							-		0	0	 -	1
Prosthetists & orthotists	0	0	0	0	0	0	0	0	0	0	0	0	0	0	0	0	0	0								0	0	0	n	0
Radiographers	2	2	2	2	2	2	2	1	2	2	1	1	1	1	1	1	1	0								1	0	2	_	0
SLTs	1	1	1	1	1	1	1	1	1	1	1	1	1	1	1	1	1	1								0	0	1	1	1
Total - Health	5	5	5	6	6	6	6	6	7	8	6	5	6	7	8	8	8	8								8	6	4	5	8

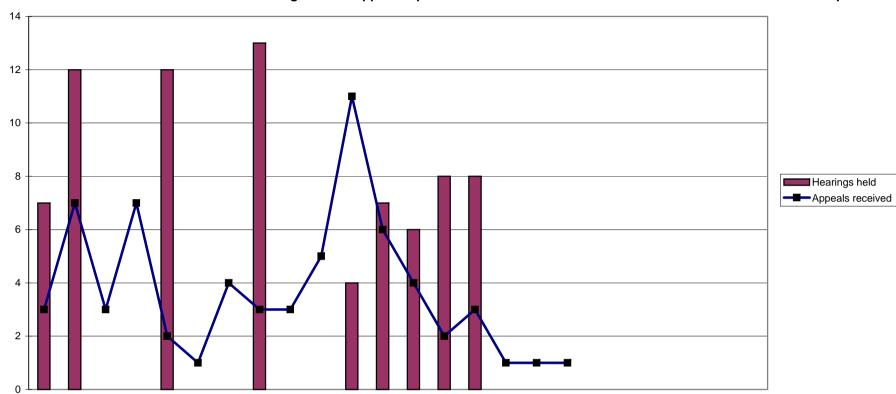
Page 16 contd Cases Pending: Review Hearings April 2008 - March 2010

	2008	1								2009												2010			20	05/6	2006/7	2007/8	2008/9	09/10
	Apr	May	Jun	Jul	Aug	Sep	Oct	Nov	Dec	Jan	Feb	Mar	Apr	May	Jun	Jul	Aug	Sep	Oct	Nov	Dec	Jan	Feb	Mar	F	FYE	FYE	FYE	FYE	YTD
Review Hearing																														
Arts therapists	0	0	0	0	0	0	0	0	0	0	0	0	0	0	0	0	0	0								0	0	0	0	0
Biomedical scientists	5	5	5	5	5	5	5	5	5	5	4	4	4	3	4	5	5	6								5	6	5	4	6
Chiropodists & podiatrists	5	5	4	4	4	4	3	3	3	4	4	5	5	6	6	5	5	5								3	5	5	5	5
Clinical scientists	2	2	2	2	2	2	2	2	2	2	2	2	2	2	2	2	2	2								1	2	2	2	2
Dietitians	2	2	3	3	3	3	3	3	3	3	3	3	3	3	3	3	3	3								2	4	2	3	3
Occupational therapists	20	21	19	19	18	19	19	19	19	17	17	16	16	15	16	17	16	17								5	10	20	16	17
ODPs	3	3	3	3	4	4	4	5	4	4	4	6	7	8	8	7	6	6								1	2	3	6	6
Orthoptists	0	0	0	0	0	0	0	0	0	0	0	0	0	0	0	0	0	0								0	0	0	0	0
Paramedics	15	15	14	13	14	14	10	10	12	12	12	12	13	11	11	11	9	11								4	9	15	12	11
Physiotherapists	30	30	29	29	29	26	27	25	28	29	28	27	27	27	24	27	26	25								18	23	30	27	25
Practitioner psychologists*																0	0	3												3
Prosthetists & orthotists	1	1	1	1	1	1	1	1	1	1	1	1	1	1	1	1	1	1								0	1	1	1	1
Radiographers	4	4	5	6	5	5	6	7	11	11	11	10	10	10	12	12	12	14								2	3	3	10	14
SLTs	5	5	5	5	5	6	5	5	5	5	6	4	4	4	4	4	4	4								3	4	4	4	4
Total - Review hearing	92	93	90	90	90	89	85	85	93	93	92	90	92	90	91	94	89	97	<u> </u>	·						44	69	90	90	97

^{*} Practitioner psychologists section of register opened 1st July 2009

Registration Appeals April 2008 - March 2010

Fitness to Practise Department

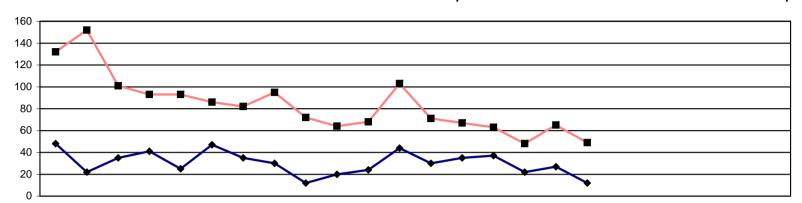


	2008									2009												2010		
	Apr	May	Jun	Jul	Aug	Sep	Oct	Nov	Dec	Jan	Feb	Mar	Apr	May	Jun	Jul	Aug	Sep	Oct	Nov	Dec	Jan	Feb	Mar
Appeals received	3	7	3	7	2	1	4	3	3	5	11	6	4	2	3	1	1	1						
Reviewed	7	12	0	0	12	0	0	13	0	0	4	7	8	9	8	0	0	0						
Hearings held	7	12	0	0	12	0	0	13	0	0	4	7	6	8	8	0	0	0						
Adjourned/postponed	1	3	0	0	3	0	0	0	0	0	2	0	2	1	0	0	0	0						
Withdrawn	0	1	0	0	0	1	0	0	0	0	0	0	0	0	0	0	0	0						
Allowed	4	2	0	0	5	0	0	6	0	0	2	4	1	5	1	0	0	0						
Dismissed	2	4	0	0	2	0	0	5	0	0	2	2	0	1	3	0	0	0						
Substitute decision	0	0	0	0	0	0	0	0	0	0	0	0	0	0	1	0	0	0						
Remit to ETC	0	2	0	0	2	0	0	2	0	0	0	1	5	2	3	0	0	0						
Current active cases	20	20	23	24	19	19	23	13	16	21	28	29	22	16	7	9	10	11		•				

2005/6 FYE	2006/7 FYE	2007/8 FYE	2008/9 FYE	09/10 YTD
91	104	41	55	12
266	90	65	55	25
266	90	65	55	22
19	20	10	9	3
13	16	15	2	0
128	33	29	23	7
88	29	31	17	4
0	0	0	0	1
31	6	4	7	10

2009-10 Sept F2P figures Page 17

Protection of Title April 2008 - March 2010





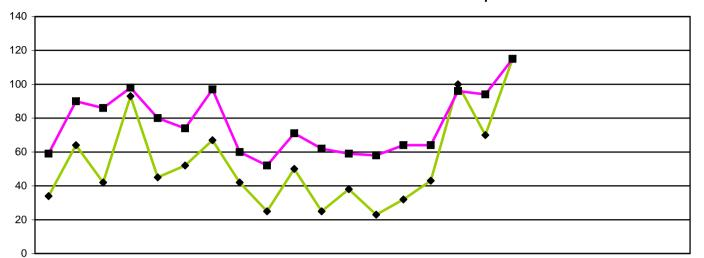
	2008									2009												2010		
	Apr	May	Jun	Jul	Aug	Sep	Oct	Nov	Dec	Jan	Feb	Mar	Apr	May	Jun	Jul	Aug	Sep	Oct	Nov	Dec	Jan	Feb	Mar
Public	10	1	4	15	9	4	0	2	2	2	1	6	0	1	13	3	2	2						
Police	5	5	3	4	0	8	4	7	2	3	1	2	3	2	4	3	4	3						
HPC	0	0	0	0	0	0	0	1	0	0	1	1	0	0	0	0	0	0						
Anonymous	5	2	4	6	2	6	9	0	0	3	4	6	2	2	4	1	4	2						
Professional	28	14	24	16	14	29	22	20	8	12	17	29	25	29	16	15	16	5						
Total received	48	22	35	41	25	47	35	30	12	20	24	44	30	35	37	22	27	12						
Visits	0	0	0	0	0	0	0	0	1	0	0	0	0	1	1	0	1	0						
Open cases	132	152	101	93	93	86	82	95	72	64	68	103	71	67	63	48	65	49						

2005/6	2006/7	2007/8	2008/9	09/10			
FYE	FYE	FYE	FYE	YTD			
53	21	42	56	21			
31	38	27	44	19			
10	10	6	3	0			
50	78	38	47	15			
225	137	103	233	106			
369	284	216	383	161			
			3	3			

Health and Character Declarations April 2008 - March 2010

Fitness to Practise Department

Total received
Open cases



		2008									2009												2010			2005/6	2006/7	2007/8	2008/9	09/10
		Apr	May	Jun	Jul	Aug	Sep	Oct	Nov	Dec	Jan	Feb	Mar	Apr	May	Jun	Jul	Aug	Sep	Oct	Nov	Dec	Jan	Feb	Mar	FYE	FYE	FYE	FYE	YTD
	Renewal	4	14	9	8	2	0	4	2	0	0	0	0	0	1	11	9	14	54							36	27	81	43	89
/ed	Readmission	7	14	15	6	5	8	5	7	9	6	3	9	2	5	3	6	5	5							33	40	34	94	26
cej.	Admission	7	12	8	46	25	30	42	15	10	27	10	16	10	10	15	60	37	36							165	150	158	248	168
Re	Self referral	16	24	10	33	13	14	16	18	6	17	12	13	11	16	14	25	14	20							54	86	158	192	100
	Total received	34	64	42	93	45	52	67	42	25	50	25	38	23	32	43	100	70	115							288	303	431	577	383
	Considered by panel	18	34	24	39	40	49	38	55	23	21	35	23	16	21	23	37	52	30							n/a	n/a	256	399	179
	Referred to FTP	0	15	2	2	1	5	4	2	3	1	4	2	2	2	5	6	6	1							n/a	n/a	37	41	22
	Admisison rejected Readmission	0	0	0	0	1	1	0	1	1	0	2	0	0	1	0	0	0	0							n/a	n/a	2	6	1
	rejected	0	0	0	1	0	1	0	1	3	0	1	1	0	3	0	0	0	0							n/a	n/a	3	8	3
	Renewal rejected	0	0	0	0	0	1	1	0	0	0	0	0	0	0	0	0	0	0							n/a	n/a	0	2	0
	Not referred to FTP	5	9	4	7	9	5	12	8	4	5	6	8	2	6	4	5	3	4							n/a	n/a	34	82	24
pə.	Admission accepted Readmission	10	4	7	25	26	31	19	36	11	10	18	7	10	7	11	24	37	22							n/a	n/a	150	204	111
nsidered	accepted	3	6	10	2	2	5	2	7	1	5	3	5	2	2	2	2	6	2							n/a	n/a	19	51	16
S	Renewal accepted	0	0	1	2	1	0	0	0	0	0	1	0	0	0	1	0	0	1							n/a	n/a	1	5	2
	Closed before panel													6	6	16	28	10	15											81
	Open cases	59	90	86	98	80	74	97	60	52	71	62	59	58	64	64	96	94	115							n/a	n/a	75	75	115