

Finance and Resources Committee 15 March 2012

Registrant numbers forecast

Executive summary and recommendations

Introduction

The registrant numbers forecast looks to provide information around changes to numbers of registrants over time. Information around assumptions has been included for each section where appropriate after discussion with members of Executive Management Team, Cross Directorate Team and then the Chief Executive. Please note that the Budget 2011-2012 columns will be updated in early April 2012, based on 2011-12 year end data.

This report does not directly calculate income. Income is based around the registrant numbers forecast and any significant Department of Health grant, such as might be obtained around the project to transfer regulatory functions from the General Social Care Council. Income is reflected in the Five Year Plan.

Decision

The Committee is asked to discuss the registrant numbers forecast.

Background information

Registrant numbers forecast 2012-1017

Resource implications

None.

Financial implications

None.

Appendices Registrant numbers forecast 2012-2017

Date of paper 5 March 2012.

Registrant Numbers Forecast 2012-2017

Marc Seale, Chief Executive & Registrar

24 February 2012



Contents

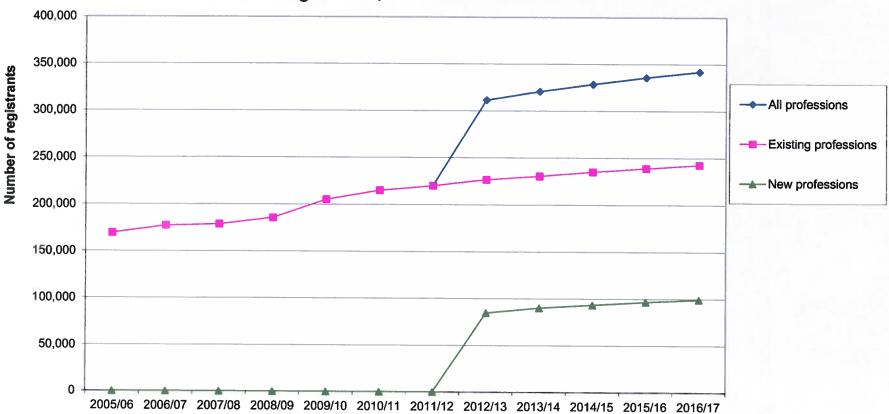
Key assumptions	3
Number of registrants	4
New professions	6
New registrations - UK route	8
New registrations - International route	10
New registrations - Grandparenting route	12
Lapsed	16
Readmissions	18
Lapsed registrants less readmissions	20
Alekanistiana	
Abbreviations	22

General Government changes time scale for new profession acquisition, merges regulators etc. Current government does not intend to extend statutory regulation Does not include any voluntary registers because HPC has not yet agreed policies. Renewal rate improves with full use of on-line renewals, only 5% lapsing every two years. Intermediate lapsing continues at same rate. With fewer end of cycle lapses, fewer readmissions will occur. 84,000 Social Workers transfer from GSCC on August 1st 2012, after new legislation is passed in May 2012 Public Health Specialists will be added in 2015/6 following a government announcement in early 2012 Herbal Practitioners are being added to the model although the exact model of regulation (licensing) is yet to be determined UK Graduates UK graduate numbers go down by as much as 14% when 2009-10 programmes complete 3 year courses. Also 4% fall each year currently in place. This will result in a progressive decrease in numbers through the UK route for an as yet undefined period from 2 years forward. International route registrations

Continuous decrease down to 750, 500, 250 registrations per year over the next few years down to a small ongoing number.

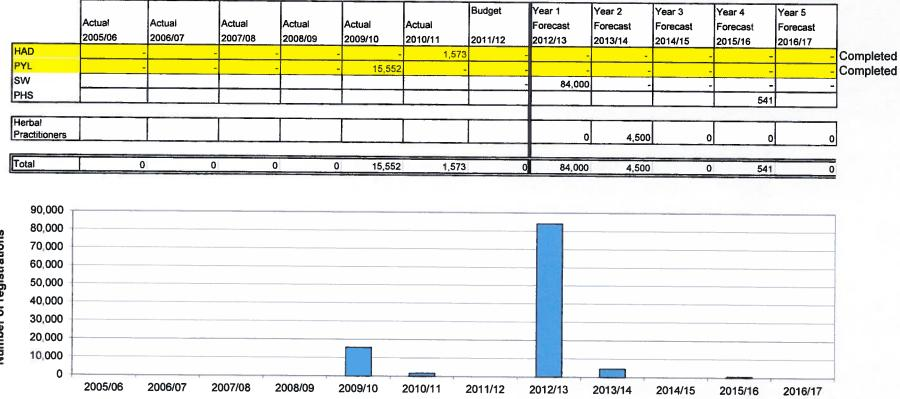
Number of registrants

								Budget	Year 1	Year 2	Year 3	Year 4	Year 5
		Actual	Actual	Actual	Actual	Actual	Actual		Forecast	Forecast	Forecast	Forecast	Forecast
		2005/06	2006/07	2007/08	2008/09	2009/10	2010/11	2011/12	2012/13	2013/14	2014/15	2015/16	2016/17
	AS	2,309	2,332	2,509	2,576	2,785	2,899	3,103	3,271	3,427	3,548	3,703	3,803
	BS	21,322	22,510	21,560	22,381	21,894	22,627	22,753	23,268	23,467	23,801	23,921	24,189
- 1	СН	12,799	12,657	13,055	12,581	12,897	12,734	12,972	13,092	13,253	13,298	13,429	13,446
, İ	CS	3,999	4,241	4,183	4,405	4,444	4,621	4,702	4,861	4,949	5,063	5,129	5,226
•••	DT	6,260	6,267	6,663	6,700	7,160	7,322	7,701	7,985	8,251	8,431	8,654	8,794
	HAD	-	-	-		-	1,587	1,676	1,712	1,800	1,837	1,955	2,061
1	от	26,855	28,756	28,107	30,122	30,351	32,126	32,817	34,031	34,713	35,570	36,088	36,811
2	ODP	8,538	8,801	9,458	9,587	10,085	10,313	10,773	11,122	11,469	11,705	12,005	12,194
- 1	OR	1,234	1,291	1,239	1,278	1,260	1,303	1,308	1,337	1,350	1,372	1,381	1,398
D	PA	12,343	13,183	13,703	15,019	15,766	16,782	17,352	18,202	18,752	19,394	19,846	20,404
	PH	40,005	40,587	42,490	42,676	44,651	45,002	46,568	47,603	48,636	49,196	50,034	50,418
i	PO	816	855	832	877	869	901	907	929	939	955	962	975
	PYL	-	-	-	•	15,583	17,165	17,126	17,544	17,165	17,560	17,800	18,087
	RA	22,164	24,278	23,541	25,318	25,195	26,615	27,005	27,840	28,265	28,841	29,149	29,629
l	SL	10,725	11,472	11,375	12,169	12,371	13,086	13,415	13,954	14,268	14,652	14,894	15,219
	Total	169,369	177,230	178,715	185,689	205,311	215,083	220,179	226,751	230,703	235,222	238,949	242,652
[SocWok								84,700	85,400	88,400	91,400	94,100
[Herbal Practit	ioners								4,610	4,840	4,661	4,588
[PHS											541	532
Ē	Total New								84,700	90,010	93,240	96,602	99,220
	Grand total	169,369	177,230	178,715	185,689	205,311	215,083	220,179	311,451	320,713	328,461	335,551	341,872



Number of registrants, current and forecast

New professions

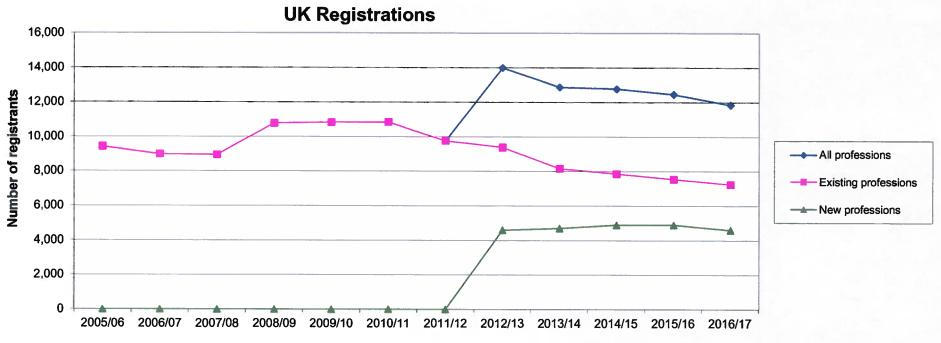


Number of registrations

- 84,000 social workers transfer to HPC registration from GSCC August 1st 2012
 Public health specialists to be regulated by 2015
- 4,500 Practitioners of herbal medicine, traditional chinese medicine and other traditional medicine systems from voluntary registers (estimate) by April 2013 HPC latest. May start end 2012.

New registrations - UK route

1	AS	Actual 2005/06 213	Actual 2006/07 211	Actual 2007/08 169	Actual 2008/09 215	Actual 2009/10 208	Actual 2010/11 248	Budget 2011/12 238	Year 1 Forecast 2012/13 229	Year 2 Forecast 2013/14 197	Year 3 Forecast 2014/15 189	Year 4 Forecast 2015/16 181	Year 5 Forecast 2016/17
	BS	905		677	770				737				174
	СН	382	352	403	430	388	406		374	634 322	609 309	584	561
	CS	151	157	167	275		228	219	210	181	173	297 167	285
2	DT	358	355	364	434	428	442	424	407	350	336	323	160 310
ē	HAD		000	-	+04	420	73		140	140	140	134	129
<u> </u>	от	1,574	1,513	1,557	1,867	1,724	1,660		1,530	1,316	1,263	1,213	1,164
5	ODP	695	715	580	604	498	611	587	563	484	465	446	428
칠	OR	32	45	44	53	45	49		45	39	-403	36	34
Existing	PA	1.233	841	901	1,505	1,127	1,148		1,058	910	873	839	805
ISE I	РН	2,086	2,266	2,282	2,446	2,170	1,947	1,869	1,000	1,543	1,481	1,422	1,365
Щ.	PO	41	36	34	48	35	36		33	29	27	26	25
- 1	PYL	-	-	-	-	1.225	1,274	500	500	500	500	480	461
	RA	995	1,093	1,110	1,316	1,221	1,193	1,145	1,099	946	908	871	837
	SL	754	647	658	807	757	723	694	666	573	550	528	507
	Total	9,419	8,983	8,946	10,770	10,826	10,838	9,751	9,387	8,162	7,861	7,547	7,245
[SocWok								4,600	4,600	4,800	4,800	4,500
[Herbal Practi	tioners							-	100	100	100	100
[PHS											-	0
	Total New	0	0	0	0	0	0	0	4,600	4,700	4,900	4,900	4,600
	Grand total	9,419	8,983	8,946	10,770	10,826	10,838	9,751	13,987	12,862	12,761	12,447	11,845



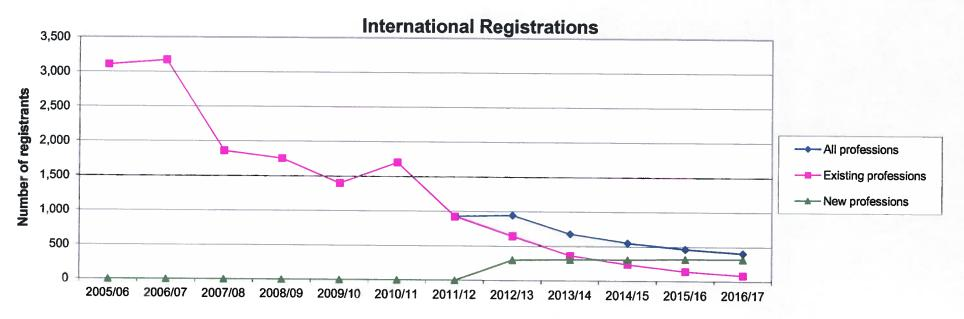
Key assumptions

-

- Assumed social worker new graduate numbers based on GSCC enrolment and completion figures for years 1-4.
- Anticipate change in social worker new graduate numbers for year 5 based on current economic climate
- Herbal medicine estimate up to 100 new per year initially in model

New registrations - International route

	Actual 2005/06				Actual 2009/10	Actual	Budget 2011/12	Year 1 Forecast 2012/13	Year 2 Forecast 2013/14	Year 3 Forecast 2014/15	Year 4 Forecast 2015/16	Year 5 Forecast 2016/17
AS	3	6	8	6	4	15	2	1	1	0	0	
BS	417	439	231	236	170	202	94	62	31	19	11	
СН	25	37	39	27	14	18	8	5	3	2	1	
cs	26	35	30	28	22	25	12	8	4	2		
DT	93	138	94	97	84	88	46	30	15			
HAD	-	-	-	-	-	5	10	10	10	10	6	
от	615	509	302	283	258	289	142	94	47	28	17	
ODP	6	7	5	2	4	3	2	2	1	1	0	
OR	3	3	4	3	- 1	1	1	0	1	1	1	
PA	6	16	14	22	24	25	13	9	4	3	2	
PH	1,193	985	567	608	472	501	260	171	86	51	31	
PO	6	4	6	3	1	6	1	0	0	0	0	
PYL	-	-	-	-	37	127	165	138	110	83	50	
RA	496	820	428	336	200	270	110	73	36	22	13	
SL	218	173	134	105	110	130	61	40	20	12	7	
Total	3,107	3,172	1,862	1,756	1,401	1,705	925	643	369	242	145	
SocWok								300	300	300	300	
Herbal Practiti	ioners								10	10	10	
PHS											10	
Total New	0	0	0	0	0	0	0	300	310	310	320	
Grand total	3,107	3,172	1,862	1,756	1,401	1,705	925	943	679	552	465	

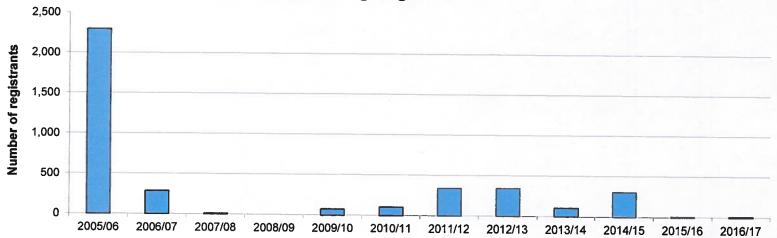


- Existing professions: estimate 750 Year 2, 500 Year 3, 250 year 4, and 150 thereafter (international registrations from 2011/12 to 2014/15).
- 10 international registrations per year for hearing aid dispensers
- Figures for psychologists is an average figure based on information from the BPS and a 90% success rate for applications.
- SocWok assume initially low take up due to poor employment opps initially 50 per year
- Public health specialists international route quantities unknown
- Herbal Practitioners, 10 per year initially

New registrations - Grandparenting route

		Actual 2005/06		Actual 2007/08	Actual 2008/09	Actual 2009/10	Actual 2010/11	Budget 2011/12	Year 1 Forecast 2012/13	Year 2 Forecast 2013/14	Year 3 Forecast 2014/15	Year 4 Forecast 2015/16	Year 5 Forecast 2016/17
	AS	35	5			-			-		-		-
	BS	148	18	2		-	-				-		-
	СН	1,476	111	1					-		-		-
	CS	318	78	2	2	-					-		-
Existing professions	DT	1	0						-		-		-
Sic	HAD	-	-						-				-
es	от	3	0								-		-
ē	ODP	10	18								-		-
d C	OR	0	0										-
lin	PA	115	20	2	_								-
cist	РН	178	33	-2			-						-
Ω	PO	1	0				12 11 - 1 -				-		-
	PYL	-	-			- 69	96	337	338		-		-
	RA	1	0			=					-		-
	SL	9	0				-		-	-			-
[Total	2,295	283	9		69	96	337	338	0	0		
	SocWok				-			0	0	<u> </u>	-	-	
	Herbal Practit	ioners							0	100	300	-	-
	PHS				I	L						10	1
[Total New	0	0	0	C	0	0	0	0	100	300	1) 1(
[Grand total	2,295	283	9	C	69	96	337	338	100	300	1() 1(

Grandparenting Registrations



Grandparenting key assumptions

Psychologists

- 3 year grandparenting period.
- 1,500 applications during grandparenting.
- 90% success rate (1,350 succesful applications).
- 50% of successful applications received in the first two years and evenly distributed.
- 50% of successful applications received in the last year half of successful applicants registered in that year, half in the following financial year.
- These figures are estimated.

Social Workers

Profession already regulated - therefore no grandparenting

Public Health Specialists

Currently assumed very small quantity - no current data outside initial onboarding.

Herbal Practitioners

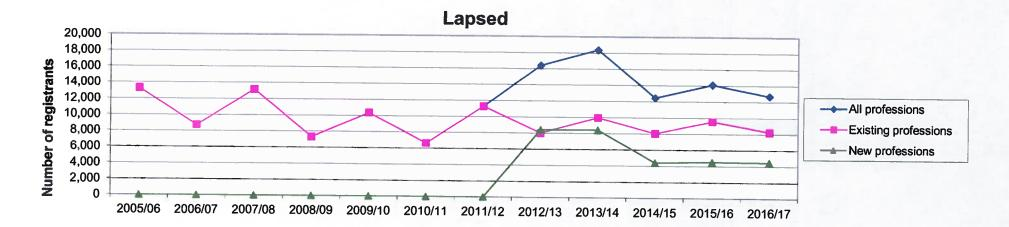
- 25% first year, 75% second year

This page left blank for detail on Herbal Practitioner license model when available

Lapsed

	AS	Actual 2005/06 27	Actual 2006/07 311		Actual 2008/09 151	Actual 2009/10	Actual 2010/11	Budget 2011/12	2012/13	2013/14	Year 3 Forecast 2014/15		Year 5 Forecast 2016/17
	BS	2,367	250			39				82	171	71	185
	СН	109		153	577	1,612	404	1,471	569	1,163	587	1,190	598
	CS	359	42	407	821 98	174 235	800	318		327	663	332	671
S	DT	46		68	90 401	<u>235</u> 92	80		118	243	124	253	128
<u>io</u>	HAD		034	00	401	92	445	183		200	413	211	433
SSO	OT	3,531	346	3,246	744	-	67	82	172	88	184	46	98
professions	ODP	106	1,148	97	553	2,232	431	2,088	820	1,702	868	1,778	902
a	OR	192	13		32	138	645	258		278	573	293	600
Existing	PA	1,797	77	1,084	32	87	16		33	67	34	69	35
sti	PH	1,018	4,249	1,084	2,637	572	214	1,091	434	910	469	970	496
X	PO	110	9	1,138		958	2,686	1,125		1,190	2,432	1,230	2,502
	PYL		3	112	22	50 1,541	14 87	59	23	46	23	48	24
	RA	2,386	262	3,044	642	1,541		1,542	769	1,578	429	878	445
	SL	1,234	158	1,133	296	771	339	1,730	675	1,392	707	1,442	729
			100	1,100	290		207	851	335	698	357	733	372
	Total	13,282	8,731	13,157	7,312	10,353	6,644	11,254	8,003	9,963	8,032	9,543	8,218
l	SocWok								8,400	8,400	4,200	4,200	4,200
[Herbal Practil	ioners]				0	0	231	339	233
[PHS												54
	Total New	0	0	0	0	0	0	0	8,400	8,400	4,431	4,539	4,487
	Grand total	13,282	8,731	13,157	7,312	10,353	6,644	11,254	16,403	18,363	12,463	14,082	12,705

Assume PYL profession follows usual lapsing pattern after Year 3 Assume SocWok profession follows usual lapsing pattern after Year 3 Assume Herbal Practitioners initially higher lapsing rate



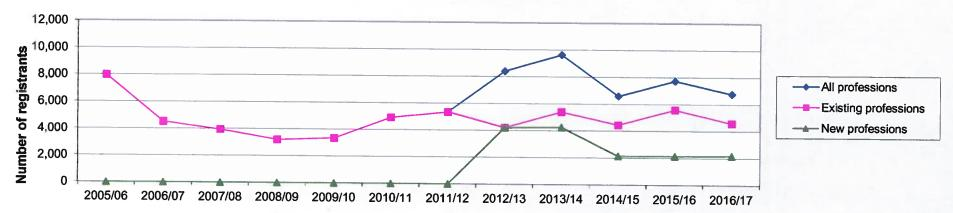
- Renewal years are shown in grey.
- Lapsed figures include voluntary removal, deceased registrants and struck-off registrants.
- 1.5% of professions lapse in years where they are not in renewal; 3.81% of professions lapse in years where they are in renewal.
- 5% of new professions lapse in years where they are not in renewal; 10% of new professions lapse in years where they are in renewal.
- Lapsing figures include 1% to account for retiring registrants and CPD audit triggered lapsing.
- Estimate used for the first year for new profesions and then calculated in line with formula above.
- Lapsing includes failure to renew; voluntary removal; removals via the FTP process; and deceased registrants.
- No change in numbers lapsing owing to the introduction of online renewal in this period.
- Initally 10% lapsing in first cycle year SocWok

Herbal practitioners- Assume initial higher percentage lapsing due to no history of statutory requirement for registration/licensing

Readmissions

		Actual	Actual	Actual	Actual	Actual	Actual	Budget	Year 1 Forecast	Year 2 Forecast	Year 3 Forecast	Year 4 Forecast	Year 5 Forecast
		2005/06	2006/07	2007/08	2008/09	2009/10	2010/11	2011/12	2012/13	2013/14	2014/15	2015/16	2016/17
AS		115	123	58	70	21	193	36		41		44	
BS		1,091	259	585	231	434	45		284		293		29
СН		389	546	148	379	97		159	389	164	398	166	
CS		141	29	126	39	85	3	150	59		62		64
DT		133	225	97	185	50	452	92	231	100	248	105	
HAD	D		-	-	-	-	72	20				23	
		1,823	286	696	298	597	73	1,044	410		434	1,067	45
ODF	Ρ	343	672	156	255	77	593	129	323	139		146	
OR		117	22	48	13	25	1	42	16		17	41	1
PA PH PO		1,473	69	608	135	296	58	545	217	546	234	582	24
PH		908	1,639	585	1,217	339	2,514	563	1,397	595	1,459	615	1,501
and the second s		59	11	48	9	17	1	29	11	28	12	29	12
PYL		-	-		-	560	44	501	212	589	241	589	24
RA		728	529	568	257	501	57	865	338	835	353	865	364
SL		653	108	219	119	241	12	425	168	419	178	440	186
Tota	ai	7,973	4,518	3,942	3,207	3,339	4,909	5,337	4,207	5,385	4,447	5,578	4,589
Soc	Wok							0	4,200	4,200	2,100	2,100	2,100
Hert	bal Practitio	oners								50	50	50	50
												50	50
PHS	<u>,</u>												35
Tota	al	0	0	0	0	0	0	0	4,200	4,250	2,150	2,150	2,18
Gran	nd total	7,973	4,518	3,942	3,207	3,339	4,909	5,337	8,407	9,635	6,597	7,728	6,774

Readmissions

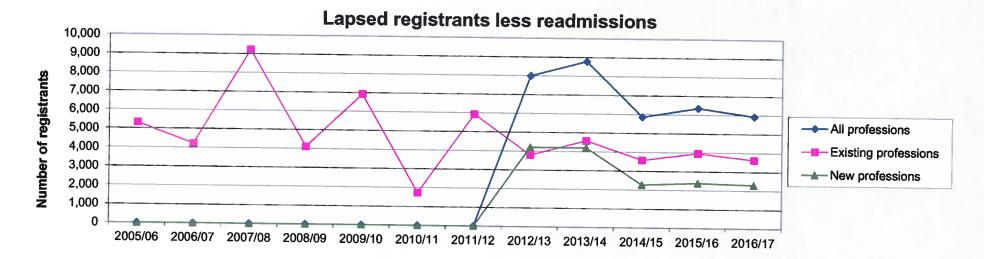


Key assumptions

- 0.75% of professions readmit in years where they are not in renewal; 1.9% of professions readmit in years where they are in renewal. This is based on previous data that indicates that 50% of those who lapse do not readmit.
- 0.25% added to readmissions figures to account for CPD audit triggered readmission.
- Estimate used for first year for new professions and then calculated using formula above.
- Assume 50% of lapsed SocWok rejoin register initially
- This model excludes those returning to practice

Lapsed registrants less readmissions

	005/06 -88 1,276			Actuai 2008/09	Actual	Actual	Budget	Year 1	Year 2	Year 3	Year 4	Year 5
AS BS CH	005/06 -88 1,276	2006/07	2007/08		notuai			Forecast	Tananat	F	-	I
AS BS CH	-88 1,276				2009/10		0014/40	1	Forecast			Forecast
BS CH	1,276	100	-6						2013/14		2015/16	2016/17
СН		-9		81 346	18				41	69	27	
		-9	5		<u>1,178</u>	359		284	465	293	476	299
	-280 218	13		442		9	159	259	164	265	166	269
	-87	469	281 29	59	150	77	150	59	97	62	101	64
HAD	-0/	409	-29	216	42	-7	92	154	100	165	105	173
OT	1,708	- 60	2,550		-	-5	61	113	63	113	23	27
DT HAD OT ODP	-237	476		446	1,635	358	1,044	410	681	434	711	451
OR	-237		-59	298	61	52	129	215	139	229	146	240
	324	-9 8	98	19	62	15		16	27	17	27	17
PH	110	2,610	476	203	276	156	545	217	364	234	388	248
	51	-2	573	1,420	619	172	563	931	595	973	615	1,001
PYL	51	-2	64	13	33	13	29	11	19	12	19	12
RA	1,658	-267	0.470	-	881	43	1,041	557	989	188	289	204
SL	581	-207	2,476 914	385	1,351	282	865	338	557	353	577	364
	501	50	914	177	530	195	425	168	279	178	293	186
Total	E 200	4.040	0.045									
liotai	5,309	4,213	9,215	4,105	6,914	1,735	5,917	3,796	4,579	3,585	3,965	3,629
								1 starter and the second	1200 14			
SocWok								4,200	4,200	2,100	2,100	2,100
	r									- Hannaharan -		
Herbal Practitione	ers								0	181	289	183
	T											
PHS	1.1.04 (S											19
Total			A CONTRACTOR					4,200	4,200	2,281	2,389	2,302
Grand total		1		1				7,996	8,779	5,866	6,354	5,931



Registrants who retire, emigrate, deceased registrants and others.

Abbreviations

Professions

10	
AS	Arts therapists
BS	Biomedical scientists
СН	Chiropodists and podiatrists
CS	Clinical scientists
DT	Dietitian
HAD	Hearing aid dispensers
HB	Herbal practitioners
ОТ	Occupational therapists
ODP	Operating department practitioners
OR	Orthoptists
PA	Paramedics
PH	Physiotherapists
PHS	Public Health Specialists
PO	Prosthetists and orthotists
PYL	Psychologists
RA	Radiographers
SL	Speech and language therapists
SocWok	Social Workers

Organisations

HESA	Higher Education Statistics Authority
CFWI	Council for Workforce Intelligence

Other

CPD Continuing Professional Development