

## Finance and Resources Committee

Fitness to Practise Case Model

Executive summary and recommendations

### Introduction

At its meeting in February 2008, the Finance and Resources Committee asked for the fitness to practise case model to be presented to the Committee at its March meeting. The model is attached and key assumptions are attached to this paper as an appendix.

#### **Decision**

The Committee is requested to note the document.

## **Background**

None

## **Resource implications**

Please see model

## **Financial implications**

The Fitness to Practise budget and resources for 2008-2009 are linked to the case model

## **Appendices**

Fitness to Practise case model

## Date of paper

27 February 2008

# Fitness to Practise Forecasting Information 2008-2009

# **Health Professions Council**

Forecasting Information	Number of Cases 2008-2009	2
	Workload Calculations 2008-2009	3
	Key Assumptions	4
	Employee Numbers	5
	Allegations Management	6
	Case to Answer Information	7
	Public Hearings Information	8

	Number of Cases 2008-2009	Excluding Psychologists	including Psychologists(Handover and New cases)
Allegations Management	Projected allegations to receive	446.40	• •
	Estimated carry over from pre ICP 2007-2008	272.50	
	Psychologists Handover Cases	740.6	55
	Total Allegations Managed 2008-2009	718.9	773.9
ICP Management	Estimated cases to be considered at ICP in 2008-2009	420.00	
	% ICP referral rate	0.625	
Post ICP Management	Projected case to answer for 2008-2009	262.5	
	PSY full hearing handover		20
	Carry of full cases from 2007-2008	165.75	
	Total cases	428.25	
	Total number of full cases to be heard	280.25	280.25
	Average days of hearings	1.56	1.56
	Adjourned/Part Heard	24	24
	Total days of hearings	461.19	461.19
Reviews	Review cases from 2007-2008	96	3
	Total number of reviews to be heard 2008-2009	48	3
	Average days per review	0.5	5
	Total days of reviews	24	
Consent	Consent Applications	48	
	Consent Applications per day	0.4	<u> </u>
	Total days of Consent Applications	19.2	2
Interim Orders	Interim Order Panels	60	)
	Average days per Interim Order	0.25	5
	Total days of Interim Orders	15	)
Totals	Total days of all Public Hearings	519.39	519.39
	Days of Investigating Panels	48	
	Days of Registration Appeals	15	
	Total All Hearings	582.39	
	· · · · · · · · · · · · · · · · · · ·	002.00	002.00

	Workload Calculations 2008-2009	Excluding Psychologists	Including Psychologists
Hearings Officers	Working Days per Hearings Officer	210	
	Lieu per year per Hearings Officer	17	•
	Days to Clerk per Hearings Officer	100	
	Hearings Officers required to clerk	5.19	
	Days to fix cases	93.00	
	Hearings Officers to fix case	6.26	
Case Managers	Work Load (Number of Cases)		
	Allegations Managed per year	718.90	773.90
	Post Case to Answer Work	428.25	
	Review Hearings presented	48.00	
	Interim Orders Presented	60.00	
	Consent Applications	48.00	
	Conviction Casess	9.81	
	Witness Assessments	24.00	
	Witness Statements	9.81	9.81
	Workload (Days of case)		
	Review Hearings presentation and preparation	48.00	
	Interim Orders presentation and preparation	30.00	
	Consent Applications presentation and preparation	24.00	
	Conviction Cases presentation and preparation	14.71	
	Witness Assessments	24.00	
	Witness Statements	14.71	
	Total	155.43	
	Working days per Case Manager	210	210
	Case Managers required for presentation and preparation wo	orl 1	1
	Carry Over of pre ICP cases 2007-2008	272.50	
	Cases to Panel per month	35.00	
	Increse in allocation of work per month(total)	24.91	
	Live Cases per month	297.41	
	Case Managers requred for allegations management	7.83	
	Total Case Managers required	8.83	9.88

## **Key Assumptions**

Case to Answer rate remains 62.5% of cases considered by Investigating Panels

35 cases considered each month by Investigating Panels

No Psychology cases to be considered by panels before the end of 2008-2009

Full Hearings to take 1.56 days to conclude

2 Adjournments/Part heard hearings per month

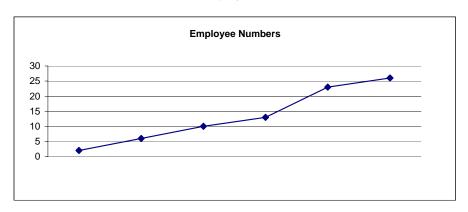
Disposal of Cases via consent to be used in 50% of review hearings

Case Managers able to manage 38 pre ICP cases per month

Hearings Officers to clerk 100 days per hearing each

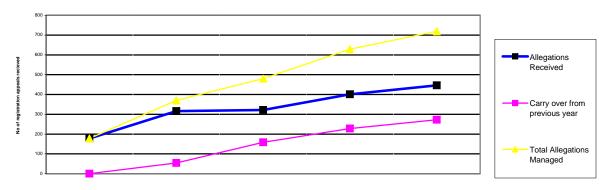
Final hearings awaiting hearing at the end of 2008-2009 to equal 148

## **Fitness to Practise Employee Numbers**



	Actual	Actual	Actual	Actual	Budget	Forecast
	2003/4	2004/2005	2005/6	2006/7	2007/08	2008/9
Director	1	1	1	1	1	1
PA	0	0	0	1	1	1
FTP Manager	0	0	0	1	1	1
Lead Case Manager	0	0	0	0	3	3
Case Manager	1	4	4	5	8	8
Hearings Manager	0	0	0	0	1	1
Hearings Officer	0	0	2	2	4	6
Case Officer	0	0	2	2	2	3
Team administrator	0	1	1	1	2	2
-	2	6	10	13	23	26

# **Allegation Management**



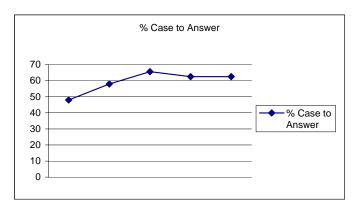
		Actual		Actual	Actual	Forecast	Forecast
		2004/2005		2005/6	2006/7	2007/2008	2008/9***
Number of registrants			160,513	169,369	177,230	180,000	186,000
Allegations Received			178	316	322	401	446.4
% of allegation recieved			0.11%	0.19%	0.18%	0.22%	0.24%
Carry over from previous year	n/a			54	158	228	272.5
Total Allegations Managed			178	370	480	629	718.9

<sup>\*</sup> Assumes receive 0.25% of complaints against total registrants

<sup>\*\*</sup> Increase due to change of standard of acceptance

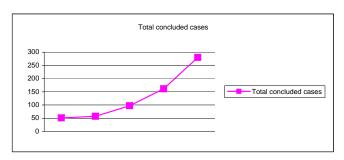
<sup>\*\*\*</sup>Excluding Psychologists

## **ICP Management and Post ICP**



	Actual	Actual	Actual	Forecast	Forecast
	2004/5	2005/6	2006/7	2007/8	2008/9
Number of cases considered at ICP	172.0	178.0	224.0	286.0	420.0
ICP case to answer rate %	48	58	65.6	62.5	62.5
Number of cases case to answered	82.0	104.0	147.0	178.8	262.5
Carry over of post ICP cases from previous year	n/a	66.0	113.0	148.0	166.0
Total post ICP case	n/a	170.0	260.0	327	429

## **Public Hearings Information**



	Actual	Actual	Actual	Forecast	Forecast
	2004/5	2005/6	2006/7	2007/8	2008/9
Total post ICP cases	n/a	170	260	327	429
Total concluded cases	51	57	97	161	280
Percentage of Post ICP concluded	n/a	33.53	37.31	49.24	65.27
Number of Review/Consent Cases*	11	26.00	42.00	68.00	96.00

<sup>\*</sup>Consent cases 2008/9 only