Operations Report to Finance & Resources Committee, 26 April 2007

Contents

| <u>Department</u> | <u>Page</u> |
|---|-------------|
| Registrations – Richard Houghton | 2 |
| Quality Management – Greg Ross-Sampson | 3 |
| Project management – Claire Phillips | 4 |
| Approvals & annual monitoring – Abigail Creighton | 7 |

Registrations – Richard Houghton

SUMMARY

This paper provides an update from the UK and International Registration Departments for the period March 2007.

1) OPERATIONAL PERFORMANCE

- a) Telephone Calls
- ii) UK Department During the period from the 1 March to 31 March 2007 the team received a total of 3715 telephone calls, 98% of which were answered. This is a 12% improvement on the same period last year. The team have again continued to improve the 'time to answer' (TTA) all calls, with the average TTA improving from 60 seconds for the same period last year to 21 seconds this year.
- ii) International Department During the period from the 1 March to 31 March 2007 the team received a total of 1105 telephone calls, 96% of which were answered. This is a 11% improvement on the same period last year. The team have maintained the TTA at 15 seconds.

b) Application Processing

i) **UK Department** – A total of 393 new applications were received during this period and 468 individuals were registered. Applications took on average three working days to process.

Applications for readmission were taking an average of two working days to process.

- **ii) International Department** A total of 235 new international applications were received in this period and 269 individuals were registered.
- c) Emails
- i) **UK Department** The team are receiving approximately 20/30 emails per day and are managing to respond to these immediately in most cases.

 i) International Department – The team are receiving approximately 30/40 emails per day and are responding to these within 48 hours of receipt.

c) Emails

- i) UK Department The team are receiving approximately 20/30 emails per day and are managing to respond to these immediately in most cases.
- ii) International Department The team are receiving approximately 30/40 emails per day and are responding to these within 48 hours of receipt.

d) Registration Renewal

There was no renewal activity during this period.

2) EMPLOYEE RESOURCE

Both teams are currently operating within their budgeted headcount with operational effectiveness improving.

During the period Huw Bevan left the International Registration Department and Kelly Taverner left the UK Registration Department. Deborah Dawkins and Adam Mawson were seconded into the vacant Team Leader positions within each department. Martin Kentish and David Waddle were appointed to Registration Officer positions. Both Martin and David bring a wealth of knowledge and experience from the contact centre industry.

We are currently advertising for five Registration Officer positions. All the positions that are being advertised are direct replacements for leavers from the Registration Departments.

All registration employees have now completed an Institute of Customer Services (ICS) accredited training programme and are awaiting results from the ICS.

Quality – Greg Ross-Sampson

The vacant Quality Manager position has been advertised in March and interviews will be held in early May

Internal quality audits

Below is a list of recent internal quality audits:

March 2007 Fitness to Practise

March 2007 Human Resources – Employees

April 2007 Approvals & Monitoring

April 2007 Human resources - Partners

BSI Audits

Below is a list of the departments that will be involved in the next round of BSI audits:

 Quality Management 09.00-10.00

 Secretariat
 10.00-11.00

 CPD
 11:00 - 11:30

 Aspirant groups 11.30-12.00

 Customer Service
 12.30-13.30

 IT
 13.30-14.30

The next BSI external audit is scheduled for Tuesday 1 May 2007.

QMS review meetings

Below is a list of recent quality management system reviews:

Information Technology

Quality

Approvals & Monitoring

Customer Services

Human Resources

Fitness to Practise

QMS process updates

Below is a list of recent process changes on the QMS:

• Governance page

Information Technology

Quality

Approvals & Monitoring

Customer Services

Human Resources

Fitness to Practise

Project Management – Claire Phillips

April Projects Update

DateVer.Dept/Cmte2007-04-13aOPT

Doc Type AOD

| Since the last I | Finance and Resources committee meeting Claire has been facilitating progress on the following projects: |
|------------------|---|
| | Registration fee change. |
| | - Co-ordinating user acceptance testing of the Technology development, co-ordinating final steps of legal approval |
| | CPD |
| | - Co-ordinating user acceptance testing of the Technology development |
| | Intermediate Lapsing |
| | - Preparing for User Acceptance Testing |
| | Updating of Admissions forms |
| | - Finalising changes, gaining Council sign off |
| | Online Authentication |
| | - Finalising Technology requirements |
| | Professional Qualifications Directive |
| | - Initiation of project, business process definition |
| | Trust employee status tracking |
| | - User acceptance testing |
| | E passlist upload |
| | - Communications roll out |
| | Equality and Diversity |
| | - Background research, clarification around demographic data gathering |
| | |
| overcome the | Its that have improved since the last report are Updating of Admissions forms and Online LISA authentication. The first has operational issues that it was facing and has received approval from Council and the second project's requirements have since been technology and the business and the indication is that the project will hit it's deadline. |

Title April F&R Project summary 2007-8 Status Draft DD: None Int. Aud. Internal RD: None

HPC Major Projects 2007/8 Scorecard

| No. | Priority | Project name | Project Description | Project Sponsor | Project Lead | Project Charter | Project Plan | Business Reqs (if IT) | 07/08 Budget* | 07/08 Spend* | Due Date | Status |
|------|----------|--|---|--------------------|-----------------|--------------------|-----------------|--------------------------|------------------|--|----------|----------------|
| MP25 | 1 | Application Server Upgrade | Application Server Upgrade | M Seale | R Dunn | N | N | N | £30 | | 31/08/07 | Not started |
| MP26 | 2a | Professional Qualifications Directive | Project to allow for temporary registrations, will include LISA development. | R Houghton | M Potter | N | Y | N | £40 | | 31/10/07 | G |
| MP2 | 2b | Continuing Professional Development (CPD) | Implementation of processes to audit & track registrants' evidence of CPD. | G Ross- Sampson | R Houghton | N | Y | N | £25 | | 30/06/08 | A |
| MP3 | 2b | On-boarding of the Applied Psychologists | On-boarding of the Applied Psychologists | G Ross- Sampson | R Houghton | N | N | N | On hold | On hold | 31/12/07 | On hold |
| MP4 | 2b | On-boarding of Hearing Aid Council | Absorption of the Hearing Aid Council | G Ross- Sampson | R Houghton | N | N | N | On hold | On hold | 01/04/09 | On hold |
| MP5 | 2b | Equality and Diversity Project Phase 1 | Revision of equality & diversity policies to ensure HPC is proactively eliminating discrimination | M Seale | M Guthrie | Y | Y | N | £20 | Tech build to be done at a later date | 31/04/08 | G |
| MP7 | 2c | Registration fee change | Realignment of registration fee charges | M Seale | S Leicester | N | Y | N | | | 15/06/07 | G |
| MP24 | 2d | Stannery street | Refurbishment of Stannery Street building | M Seale | S Hall | N | N | N | £1M | | 31/10/07 | G |

 Key:

 Green – Project is due to meet deadline

 Amber – Indications are that it is probable that project will miss deadline

 Red – Project has missed deadline

 Date
 Ver.
 Dept/Cmte
 Doc Type
 Title

 2007-01-26
 a
 OPT
 AOD
 Project summary 2007-8

Status of project has improved since last reporting cycle

Status of project is static since last reporting cycle

Status of project has declined since last reporting cycle

Status Int. Aud.

* All amounts in £000's

Status Int. Aud.
Draft Internal
DD: None RD: None

HPC Major Projects 2007/8 Scorecard

| No. | Priority | Project name | Project Description | Project Sponsor | Project Lead | Project Charter | Project Plan | Business Reqs (if IT) | 07/08 Budget* | 07/08 Spend* | Due Date | Status |
|------|----------|--|---|--------------------|-----------------|--------------------|-----------------|--------------------------|------------------|-----------------|----------|----------------|
| MP11 | 3 | Intermediate Lapsing | LISA enhancement to automate mid-cycle lapsing | S Leicester | S Gillick | Y | Y | Y | £46 | | TBD | G |
| MP27 | 3 | Replacement of Finance system or Standalone Electronic Purchase Order System | Replacement of SAGE and improvement of interfaces with other existing HPC systems. | S Leicester | M Cheema | N | N | N | £19 | | | Not Started |
| MP28 | 3 | Change of LISA access rights | Full review and implementation of revised access rights for LISA | S Leicester | M Cheema | N | N | N | £35 | | 04/01/08 | Not Started |
| MP8 | 3 | Fitness to Practise Database | Finalisation of Fitness to Practise database | K Johnson | E Seall | Y | N | N | Internal | Internal | 22/09/06 | Complete |
| MP13 | 4 | Updating of Admissions forms | All Admissions forms and guidance notes to be updated & to include CPD and Return to Practise information | R Houghton | C Harkin | Y | Y | N/A | Internal | Internal | 10/07/07 | G |
| MP14 | 4 | Online LISA authentication | Giving registrants the ability to update their personal details online | G Ross- Sampson | R Houghton | N | N | Y | £59 | | 04/06/07 | G |
| MP17 | 5 | E-pass list upload | LISA enhancement to allow the electronic verification of passlists | R Houghton | C Harkin | N | N | N | Internal | Internal | 31/08/07 | G |
| MP20 | 6 | Trust Employee status tracking | LISA enhancement to allow Trusts to flag all employees on the system & check status | | | | | | £9.1 | | 04/06/07 | G |



Green - Project is due to meet deadline

Amber - Indications are that it is probable that project will miss deadline

Red - Project has missed deadline

Status of project has improved since last reporting cycle

Status of project is static since last reporting cycle

Status of project has declined since last reporting cycle

* All amounts in £000's

3

Approvals & Monitoring – Abigail Creighton

Approval visits 2006/07

The following visits took place between 1 - 31 March 2007.

| Date | Education Provider | Programme | Reason for visit |
|-------------------|---------------------------------|--|--|
| 7-8 Mar 2007 | Oxford Brookes University | Dip HE Operating Department Practice | New Profession |
| 6-8 Mar 2007 | London South Bank University | Dip HE Operating Department Practice MSc Occupational Therapy Pg Dip Occupational Therapy BSc (Hons) Occupational Therapy BSc (Hons) Diagnostic Radiography BSc (Hons) Therapeutic Radiography Pg Dip Therapeutic Radiography Pg Dip Diagnostic Radiography MSc Therapeutic Radiography MSc Diagnostic Radiography MSc Diagnostic Radiography BSc (Hons) Physiotherapy MSc Physiotherapy | New Profession & New Programme & Major Change |
| 7-8 Mar 2007 | University of Hertfordshire | Foundation Degree Paramedic Science BSc Paramedic Practice Dip HE Paramedic Science BSc (Hons) Paramedic Science BSc (Hons) Diagnostic Radiography & Imaging BSc (Hons) Radiography & Oncology BSc (Hons) Physiotherapy | QAA Benchmarks & Major Change |
| 13-15 Mar 2007 | University of Ulster | BSc (Hons) Occupational Therapy BSc (Hons) Physiotherapy BSc (Hons) Radiography(Diagnostic) BSc (Hons) Radiography (Therapeutic) BSc (Hons) Speech and Language Therapy | QAA Benchmarks & Major Change |
| 14-15 Mar 2007 | University of Hull | Dip HE Operating Department Practice | New Profession |
| 20-22 Mar 2007 | Cardiff University | Dip HE Operating Department Practice BSc (Hons) Diagnostic Radiography and Imaging BSc (Hons) Radiotherapy and Oncology BSc (Hons) Physiotherapy Pg Dip Occupational Therapy BSc (Hons) Occupational Therapy (PT) BSc (Hons) Occupational Therapy (FT) | New Profession & Major Change |
| 28-29 Mar 2007 | University of Teesside | Dip HE Operating Department Practice | New Profession |

The 2006/07 academic year schedule is now closed. Between September 2006 and July 2007, there are 85 visits, covering 128 programmes. The department has now entered its peak period (Feb – June), with an average of 12 visits per month. HPC attended their first multi-professional approval events in March. Initial feedback from education providers and visitors was positive.

Annual Monitoring

In March, the department received 8 declaration forms and 27 audit forms. The department is currently following up the work of 11 audit forms from the first annual monitoring assessment day in February 2007 and planning for the next annual monitoring assessment day in April. It is anticipated that 40 audit forms will be considered by visitors on this day.

36 declarations and 8 audits were approved at the Education and Training Panel in March 2007.

Minor and Major Change

In March, the department has received 4 minor/major change submissions. All these submissions are currently being considered by visitors. Recommendations from a number of earlier submissions were made to the Education and Training Panel in March 2007.

Communication with Stakeholders

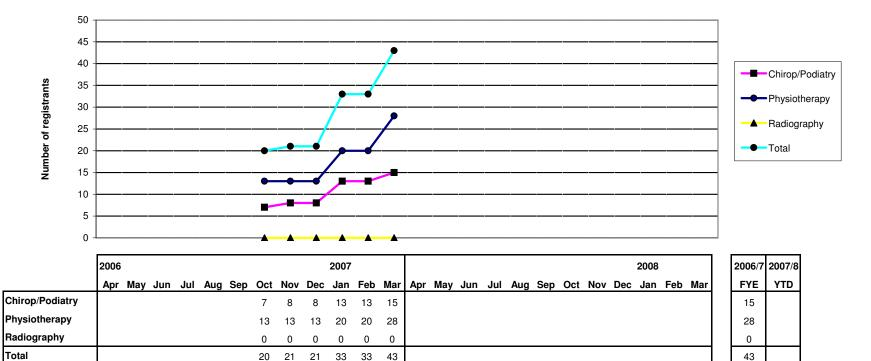
The Approvals process supplementary information was finalised in March 2007, along with a visit protocol document. Electronic versions of both documents have been added to the HPC website. Hard copies are currently awaiting distribution to education providers and visitors, along with the SETs guidance finalised in February 2007.

Employees

Tracey Samuel-Smith, a new Education Officer, started on 2 April 2007. This means that all the Education Officer positions are now full.

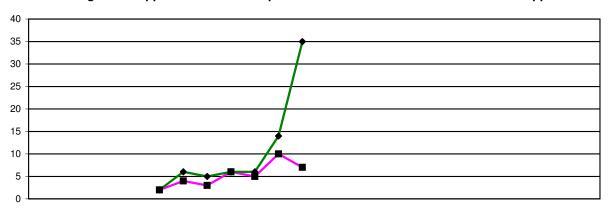
A new Team Administrator is due to start on 16 April 2007 (to replace the recently promoted Katherine Lock) and a new Education Administrator (to replace Tim Bryant) to is due to start on 1 May 2007.

Number of registrants with supplementary prescribing rights 2006-8



Programme approvals and visits April 2006 - March 2008

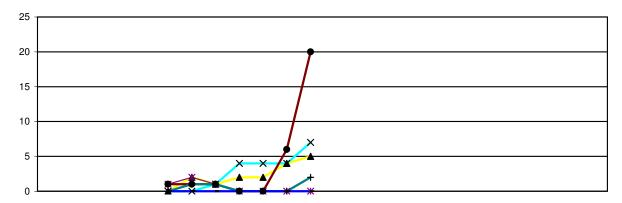
Approvals & Monitoring Department





| | 2006 | | | | | | 20 | 07 | | | | | | | | | | | 2008 | | |
|-------------------------|-----------|-------|-----------|-----|-----|-----|-----|-----|-----|-----|-------|-------|-----|-----|-----|-----|-----|-----|------|-----|-----|
| | Apr May J | un Ju | I Aug Sep | Oct | Nov | Dec | Jan | Feb | Mar | Apr | May J | Jun . | Jul | Aug | Sep | Oct | Nov | Dec | Jan | Feb | Mar |
| Overview of approvals | | | | | | | | | | | | | | | | | | | | | |
| Number of visits | | | 2 | 4 | 3 | 6 | 5 | 10 | 7 | | | | | | | | | | | | |
| Number of progs visited | | | 2 | 6 | 5 | 6 | 6 | 14 | 35 | | | | | | | | | | | | |

| 2004/5 FYE | 2005/6 FYE | 2006/7 FYE | 2007/8 YTD |
|---------------|---------------|---------------|---------------|
| | | 37 | 0 |
| | | 37 | U |
| 0 | 5 | 74 | 0 |



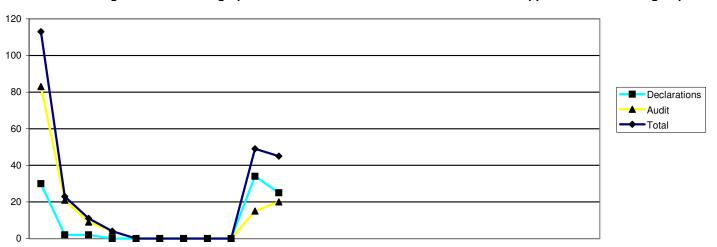
| New programme (pre- registration) |
|--------------------------------------|
| New programme (post-registration) |
| ─ ※ New profession |
| Result of a major change |
| Result of annual monitoring |
| Other |
| |

| | 200 | 6 | | | | | | | | 20 | 07 | | | | | | | | | | | 2008 | | |
|-----------------------------------|-----|-----|-------|-----|-----|-----|-----|-----|-----|-----|-----|-----|-----|-----|-----|-----|-----|-----|-----|-----|-----|------|-----|-----|
| | Apr | May | / Jun | Jul | Aug | Sep | Oct | Nov | Dec | Jan | Feb | Mar | Apr | May | Jun | Jul | Aug | Sep | Oct | Nov | Dec | Jan | Feb | Mar |
| Reason for visit | | | | | | | | | | | | | | | | | | | | | | | | |
| New programme (pre-registration) | | | | | | 0 | 2 | 1 | 2 | 2 | 4 | 5 | | | | | | | | | | | | |
| New programme (post-registration) | | | | | | 0 | 0 | 1 | 4 | 4 | 4 | 7 | | | | | | | | | | | | |
| New profession | | | | | | 1 | 2 | 1 | 0 | 0 | 0 | 0 | | | | | | | | | | | | |
| Result of a major change | | | | | | 1 | 1 | 1 | 0 | 0 | 6 | 20 | | | | | | | | | | | | |
| Result of annual monitoring | | | | | | 0 | 1 | 1 | 0 | 0 | 0 | 2 | | | | | | | | | | | | |
| Other | | | | | | 0 | 0 | 0 | 0 | 0 | 0 | 0 | | | | | | | | | | | | |
| Total | | | | | | 2 | 6 | 5 | 6 | 6 | 14 | 34 | | | | | | | | | | | | |

| 2004/5 | 2005/6 | 2006/7 | 2007/8 |
|--------|--------|--------|--------|
| FYE | FYE | FYE | YTD |
| | | | |
| | | 16 | 0 |
| 0 | 5 | 20 | 0 |

Programme Monitoring April 2006 - March 2008

Approvals & Monitoring Department



| | 2006 | | | | | | | | | 2007 | | | | | | | | | | | 2008 | | |
|-------------------------------|------|-----|-----|-----|-------|-----|-----|-----|-----|------|-----|-----|-------|---------|-----|-------|-----|-----|-----|-----|------|-----|-----|
| | Apr | May | Jun | Jul | Aug : | Sep | Oct | Nov | Dec | Jan | Feb | Mar | Apr N | lay Jur | Jul | Aug S | Sep | Oct | Nov | Dec | Jan | Feb | Mar |
| Annual monitoring submissions | | | | | | | | | | | | | | | | | | | | | | | |
| Declarations | 30 | 2 | 2 | 0 | 0 | 0 | 0 | 0 | 0 | 34 | 25 | | | | | | | | | | | | |
| Audit | 83 | 21 | 9 | 4 | 0 | 0 | 0 | 0 | 0 | 15 | 20 | | | | | | | | | | | | |
| Total | 113 | 23 | 11 | 4 | 0 | 0 | 0 | 0 | 0 | 49 | 45 | | | | | | | | | | | | |


| 2004/5 | 2005/6 | 2006/7 | 2007/8 |
|--------|--------|--------|--------|
| FYE | FYE | FYE | YTD |
| | | | |
| 0 | 113 | 93 | 0 |
| 0 | 51 | 152 | 0 |
| 0 | 164 | 245 | 0 |

2_20070412 Monitoring Page 2b



Major/minor change submissions April 2006 - March 2008

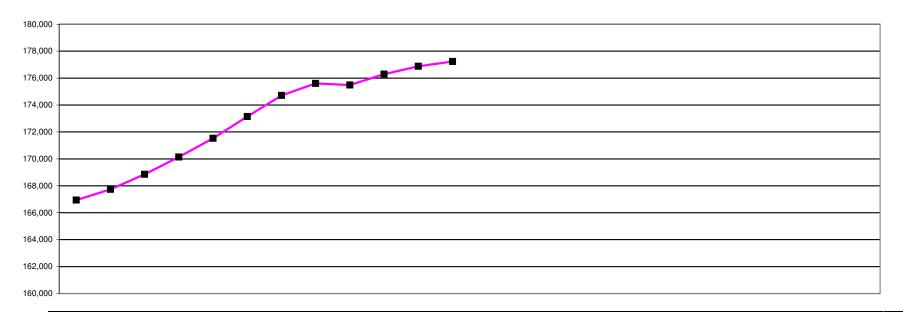
Approvals & Monitoring Department



| | 2006 | | | | | | | | 2007 | | | | | | | | | 200 | 8 | | 2004/5 | 2005/6 | 2006/7 | 2007/8 |
|--------------------------------|--------|-------|------|-------|-----|-----|-----|-----|------|-------|-----|---------|-----|-----|---------|--------|-------|-----|-------|-----|--------|--------|--------|--------|
| | Apr Ma | y Jur | ı Ju | I Aug | Sep | Oct | Nov | Dec | Jan | Feb M | lar | Apr May | Jun | Jul | Aug Sep | Oct No | v Dec | Jai | n Feb | Mar | FYE | FYE | FYE | YTD |
| Minor/major change submissions | | | | | | | | | | | | | | | | | | | | | | | | |
| Number of submissions | 14 1 | 1 6 | 6 | 5 8 | 12 | 6 | 6 | 1 | 3 | | | | | | | | | | | | 0 | 113 | 72 | 0 |

HPC Number of Registrants By Profession April 2006 - March 2008

Registrants

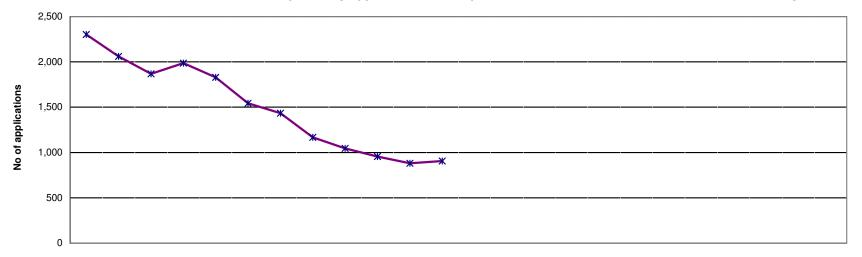


| | 2006 | | | | | | | | | 2007 | | | | | | | | | | | | 2008 | | | 2004/5 | 2005/6 | 2006/7 | 2007/8 |
|-------|---------|---------|---------|---------|---------|---------|---------|---------|---------|---------|---------|---------|-----|-----|-----|-----|-----|-----|-----|-----|-----|------|-----|-----|---------|---------|---------|--------|
| | Apr | May | Jun | Jul | Aug | Sep | Oct | Nov | Dec | Jan | Feb | Mar | Apr | May | Jun | Jul | Aug | Sep | Oct | Nov | Dec | Jan | Feb | Mar | FYE | FYE | FYE | YTD |
| AS | 2,334 | 2,336 | 2,120 | 2,139 | 2,185 | 2,205 | 2,255 | 2,269 | 2,282 | 2,302 | 2,323 | 2,332 | | | | | | | | | | | | | 1,992 | 2,309 | 2,332 | |
| BS | 21,516 | 21,582 | 21,733 | 21,775 | 21,930 | 22,029 | 22,119 | 22,211 | 22,293 | 22,392 | 22,470 | 22,510 | | | | | | | | | | | | | 21,158 | 21,322 | 22,510 | i |
| СН | 12,830 | 12,824 | 12,851 | 12,894 | 12,201 | 12,407 | 12,564 | 12,612 | 12,633 | 12,645 | 12,653 | 12,657 | | | | | | | | | | | | | 10,741 | 12,799 | 12,657 | i |
| cs | 4,031 | 4,052 | 4,088 | 4,090 | 4,121 | 4,141 | 4,159 | 4,182 | 4,193 | 4,209 | 4,227 | 4,241 | | | | | | | | | | | | | 3,719 | 3,999 | 4,241 | i |
| DT | 6,234 | 6,225 | 5,808 | 5,938 | 6,050 | 6,091 | 6,144 | 6,173 | 6,194 | 6,224 | 6,246 | 6,267 | | | | | | | | | | | | | 5,757 | 6,260 | 6,267 | i |
| от | 27,004 | 27,056 | 27,265 | 27,432 | 27,855 | 28,119 | 28,344 | 28,509 | 28,576 | 28,637 | 28,701 | 28,756 | | | | | | | | | | | | | 26,376 | 26,855 | 28,756 | i |
| ODP | 8,580 | 8,611 | 8,662 | 8,673 | 8,611 | 8,831 | 9,038 | 9,079 | 8,506 | 8,702 | 8,771 | 8,801 | | | | | | | | | | | | | 7,670 | 8,538 | 8,801 | i |
| OR | 1,236 | 1,238 | 1,249 | 1,259 | 1,274 | 1,282 | 1,285 | 1,287 | 1,286 | 1,289 | 1,291 | 1,291 | | | | | | | | | | | | | 1,277 | 1,234 | 1,291 | i |
| PA | 12,445 | 12,496 | 12,578 | 12,617 | 12,724 | 12,804 | 12,870 | 12,948 | 13,011 | 13,104 | 13,146 | 13,183 | | | | | | | | | | | | | 11,316 | 12,343 | 13,183 | i |
| PH | 36,743 | 37,221 | 37,947 | 38,398 | 39,161 | 39,558 | 39,902 | 40,107 | 40,196 | 40,352 | 40,514 | 40,587 | | | | | | | | | | | | | 36,978 | 40,005 | 40,587 | i |
| PO | 824 | 825 | 825 | 823 | 823 | 825 | 842 | 850 | 852 | 853 | 852 | 855 | | | | | | | | | | | | | 821 | 816 | 855 | i |
| RA | 22,399 | 22,490 | 22,886 | 23,207 | 23,537 | 23,709 | 23,893 | 24,019 | 24,077 | 24,164 | 24,226 | 24,278 | | | | | | | | | | | | | 22,360 | 22,164 | 24,278 | |
| SL | 10,768 | 10,781 | 10,846 | 10,889 | 11,052 | 11,137 | 11,294 | 11,363 | 11,380 | 11,422 | 11,455 | 11,472 | | | | | | | | | | | | | 10,348 | 10,725 | 11,472 | |
| Total | 166,944 | 167,737 | 168,858 | 170,134 | 171,524 | 173,138 | 174,709 | 175,609 | 175,479 | 176,295 | 176,875 | 177,230 | | | | | | | | | | | | | 160,513 | 169,369 | 177,230 | 0 |

NOTE: Information captured last day of each calendar month

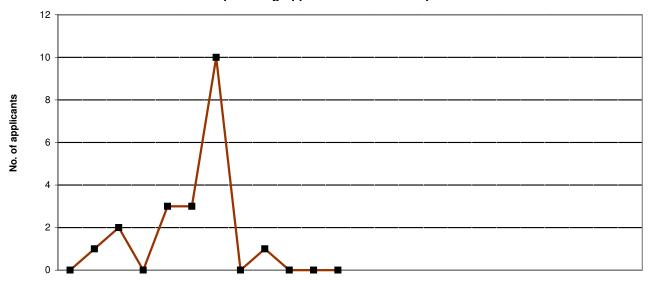
Health Professions Council International & Grandparenting Application Status April 2006 - March 2008

International Registration Department



| | 2006 | | | | | | | | | 2007 | | | | | | | | | | | | 2008 | | | 2004/5 | 2005/6 | 2006/7 | 2007/8 |
|-----------------|-------|-------|-------|-------|-------|-------|-------|-------|-------|------|-----|-----|-----|-----|-----|-----|-----|-----|-----|-----|-----|------|-----|-----|--------|--------|--------|--------|
| | Apr | May | Jun | Jul | Aug | Sep | Oct | Nov | Dec | Jan | Feb | Mar | Apr | May | Jun | Jul | Aug | Sep | Oct | Nov | Dec | Jan | Feb | Mar | FYE | FYE | FYE | YTD |
| Minimium Info | 979 | 840 | 669 | 768 | 585 | 304 | 26 | 19 | 23 | 4 | 17 | 0 | | | | | | | | | | | | | 979 | 719 | 0 | |
| At assessment | 905 | 879 | 886 | 867 | 947 | 887 | 963 | 782 | 675 | 699 | 632 | 674 | | | | | | | | | | | | | 722 | 1,084 | 674 | |
| Pending Reg Fee | 419 | 341 | 313 | 351 | 297 | 352 | 445 | 366 | 347 | 253 | 232 | 231 | | | | | | | | | | | | | 364 | 475 | 231 | |
| Total | 2,303 | 2,060 | 1,868 | 1,986 | 1,829 | 1,543 | 1,434 | 1,167 | 1,045 | 956 | 881 | 905 | | | | | | | | | | | | | 2,065 | 2,278 | 905 | |

NOTE: Information covers international and grandparenting applications status progress only Represents the current work load within the International & Grandparenting Department

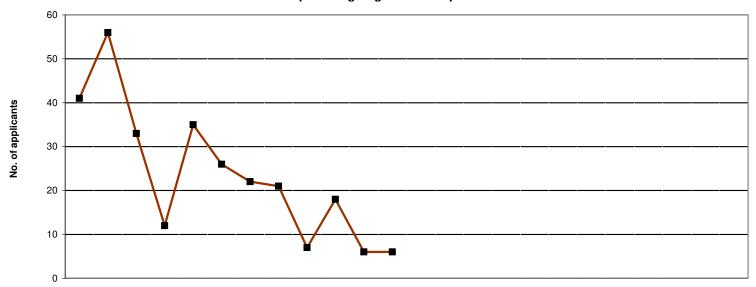


| | 2006 | | | | | | | | | 2007 | | | | | | | | | | | | 2008 | | |
|-------------------|------|-----|-----|-----|-----|-----|-----|-----|-----|------|-----|-----|-----|-----|-----|-----|-----|-----|-----|-----|-----|------|-----|-----|
| | Apr | May | Jun | Jul | Aug | Sep | Oct | Nov | Dec | Jan | Feb | Mar | Apr | May | Jun | Jul | Aug | Sep | Oct | Nov | Dec | Jan | Feb | Mar |
| Arts Therapists | 0 | 0 | 0 | 0 | 0 | 0 | 0 | 0 | 0 | 0 | 0 | 0 | | | | | | | | | | | | |
| Bio. Scientists | 0 | 0 | 0 | 0 | 0 | 0 | 0 | 0 | 0 | 0 | 0 | 0 | | | | | | | | | | | | |
| CI Scientists | 0 | 0 | 0 | 0 | 0 | 0 | 0 | 0 | 0 | 0 | 0 | 0 | | | | | | | | | | | | |
| Chirops/ Pods | 0 | 0 | 0 | 0 | 1 | 1 | 0 | 0 | 0 | 0 | 0 | 0 | | | | | | | | | | | | |
| Dietitians | 0 | 0 | 0 | 0 | 0 | 0 | 0 | 0 | 0 | 0 | 0 | 0 | | | | | | | | | | | | |
| OTs | 0 | 0 | 0 | 0 | 0 | 0 | 0 | 0 | 0 | 0 | 0 | 0 | | | | | | | | | | | | |
| ODPs | 0 | 1 | 2 | 0 | 2 | 2 | 10 | 0 | 1 | 0 | 0 | 0 | | | | | | | | | | | | |
| Orthoptists | 0 | 0 | 0 | 0 | 0 | 0 | 0 | 0 | 0 | 0 | 0 | 0 | | | | | | | | | | | | |
| Paramedics | 0 | 0 | 0 | 0 | 0 | 0 | 0 | 0 | 0 | 0 | 0 | 0 | | | | | | | | | | | | |
| Physiotherapists | 0 | 0 | 0 | 0 | 0 | 0 | 0 | 0 | 0 | 0 | 0 | 0 | | | | | | | | | | | | |
| Prosth/Orthotists | 0 | 0 | 0 | 0 | 0 | 0 | 0 | 0 | 0 | 0 | 0 | 0 | | | | | | | | | | | | |
| Radiographers | 0 | 0 | 0 | 0 | 0 | 0 | 0 | 0 | 0 | 0 | 0 | 0 | | | | | | | | | | | | |
| SLTs | 0 | 0 | 0 | 0 | 0 | 0 | 0 | 0 | 0 | 0 | 0 | 0 | | | | | | | | | | | | |
| TOTAL | 0 | 1 | 2 | 0 | 3 | 3 | 10 | 0 | 1 | 0 | 0 | 0 | | | | | | | | | | | | |

| 2004/5 | 2005/6 | 2006/7 | 2007/8 |
|--------|--------|--------|--------|
| FYE | FYE | FYE | YTD |
| 28 | 40 | 0 | 0 |
| 172 | 173 | 0 | 0 |
| 211 | 360 | 0 | 0 |
| 1,993 | 1,466 | 2 | 0 |
| 1 | 1 | 0 | 0 |
| 4 | 12 | 0 | 0 |
| 4 | 8 | 18 | 0 |
| 0 | 3 | 0 | 0 |
| 41 | 139 | 0 | 0 |
| 164 | 258 | 0 | 0 |
| 1 | 0 | 0 | 0 |
| 5 | 7 | 0 | 0 |
| 94 | 12 | 0 | 0 |
| 2,718 | 2,479 | 20 | 0 |

Grandparenting Registrations April 2006 - March 2008

International Registration Department

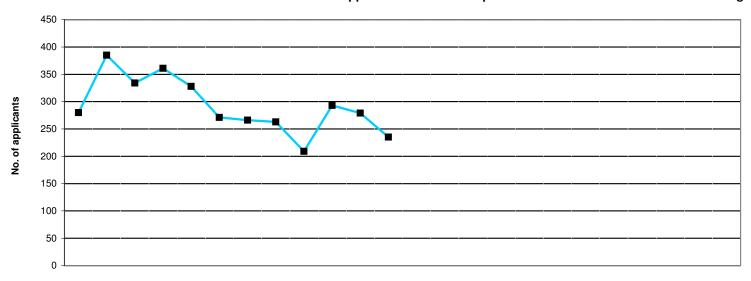


| | 2006 | | | | | | | | | 2007 | | | | | | | | | | | | 2008 | | |
|-------------------|------|-----|-----|-----|-----|-----|-----|-----|-----|------|-----|-----|-----|-----|-----|-----|-----|-----|-----|-----|-----|------|-----|-----|
| | Apr | May | Jun | Jul | Aug | Sep | Oct | Nov | Dec | Jan | Feb | Mar | Apr | May | Jun | Jul | Aug | Sep | Oct | Nov | Dec | Jan | Feb | Mar |
| Arts Therapists | 1 | 1 | 0 | 1 | 1 | 0 | 0 | 0 | 0 | 1 | 0 | 0 | | | | | | | | | | | | |
| Bio. Scientists | 4 | 3 | 3 | 1 | 1 | 2 | 1 | 1 | 0 | 1 | 1 | 0 | | | | | | | | | | | | |
| CI Scientists | 10 | 22 | 10 | 2 | 9 | 7 | 6 | 3 | 2 | 4 | 1 | 2 | | | | | | | | | | | | |
| Chirops/ Pods | 16 | 19 | 15 | 4 | 16 | 12 | 12 | 5 | 1 | 4 | 4 | 3 | | | | | | | | | | | | |
| Dietitians | 0 | 0 | 0 | 0 | 0 | 0 | 0 | 0 | 0 | 0 | 0 | 0 | | | | | | | | | | | | |
| OTs | 0 | 0 | 0 | 0 | 0 | 0 | 0 | 0 | 0 | 0 | 0 | 0 | | | | | | | | | | | | |
| ODPs | 1 | 0 | 0 | 0 | 2 | 1 | 1 | 9 | 1 | 3 | 0 | 0 | | | | | | | | | | | | |
| Orthoptists | 0 | 0 | 0 | 0 | 0 | 0 | 0 | 0 | 0 | 0 | 0 | 0 | | | | | | | | | | | | |
| Paramedics | 5 | 4 | 1 | 1 | 3 | 2 | 0 | 2 | 1 | 1 | 0 | 0 | | | | | | | | | | | | |
| Physiotherapists | 4 | 7 | 4 | 3 | 3 | 2 | 2 | 1 | 2 | 4 | 0 | 1 | | | | | | | | | | | | |
| Prosth/Orthotists | 0 | 0 | 0 | 0 | 0 | 0 | 0 | 0 | 0 | 0 | 0 | 0 | | | | | | | | | | | | |
| Radiographers | 0 | 0 | 0 | 0 | 0 | 0 | 0 | 0 | 0 | 0 | 0 | 0 | | | | | | | | | | | | |
| SLTs | 0 | 0 | 0 | 0 | 0 | 0 | 0 | 0 | 0 | 0 | 0 | 0 | | | | | | | | | | | | |
| TOTAL | 41 | 56 | 33 | 12 | 35 | 26 | 22 | 21 | 7 | 18 | 6 | 6 | | | | | | | | | | | | |

| 2004/5 | 2005/6 | 2006/7 | 2007/8 |
|--------|--------|--------|--------|
| FYE | FYE | FYE | YTD |
| 13 | 35 | 5 | 0 |
| 106 | 148 | 18 | 0 |
| 165 | 318 | 78 | 0 |
| 1,309 | 1,476 | 111 | 0 |
| 0 | 1 | 0 | 0 |
| 1 | 3 | 0 | 0 |
| 6 | 10 | 18 | 0 |
| 0 | 0 | 0 | 0 |
| 33 | 115 | 20 | 0 |
| 67 | 178 | 33 | 0 |
| 1 | 1 | 0 | 0 |
| 0 | 1 | 0 | 0 |
| 99 | 9 | 0 | 0 |
| 1,800 | 2,295 | 283 | 0 |

New International Applications Received April 2006 - March 2208

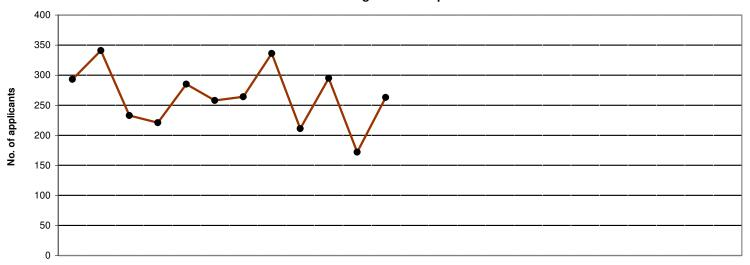
International Registration Department



| | 2006 | | | | | | | | | 2007 | | | | | | | | | | | | 2008 | | | 2004/5 | 2005/6 | 2006/7 | 2007/8 |
|-------------------|------|-----|-----|-----|-----|-----|-----|-----|-----|------|-----|-----|-----|-----|-----|-----|-----|-----|-----|-----|-----|------|-----|-----|--------|--------|--------|--------|
| - | Apr | May | Jun | Jul | Aug | Sep | Oct | Nov | Dec | Jan | Feb | Mar | Apr | May | Jun | Jul | Aug | Sep | Oct | Nov | Dec | Jan | Feb | Mar | FYE | FYE | FYE | YTD |
| Arts Therapists | 1 | 1 | 0 | 2 | 3 | 2 | 1 | 1 | 1 | 1 | 0 | 2 | | | | | | | | | | | | | 15 | 14 | 15 | 0 |
| Bio. Scientists | 43 | 52 | 44 | 53 | 51 | 42 | 42 | 39 | 32 | 39 | 37 | 22 | | | | | | | | | | | | | 710 | 756 | 496 | 0 |
| CI Scientists | 8 | 8 | 8 | 9 | 4 | 6 | 4 | 4 | 2 | 2 | 1 | 6 | | | | | | | | | | | | | 70 | 65 | 62 | 0 |
| Chirops/ Pods | 6 | 4 | 3 | 4 | 3 | 5 | 7 | 1 | 2 | 2 | 5 | 9 | | | | | | | | | | | | | 89 | 40 | 51 | 0 |
| Dietitians | 19 | 19 | 13 | 7 | 12 | 13 | 9 | 12 | 10 | 17 | 10 | 8 | | | | | | | | | | | | | 238 | 192 | 149 | 0 |
| OTs | 38 | 48 | 50 | 51 | 51 | 32 | 39 | 31 | 28 | 41 | 30 | 25 | | | | | | | | | | | | | 8 | 29 | 25 | 0 |
| ODPs | 0 | 3 | 2 | 2 | 3 | 2 | 3 | 0 | 4 | 5 | 0 | 1 | | | | | | | | | | | | | 775 | 774 | 464 | 0 |
| Orthoptists | 0 | 0 | 0 | 1 | 0 | 0 | 0 | 0 | 2 | 2 | 1 | 1 | | | | | | | | | | | | | 2 | 5 | 7 | 0 |
| Paramedics | 4 | 4 | 1 | 2 | 4 | 3 | 2 | 0 | 5 | 6 | 6 | 2 | | | | | | | | | | | | | 29 | 17 | 39 | 0 |
| Physiotherapists | 78 | 124 | 123 | 105 | 112 | 79 | 65 | 95 | 69 | 92 | 101 | 88 | | | | | | | | | | | | | 2,069 | 1,665 | 1,131 | 0 |
| Prosth/Orthotists | 0 | 0 | 0 | 1 | 2 | 1 | 1 | 1 | 1 | 1 | 0 | 1 | | | | | | | | | | | | | 11 | 10 | 9 | 0 |
| Radiographers | 73 | 98 | 77 | 123 | 68 | 73 | 83 | 63 | 40 | 66 | 78 | 61 | | | | | | | | | | | | | 962 | 810 | 903 | 0 |
| SLTs | 10 | 24 | 13 | 1 | 15 | 13 | 10 | 16 | 13 | 19 | 10 | 9 | | | | | | | | | | | | | 257 | 249 | 153 | 0 |
| TOTAL | 280 | 385 | 334 | 361 | 328 | 271 | 266 | 263 | 209 | 293 | 279 | 235 | | | | | | | | | | | | - | 5,235 | 4,626 | 3,504 | 0 |

International Registrations April 2006 - March 2008

International Registration Department



| | 2006 | | | | | | | | | 2007 | | | | | | | | | | | | 2008 | | |
|-------------------|------|-----|-----|-----|-----|-----|-----|-----|-----|------|-----|-----|-----|-----|-----|-----|-----|-----|-----|-----|-----|------|-----|-----|
| | Apr | May | Jun | Jul | Aug | Sep | Oct | Nov | Dec | Jan | Feb | Mar | Apr | May | Jun | Jul | Aug | Sep | Oct | Nov | Dec | Jan | Feb | Mar |
| Arts Therapists | 0 | 1 | 1 | 0 | 2 | 0 | 0 | 1 | 1 | 0 | 0 | 0 | | | | | | | | | | | | |
| Bio. Scientists | 48 | 46 | 36 | 27 | 48 | 33 | 37 | 35 | 45 | 30 | 22 | 32 | | | | | | | | | | | | |
| CI Scientists | 0 | 4 | 6 | 1 | 5 | 3 | 2 | 6 | 1 | 3 | 3 | 1 | | | | | | | | | | | | |
| Chirops/ Pods | 4 | 3 | 2 | 1 | 6 | 3 | 0 | 6 | 1 | 8 | 0 | 3 | | | | | | | | | | | | |
| Dietitians | 7 | 9 | 7 | 21 | 15 | 8 | 7 | 13 | 13 | 18 | 8 | 12 | | | | | | | | | | | | |
| OTs | 73 | 49 | 35 | 26 | 41 | 50 | 23 | 73 | 26 | 41 | 34 | 38 | | | | | | | | | | | | |
| ODPs | 0 | 0 | 1 | 1 | 1 | 0 | 2 | 0 | 2 | 0 | 0 | 0 | | | | | | | | | | | | |
| Orthoptists | 0 | 1 | 0 | 0 | 0 | 0 | 0 | 1 | 0 | 0 | 1 | 0 | | | | | | | | | | | | |
| Paramedics | 0 | 2 | 0 | 0 | 2 | 2 | 0 | 3 | 2 | 2 | 2 | 1 | | | | | | | | | | | | |
| Physiotherapists | 75 | 151 | 75 | 82 | 91 | 77 | 95 | 80 | 56 | 73 | 68 | 62 | | | | | | | | | | | | |
| Prosth/Orthotists | 1 | 1 | 0 | 1 | 0 | 0 | 1 | 0 | 0 | 0 | 0 | 0 | | | | | | | | | | | | |
| Radiographers | 65 | 67 | 54 | 49 | 63 | 71 | 77 | 99 | 54 | 96 | 23 | 102 | | | | | | | | | | | | |
| SLTs | 20 | 7 | 16 | 12 | 11 | 11 | 20 | 19 | 10 | 24 | 11 | 12 | | | | | | | | | | | | |
| TOTAL | 293 | 341 | 233 | 221 | 285 | 258 | 264 | 336 | 211 | 295 | 172 | 263 | | | | | | | | | | | | |

| 2004/5 | 2005/6 | 2006/7 | 2007/8 |
|--------|--------|--------|--------|
| FYE | FYE | FYE | YTD |
| 9 | 3 | 6 | 0 |
| 363 | 417 | 439 | 0 |
| 20 | 26 | 35 | 0 |
| 39 | 25 | 37 | 0 |
| 164 | 93 | 138 | 0 |
| 668 | 615 | 509 | 0 |
| 1 | 6 | 7 | 0 |
| 1 | 3 | 3 | 0 |
| 19 | 6 | 16 | 0 |
| 1,339 | 1,193 | 985 | 0 |
| 4 | 6 | 4 | 0 |
| 681 | 496 | 820 | 0 |
| 204 | 218 | 173 | 0 |
| 3,512 | 3,107 | 3,172 | 0 |

New Applicants Nationality by Continent April 2006 - March 2008

Registrants

2005/6 2006/7

FYE

FYE

57

88

16

78

36

329

AVERAGE

2007/8

YTD #DIV/0!

57 #DIV/0!

88 #DIV/0! #DIV/0!

16 #DIV/0! 78 #DIV/0

36 #DIV/0!

1 #DIV/0! #DIV/0!

#DIV/0!

329

#DIV/0!

2004/5

FYE

107

129

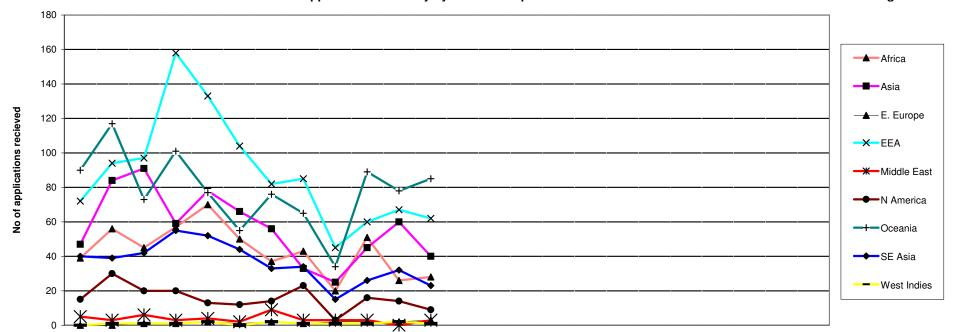
23

105

26

17

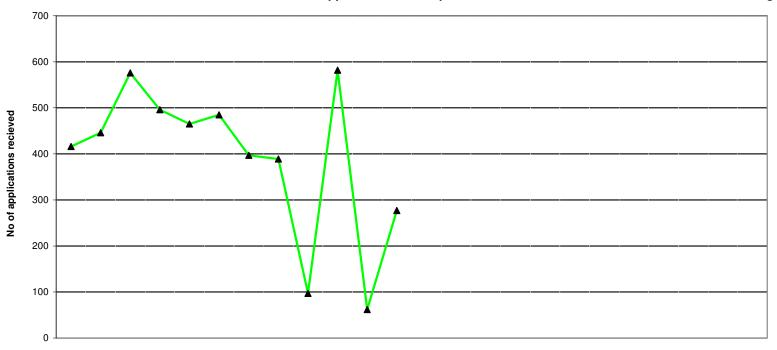
529



| | 2006 | | | | | | | | | 2007 | | | | | | | | | | | | 2008 | | |
|--------------|-----------------------------------|--------|----------|-----|---------|----------|-------|---------|---------|---------|---------|-------|----------|---------|---------|---------|--------|-------|-----|-----|-----|------|-----|-----|
| | Apr | May | Jun | Jul | Aug | Sep | Oct | Nov | Dec | Jan | Feb | Mar | Apr | May | Jun | Jul | Aug | Sep | Oct | Nov | Dec | Jan | Feb | Mar |
| Africa | 39 | 56 | 45 | 57 | 70 | 50 | 37 | 43 | 20 | 51 | 26 | 28 | | | | | | | | | | | | |
| Asia | 47 | 84 | 91 | 59 | 78 | 66 | 56 | 33 | 25 | 45 | 60 | 40 | | | | | | | | | | | | |
| E. Europe | 0 | 0 | 1 | 1 | 2 | 1 | 2 | 1 | 2 | 2 | 2 | 3 | | | | | | | | | | | | |
| EEA | | | | | | | | | | | | | | | | | | | | | | | | |
| Middle East | ddle East 5 3 6 3 4 2 9 3 3 3 0 3 | | | | | | | | | | | | | | | | | | | | | | | |
| N America | Idle East 5 3 6 3 4 2 9 3 3 3 0 3 | | | | | | | | | | | | | | | | | | | | | | | |
| Oceania | 90 | 117 | 73 | 101 | 77 | 55 | 76 | 65 | 34 | 89 | 78 | 85 | | | | | | | | | | | | |
| SE Asia | 40 | 39 | 42 | 55 | 52 | 44 | 33 | 34 | 15 | 26 | 32 | 23 | | | | | | | | | | | | |
| S. America | 1 | 2 | 1 | 1 | 2 | 0 | 1 | 0 | 1 | 3 | 2 | 1 | | | | | | | | | | | | |
| Unknown | 1 | 1 | 5 | 0 | 8 | 0 | 1 | 2 | 1 | 2 | 4 | 0 | | | | | | | | | | | | |
| West Indies | 0 | 1 | 1 | 1 | 2 | 0 | 2 | 1 | 1 | 1 | 2 | 1 | | | | | | | | | | | | |
| Total | 310 | 427 | 382 | 456 | 441 | 334 | 313 | 290 | 150 | 298 | 287 | 255 | _ | | | | | | | | | | | |
| EEA does not | include | UK app | olicants | · · | All app | lication | types | (UK, In | ternati | onal ar | nd Gran | dpare | nting) a | re incl | uded in | this in | nforma | tion. | | | | | | |

UK Application Status April 2006 - March 2008

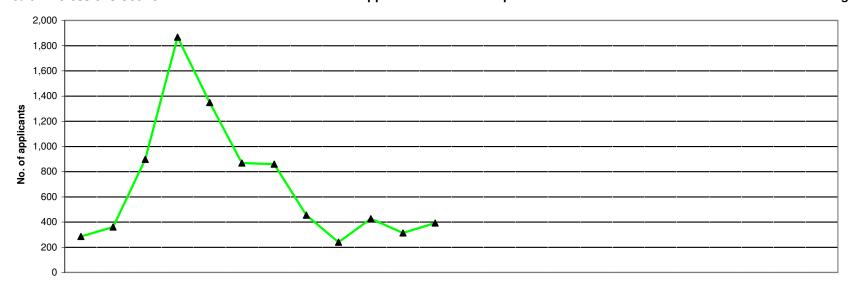
UK Registration Department



| | 2006 | | | | | | | | | 2007 | | | | | | | | | | | | 2008 | | |
|--------------------|------|-----|-----|-----|-----|-----|-----|-----|-----|------|-----|-----|-----|-----|-----|-----|-----|-----|-----|-----|-----|------|-----|-----|
| | Apr | May | Jun | Jul | Aug | Sep | Oct | Nov | Dec | Jan | Feb | Mar | Apr | May | Jun | Jul | Aug | Sep | Oct | Nov | Dec | Jan | Feb | Mar |
| Minimum Info | 367 | 385 | 358 | 364 | 338 | 356 | 345 | 341 | 58 | 369 | 41 | 29 | | | | | | | | | | | | |
| Awaiting Pass List | 47 | 57 | 210 | 97 | 110 | 110 | 46 | 48 | 39 | 205 | 21 | 17 | | | | | | | | | | | | |
| Pending Reg. Fee | 2 | 4 | 8 | 35 | 17 | 19 | 6 | 0 | 0 | 8 | 0 | 231 | | | | | | | | | | | | |
| TOTAL | 416 | 446 | 576 | 496 | 465 | 485 | 397 | 389 | 97 | 582 | 62 | 277 | | | | | | | | | | | | |

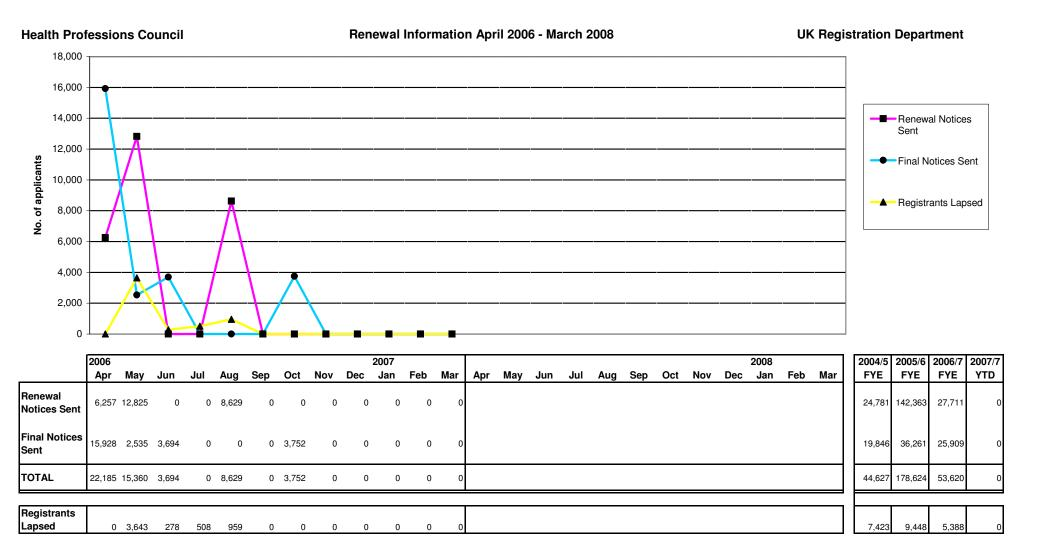
| 2004/5 | 2005/6 | 2006/7 | 2007/8 |
|--------|--------|--------|--------|
| FYE | FYE | FYE | YTD |
| 2,983 | 5,719 | 3,351 | 0 |
| 166 | 397 | 1,007 | 0 |
| 91 | 26 | 330 | 0 |
| 3,240 | 6,142 | 4,688 | 0 |
| 3,240 | 0,142 | 4,000 | , |

NOTE: Information covers UK applications only 2003/4 FYE information only available from January 2004 to March 2004

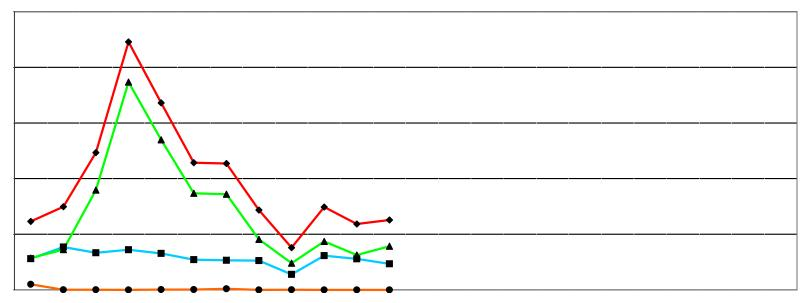


| | 2006 | | | | | | | | | 2007 | | | | | | | | | | | | 2008 | | |
|------------|------|-----|-----|-------|-------|-----|-----|-----|-----|------|-----|-----|-----|-----|-----|-----|-----|-----|-----|-----|-----|------|-----|-----|
| | Apr | May | Jun | Jul | Aug | Sep | Oct | Nov | Dec | Jan | Feb | Mar | Apr | May | Jun | Jul | Aug | Sep | Oct | Nov | Dec | Jan | Feb | Mar |
| Arts Ths | 18 | 17 | 13 | 15 | 24 | 9 | 25 | 11 | 9 | 13 | 14 | 16 | | | | | | | | | | | | |
| Bio. Scs | 56 | 60 | 45 | 82 | 60 | 47 | 70 | 65 | 36 | 75 | 56 | 38 | | | | | | | | | | | | |
| CI Scs | 14 | 9 | 14 | 15 | 15 | 6 | 9 | 14 | 4 | 13 | 13 | 19 | | | | | | | | | | | | |
| Ch/ Pods | 1 | 4 | 60 | 116 | 64 | 34 | 30 | 6 | 9 | 11 | 4 | 2 | | | | | | | | | | | | |
| Dietitians | 20 | 16 | 60 | 106 | 28 | 20 | 26 | 11 | 4 | 6 | 10 | 24 | | | | | | | | | | | | |
| ODPs | 17 | 27 | 28 | 35 | 97 | 166 | 103 | 26 | 36 | 31 | 37 | 65 | | | | | | | | | | | | |
| OTs | 25 | 53 | 105 | 320 | 299 | 179 | 171 | 82 | 11 | 52 | 17 | 13 | | | | | | | | | | | | |
| Orths | 1 | 1 | 6 | 14 | 9 | 3 | 2 | 2 | 0 | 3 | 0 | 0 | | | | | | | | | | | | |
| Paras | 53 | 80 | 54 | 86 | 78 | 65 | 59 | 74 | 56 | 95 | 42 | 65 | | | | | | | | | | | | |
| Physios | 55 | 50 | 223 | 599 | 392 | 205 | 174 | 97 | 48 | 86 | 89 | 102 | | | | | | | | | | | | |
| Pr/Orths | 4 | 1 | 1 | 0 | 0 | 0 | 22 | 1 | 2 | 1 | 0 | 0 | | | | | | | | | | | | |
| Rads | 12 | 27 | 253 | 396 | 153 | 74 | 66 | 23 | 10 | 9 | 9 | 19 | | | | | | | | | | | | |
| SLTs | 10 | 16 | 36 | 84 | 130 | 61 | 103 | 42 | 15 | 32 | 23 | 30 | | | | | | | | | | | | |
| TOTAL | 286 | 361 | 898 | 1,868 | 1,349 | 869 | 860 | 454 | 240 | 427 | 314 | 393 | | | | | | | | | | | | |

| 2004/5 | 2005/6 | 2006/7 | 2007/8 |
|--------|--------|--------|--------|
| FYE | FYE | FYE | YTD |
| 160 | 234 | 184 | 0 |
| 820 | 912 | 690 | 0 |
| 138 | 155 | 145 | 0 |
| 329 | 399 | 341 | 0 |
| 319 | 367 | 331 | 0 |
| 394 | 754 | 668 | 0 |
| 1,468 | 1,544 | 1,327 | 0 |
| 44 | 34 | 41 | 0 |
| 1,026 | 1,247 | 807 | 0 |
| 1,926 | 2,051 | 2,120 | 0 |
| 40 | 46 | 32 | 0 |
| 886 | 1,008 | 1,051 | 0 |
| 572 | 746 | 582 | 0 |
| 8,122 | 9,497 | 8,319 | 0 |



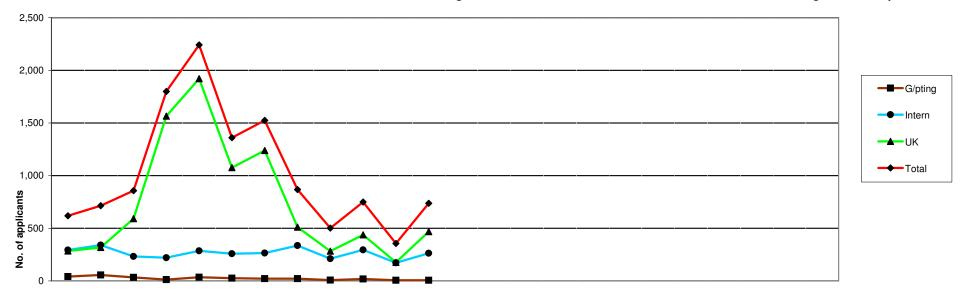
NOTE: 2003/4 FYE information only available from July 2003 to March 2004





| 2006 | | | | | | | | | 2007 | | | | | | | | | | | | 2008 | | |
|------|-----|-------|-------|-------|-------|-------|-----|-----|------|-----|-----|-----|-----|-----|-----|-----|-----|-----|-----|-----|------|-----|-----|
| Apr | May | Jun | Jul | Aug | Sep | Oct | Nov | Dec | Jan | Feb | Mar | Apr | May | Jun | Jul | Aug | Sep | Oct | Nov | Dec | Jan | Feb | Mar |
| 50 | 1 | 2 | 0 | 3 | 3 | 10 | 0 | 1 | 0 | 0 | 0 | | | | | | | | | | | | |
| 280 | 385 | 334 | 361 | 328 | 271 | 266 | 263 | 139 | 308 | 279 | 235 | | | | | | | | | | | | |
| 286 | 362 | 897 | 1,868 | 1,349 | 869 | 860 | 454 | 240 | 436 | 314 | 393 | | | | | | | | | | | | |
| 616 | 748 | 1,233 | 2,229 | 1,680 | 1,143 | 1,136 | 717 | 380 | 744 | 593 | 628 | | | | | | | | | | | | |

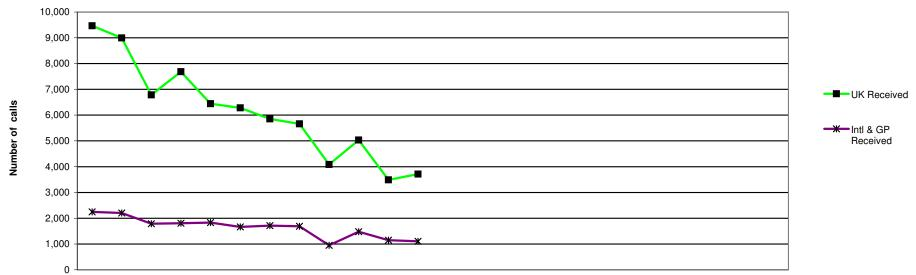
| 2004/5 FYE | 2005/6 FYE | 2006/7 FYE | 2007/7 YTD |
|---------------|---------------|---------------|---------------|
| 2,634 | 2,480 | 70 | (|
| 5,162 | 4,686 | 3,449 | (|
| 8,376 | 9,496 | 8,328 | (|
| 16,172 | 16,662 | 11,847 | (|



| | 2006 | | | | | | | | | 2007 | | | | | | | | | | | | 2008 | | | 2004/5 | 2005/6 | 2006/7 | 2007/8 |
|---------|------|-----|-----|-------|-------|-------|-------|-----|-----|------|-----|-----|-----|-----|-----|-----|-----|-----|-----|-----|-----|------|-----|-----|--------|--------|--------|--------|
| | Apr | May | Jun | Jul | Aug | Sep | Oct | Nov | Dec | Jan | Feb | Mar | Apr | May | Jun | Jul | Aug | Sep | Oct | Nov | Dec | Jan | Feb | Mar | FYE | FYE | FYE | YTD |
| G/pting | 41 | 56 | 33 | 12 | 35 | 26 | 22 | 21 | 7 | 18 | 6 | 6 | | | | | | | | | | | | | 1,761 | 2,591 | 283 | 0 |
| Intern | 293 | 341 | 233 | 221 | 285 | 258 | 264 | 336 | 211 | 295 | 172 | 263 | | | | | | | | | | | | | 3,455 | 3,139 | 3,172 | 0 |
| UK | 284 | 318 | 591 | 1,566 | 1,921 | 1,076 | 1,238 | 511 | 283 | 437 | 177 | 468 | | | | | | | | | | | | | 15,899 | 9,474 | 8,870 | 0 |
| Total | 618 | 715 | 857 | 1,799 | 2,241 | 1,360 | 1,524 | 868 | 501 | 750 | 355 | 737 | | | | | | | | | | | | | 21,115 | 15,204 | 12,325 | 0 |

Health Professions Council Registration Telephone Information April 2006 - March 2008

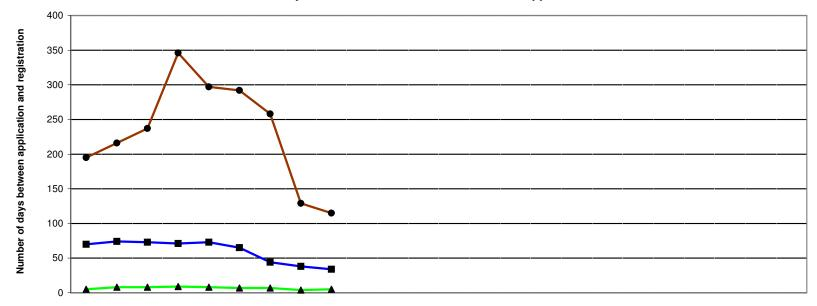
UK & International Registration Department

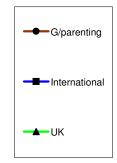


| | 2006 | | | | | | | | | 2007 | | | | | | | | | | | | 2008 | | | 2004/ | 2005/6 | 2006/7 | 2007/8 |
|-----------------------|-------|-------|-------|-------|-------|-------|-------|-------|-------|-------|-------|-------|-----|-----|-----|-----|-----|-----|-----|-----|-----|------|-----|-----|--------|---------|--------|-----------|
| | Apr | May | Jun | Jul | Aug | Sep | Oct | Nov | Dec | Jan | Feb | Mar | Apr | May | Jun | Jul | Aug | Sep | Oct | Nov | Dec | Jan | Feb | Mar | FYE | FYE | FYE | YTD |
| Intl & GP | | | | | | | | | | | | | | | | | | | | | | | | | | | | |
| Intl & GP Received | 2,244 | 2,201 | 1,789 | 1,804 | 1,830 | 1,663 | 1,714 | 1,687 | 950 | 1,475 | 1,150 | 1,105 | | | | | | | | | | | | | 45,57 | 40,07 | 19,612 | 2 0 |
| Answered | 1,787 | 1,917 | 1,673 | 1,700 | 1,669 | 1,566 | 1,595 | 1,543 | 894 | 1,390 | 1,103 | 1,059 | | | | | | | | | | | | | 34,50 | 2 33,46 | 17,896 | 3 0 |
| Calls answered (%) | 80 | 87 | 93 | 94 | 92 | 94 | 93 | 92 | 94 | 94 | 96 | 96 | | | | | | | | | | | | | 7 | 8 | 92 | 2 #DIV/0! |
| Adandoned | 457 | 284 | 116 | 104 | 161 | 97 | 119 | 144 | 56 | 85 | 47 | 46 | | | | | | | | | | | | | 11,26 | 4 6,62 | 1,716 | ŝ 0 |
| Avg answer time (sec) | 20 | 18 | 15 | 16 | 11 | 17 | 12 | 10 | 8 | 11 | 19 | 15 | | | | | | | | | | | | | 3 | 6 2 | 5 14 | 4 #DIV/0! |
| Avg talk time (min) | 2.43 | 2.32 | 2.43 | 2.35 | 2.42 | 2.49 | 2.49 | 3.01 | 2.51 | 3.02 | 3.08 | 3.12 | | | | | | | | | | | | | 2.3 | 2.3 | 2.64 | 4 #DIV/0! |
| UK | | | | | | | | | | | | | | | | | | | | | | | | | | |) | |
| UK Received | 9,464 | 8,995 | 6,787 | 7,683 | 6,441 | 6,280 | 5,856 | 5,663 | 4,082 | 5,033 | 3,489 | 3,715 | | | | | | | | | | | | | 103,27 | 70,23 | 73,488 | 3 0 |
| Answered | 7,845 | 7,995 | 6,464 | 6,983 | 6,121 | 5,555 | 5,284 | 5,439 | 3,736 | 4,980 | 3,450 | 3,641 | | | | | | | | | | | | | 79,49 | 50,51 | 67,493 | 3 0 |
| Calls answered (%) | 83 | 84 | 95 | 91 | 95 | 89 | 90 | 98 | 92 | 99 | 99 | 98 | | | | | | | | | | | | | 8 | 2 7 | 93 | 3 #DIV/0! |
| Adandoned | 1,619 | 1,440 | 323 | 700 | 320 | 725 | 572 | 124 | 346 | 53 | 39 | 74 | | | | | | | | | | | | | 24,19 | 10,71 | 6,335 | ó 0 |
| Avg answer time (sec) | 86 | 96 | 44 | 74 | 54 | 52 | 32 | 22 | 27 | 16 | 18 | 21 | | | | | | | | | | | | | 6 | 7 6 | 45 | 5 #DIV/0! |
| Avg talk time (min) | 2.25 | 2.46 | 2.24 | 2.12 | 2.16 | 2.22 | 2.02 | 2.04 | 2.21 | 2.07 | 2.08 | 2.05 | | | | | | | | | | | | | 2.1 | 3 1.7 | 2.16 | 6 #DIV/0! |

Days to Initial Assessment Decision from Application 2006-8

International & UK Registration Departments






| | 2006 | | | | | | | | | 2007 | | | | | | | | | | | | 2008 | | |
|---------------|------|-----|-----|-----|-----|-----|-----|-----|-----|------|-----|-----|-----|-----|-----|-----|-----|-----|-----|-----|-----|------|-----|-----|
| | Apr | May | Jun | Jul | Aug | Sep | Oct | Nov | Dec | Jan | Feb | Mar | Apr | May | Jun | Jul | Aug | Sep | Oct | Nov | Dec | Jan | Feb | Mar |
| G/parenting | 195 | 216 | 237 | 346 | 297 | 292 | 258 | 129 | 115 | | | | | | | | | | | | | | | |
| International | 70 | 74 | 73 | 71 | 73 | 65 | 44 | 38 | 34 | | | | | | | | | | | | | | | |
| UK | 5 | 8 | 8 | 9 | 8 | 7 | 7 | 4 | 5 | | | | | | | | | | | | | | | |

| 2004/6 | 2005/6 | 2006/7 | 2007/8 |
|--------|--------|--------|---------|
| FYE | FYE | FYE | YTD |
| 42 | 92 | 232 | #DIV/0! |
| 39 | 76 | 60 | #DIV/0! |
| 6 | 7 | 7 | #DIV/0! |
| | AVEF | RAGE | |

NOTE: For INTL & GP assessments, measured from, the application is entered onto the registration system to initial assessor decision is made. (ACCEPT, REJECT, FV, TOC) For UK applications, measured from application is entered onto the registration system to when the applicant is registered. HPC applications only

Days to Final Assessment Decision from Application

International & UK Registration Departments



| જ | | 2006 | | | | | | | | | 2007 | | | | | | | | | | | | 2008 | | |
|--------------------------|-------------|------|-----|-----|-----|-----|-----|-----|-----|-----|------|-----|-----|-----|-----|-----|-----|-----|-----|-----|-----|-----|------|-----|-----|
| ing la | | Apr | May | Jun | Jul | Aug | Sep | Oct | Nov | Dec | Jan | Feb | Mar | Apr | May | Jun | Jul | Aug | Sep | Oct | Nov | Dec | Jan | Feb | Mar |
| idparentin ternationa | Further | | | | | | | | | | | | | | | | | | | | | | | | |
| par | Verfication | 178 | 194 | 186 | 218 | 205 | 195 | 231 | 193 | 133 | | | | | | | | | | | | | | | |
| | Test of | | | | | | | | | | | | | | | | | | | | | | | | |
| Grar | Competence | 169 | 260 | 240 | 240 | 273 | 253 | 217 | 210 | 205 | | | | | | | | | | | | | | | |

| 2004/5 | 2005/6 | 2006/7 | 2007/8 |
|--------|--------|--------|--------|
| FYE | FTE | FTE | YTD |
| 101 | 145 | 193 | |
| 150 | 158 | 230 | |
| | AVE | RAGE | |