Council, 8 February 2017

Communications Report

Executive summary and recommendations

Introduction

This report provides the Council with an update into the work of the Communications Department since the last report in December. Areas from the report to highlight are:

health & care professions council

- Web review project: Following desk research, we are conducting an online survey with a range of stakeholders including registrants, employers, students, education providers, partners and employees. The aim is to build on previous research, but the findings will provide insights to inform any future development the website.
- Events: We have a number of events planned in the coming months including meet the hcpc events in London and Cardiff as well as an employer webcast in March. We will also be exhibiting at the annual Welsh NHS Confederation conference in Cardiff on 1 February and The Gathering in Glasgow on 22 and 23 February.
- **Publishing**: On Monday 9 January we published the Standards of proficiency for social workers in England. We have undertaken a range of activities to disseminate the report including a news item and spotlighting on our website homepage, an article in HCPC In Focus, an email to relevant stakeholders, social media messaging and a blog piece by Robert Templeton.

Our service user guide, What you should expect from your health and care professional, will be published with an accompanying video towards the end of February. We have a communications plan in place to disseminate the guidance to stakeholders on publication.

Decision

The Council is asked to discuss the Communications report

Appendices

Appendix 1 Communications Narrative Report Appendix 2 Communications Management Information Pack

Date of paper

23 January 2017

1 Communications projects and activities

- 1.1 **Web review project**: Phase 1 of the project commenced with a kick-off meeting with our external supplier. This was followed by a desk research exercise to help develop a knowledge base to plan the next stages of requirement analysis. We will now conduct an online survey. This is designed to build on previous research and will also contain questions that provide new insights and qualitative data. The survey will inform the recruitment of participants for future telephone interviews and stakeholder workshops.
- 1.2 **Communicating and engaging with students**: Our learning resource for students when on a practice placement is being published at the end of January. As well as new pages on the website, there will be social media messaging and information in the education newsletter, Education Update. We are also planning a webcast for students at the end of March.

2 Communications expertise to departments

2.1 Establishing the Health and Care Professions Tribunal Service (HCPTS): Testing for the HCPTS website is underway, and the photos for the accompanying virtual tour of 405 have been completed. Recruitment for the Tribunal Advisory Committee is complete and we are currently working on the revised policies, practise notes and publications. A communications plan is in place ready to promote the HCPTS once it is launched in April 2017.

3 Business as usual communications activities

3.1 Events

- 3.1.1 **Meet the HCPC events**: On 2 February we are holding an event in East London and there are 200 registrants booked to attend across the two sessions. On 8 March we are holding an event in Cardiff and there are currently 91 registrants booked to attend across the two sessions.
- 3.1.2 **External conferences and exhibitions**: On 1 February we will be exhibiting at the annual Welsh NHS Confederation conference in Cardiff. Delegates will include senior leaders, decision-makers, stakeholders and partners from the Welsh health and care system. The theme this year is *Shifting the balance* which reflects the strategic direction of travel towards primary and community care, ill-health prevention and integration with non-NHS services.

On 22 and 23 February we will be exhibiting at The Gathering in Glasgow. This event is the largest third sector event in the UK and is an opportunity to network and showcase work.

3.1.3 **Webcasts**: On 2 March we are running a webcast for employers which will cover what employers of HCPC registrants need to know about registration, the FTP process and CPD. Currently 54 people have booked to join.

Communications – management commentary

3.2 Media

- 3.2.1 **Articles**: We secured coverage in Complete Nutrition and the SMAE Institute magazine on a range of HCPC activities. We also provided statements for eyeofthemedia.com on drug testing professionals and The Sun on standards of proficiency and English testing.
- 3.2.2 **Social media**: In addition to our regular social media messages, posts published included the announcement of our two new lay members, the publication of the revised Standards of proficiency for social workers in England, the revised Guidance on health and character and our upcoming Meet the HCPC and webcast events. We featured blogs on the FtP Annual Report and the changes to the social workers standards of proficiency.
- 3.2.3 **Campaigns**: We met with the British Society of Hearing Aid Audiologists (BSHAA) to discuss working on a joint campaign to encourage hearing aid dispensers working in private practice to promote their registration.

We are working with the Society of Chiropodists and Podiatrists to develop a campaign aimed at their members to promote their registration and at the public to raise awareness that chiropodists and podiatrists are regulated.

3.2.4 **News**: We promoted by press release and a news story on the website the two new lay member appointments to Council.

3.3 Publishing

- 3.3.1 Our **service user guide**, What you should expect from your health and care professional, will be published with an accompanying video towards the end of February. We have a communications plan in place to disseminate the guidance to stakeholders on publication.
- 3.3.2 The revised **Standards of proficiency for social workers in England** were published on Monday 9 January 2017. We are undertaking a range of activities to disseminate the report including a news item and spotlighting on our website homepage, an article in HCPC In Focus, an email to relevant stakeholders, social media messaging and a blog piece by Robert Templeton.
- 3.3.3 Revised **Guidance on health and character** published on 16 January 2017.

3.4 Stakeholder

3.4.1 **Parliament**: We continue to monitor The Children and Social Work Bill as it passes through Parliament, finishing in Committee on 12 January. The date of the Report Stage in the House of Commons has yet to be announced.

On 24 January, The Health Committee heard oral evidence from the Rt Hon Jeremy Hunt, Secretary of State for Health and Paul MacNaught, Director of EU, International and Prevention Programmes, Department of Health in relation to their Inquiry on 'Brexit and health and social care'.

Communications – management commentary

- 3.4.2 **Professional body meetings**: We supported annual professional body meetings with the College of Paramedics, British Dietetic Association, Chartered Society of Physiotherapy, and British Society of Hearing Aid Audiologists.
- 3.4.3 **Conferences**: We attended the Welsh NHS Confederation annual conference and exhibition in Cardiff on 1 February. See the events section for more information.

3.5 Web and digital

3.5.1 We had 114 requests, with work including guidance content for our new CoreHR service and updates to HR, Finance and IT intranet content. The team have also been busy with testing of the new HCPTS website, and development of a virtual tour for the tribunal service offices.

3.6 Internal Communications

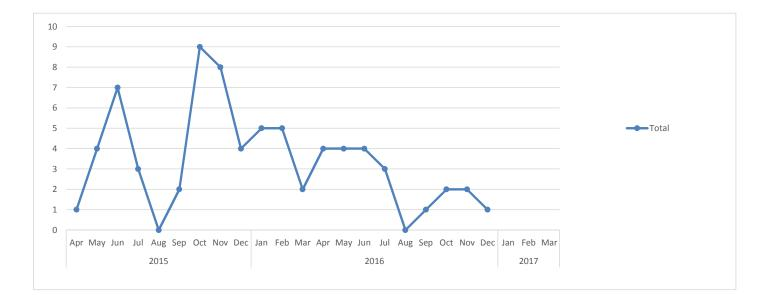
3.6.1 **ISO audits**: Internal Communications has provided advice and developed a communications plan for the upcoming ISO audit.



Communications Department Management Information Pack

Jacqueline Ladds, Director of Communications February 2017

Events Overview of events Attendees at Meet the HCPC events – delegates by profession	8 9
Media Media coverage – by subject Media coverage – by type Media coverage – to date	10 11 12
Publishing Public awareness packs requested HCPC in Focus distribution HCPC registration logo – number of downloads Standards of proficiency – hard copies requested, by profession Top five requested publications	13 14 15 16 17
Web HCPC website visits Register search activity - search result page views	18 19
Digital and social media HCPC mobile apps – active users HCPC mobile app (Check the Register) – Register searches HCPC YouTube channel activity Followers across social media platforms Twitter - followers vs tweets HCPC blog - top ten views recent HCPC blog - top ten views overall	20 21 22 23 24 25 26

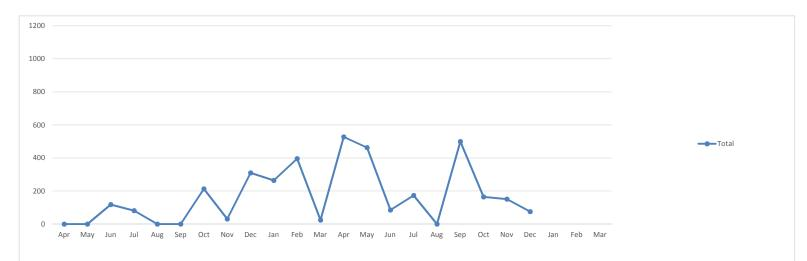


	2015	;							201	16												2017	1 Γ	2012/13	2013/14	2014/15	2015/16	2016/17
	Apr	May	Jun	Jul A	ug Se	əp O	ct No	ov De	c Ja	an I	Feb Ma	ar /	Apr	Мау	Jun	Jul	Aug	Sep	Oct	Nov	Dec	Jan Feb Mar		FYE	FYE	FYE	FYE	YTD
Exhibition stands	1	0	0	0	0	2	1	3	0	0	1	1	1	1	1	0	0	1	0	0	0			16	10	4	9	4
Presentations, talks and	1	Ũ	Ũ	Ũ	Ũ	-		Ũ	0	Ũ	•	1	·			Ũ	0	·	Ū	Ũ	Ũ			10	10		Ū	
seminars (1)	0	1	1	2	0	0	5	4	4	3	1	0	1	2	2	2	0	0	0	0	1			47	44	37	21	8
Meet the HCPC (2)	0	0	1	0	0	0	2	0	0	0	1	0	1	1	1	1	0	0	1	1	0			10	7	4	4	6
Employer events	0	1	0	1	0	0	0	1	0	1	0	0	1	0	0	0	0	0	0	0	0			6	5	5	4	1
Education seminars	0	0	0	0	0	0	0	0	0	0	1	1	0	0	0	0	0	0	0	0	0			12	6	8	2	0
Stakeholder events	0	2	5	0	0	0	1	0	0	1	1	0	0	0	0	0	0	0	1	1	0			3	9	6	10	2
Total	1	4	7	3	0	2	9	8	4	5	5	2	4	4	4	3	0	1	2	2	1			94	81	64	50	21

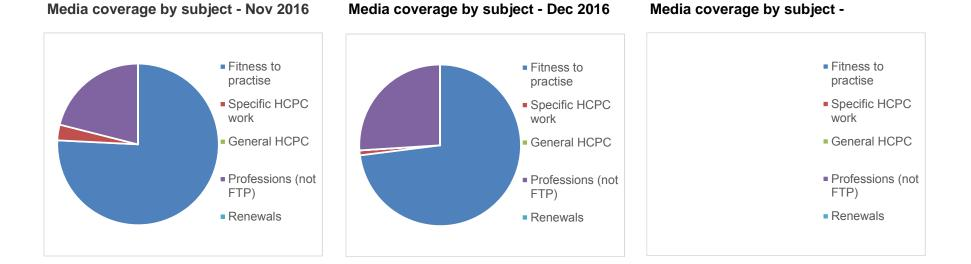
(1) Presentations, talks and seminars given to any stakeholder group (including webinars)

(2) 2 events on 1 day

Events - Attendees at Meet the HCPC events - delegates by profession



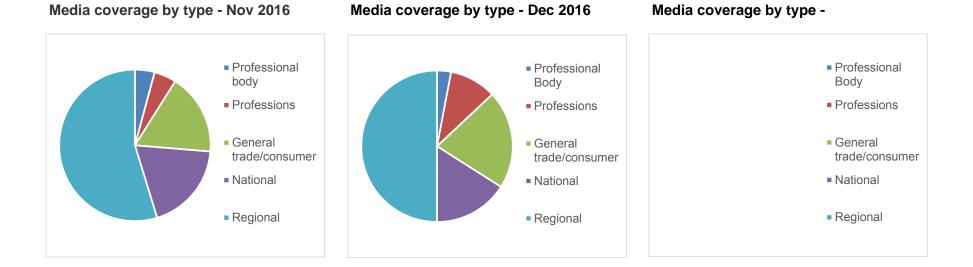
	2015									2016												2017			201	2/13	2013/14	2014/15	2015/16	2016/17
	Apr	May	Jun	Jul	Aug	Sep	Oct	Nov	Dec	Jan	Feb	Mar	Apr	Мау	Jun	Jul	Aug	Sep	Oct	Nov	Dec	Jan	Feb	Mar	F	E E	FYE	FYE	FYE	YTD
Arts therapists	0	0	0	0	0	0	10	0	22	11	2	0	7	1	3	4	0	C) 2	1	0					9	20	18	45	18
Biomedical scientists	0	0	2	6	0	0	19	0	30	15	5	0	9	1	11	15	0	C) 4	4	0					22	46	19	77	44
Chiropodists	0	0	5	1	0	0	14	0	17	12	20	0	13	113	8	4	0	C	6	6	0					28	69	29	69	150
Clinical scientists	0	0	3	2	0	0	10	0	18	11	1	0	2	0	3	1	0	C) 1	1	0					1	11	4	45	8
Dietitians	0	0	1	4	0	0	13	0	19	11	5	0	8	12	8	0	0	C) 1	4	0					10	18	21	53	33
Hearing aid dispensers	0	0	0	0	0	0	1	0	15	12	1	0	1	0	1	0	0	C) 2	3	0					5	12	7	29	7
Occupational therapists	0	0	23	17	0	0	16	0	22	14	19	0	196	13	8	21	0	C	21	36	0					71	82	58	111	295
Operating department practitioners	0	0	3	1	0	0	0	0	18	12	8	0	14	0	0	6	0	C) 4	2	0					6	11	17	42	26
Orthoptists	0	0	0	3	0	0	11	0	14	12	1	0	2	7	1	0	0	C	0 0	1	0					5	4	6	41	11
Paramedics	0	0	6	3	0	0	5	0	17	13	9	0	3	2	4	2	0	C) 7	3	0					15	38	28	53	21
Physiotherapists	0	0	12	10	0	0	25	0	30	25	19	0	21	78	14	17	0	C	12	25	0					51	115	31	121	167
Practitioner psychologists	0	0	7	2	0	0	11	0	29	11	11	0	0	5	10	12	0	C) 4	8	0					17	37	37	71	39
Prosthetists / orthotists	0	0	0	0	0	0	12	0	14	11	0	0	2	0	1	1	0	C) 1	0	0					0	7	0	37	5
Radiographers	0	0	19	6	0	0	16	0	13	12	7	0	2	2	4	6	0	C) 1	2	75					29	51	17	73	92
Social workers in England	0	0	36	1	0	0	0	0	13	28	95	0	7	11	0	77	0	500	96	45	0				2	156	184	88	173	736
Speech and language therapists	0	0	1	7	0	0	13	0	19	15	7	0	0	103	1	6	0	C) 2	5	0					9	19	7	62	117
Other/Unknown	0	0	0	18	0	0	37	31	0	39	186	24	241	115	8	1	0	C	0 0	5	0					7	130	27	335	370
Total	0	0	118	81	0	0	213	31	310	264	396	24	528	463	85	173	0	500	164	151	75				2	441	854	414	1437	2139



Month: Nov	
Category	Volume
Fitness to practise	144
Specific HCPC work	6
General HCPC	0
Professions (not FTP)	40
Renewals	0
TOTAL	190

Month: Dec	
Category	Volume
Fitness to practise	73
Specific HCPC work	1
General HCPC	0
Professions (not FTP)	26
Renewals	0
TOTAL	100

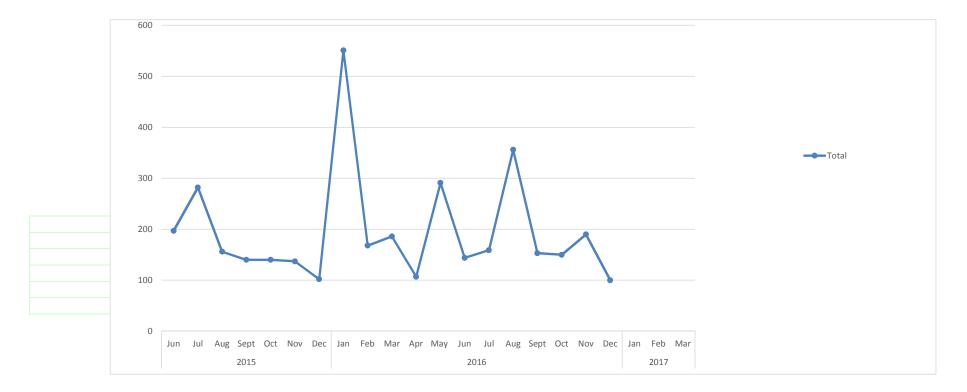
Month:	
Category	Volume
Fitness to practise	
Specific HCPC work	
General HCPC	
Professions (not FTP)	
Renewals	
TOTAL	



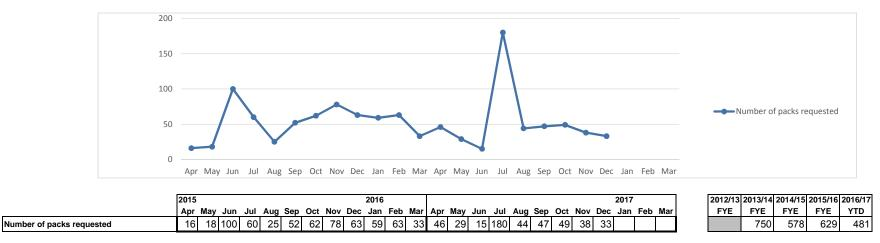
Month: Nov	
Category	Volume
Professional body	8
Professions	9
General trade/consumer	33
National	36
Regional	104
-	
TOTAL	190

Month: Dec	
Category	Volume
Professional Body	3
Professions	10
General trade/consumer	21
National	16
Regional	50
-	
TOTAL	100

Month:	
Category	Volume
Professional Body	
Professions	
General trade/consumer	
National	
Regional	
-	
TOTAL	



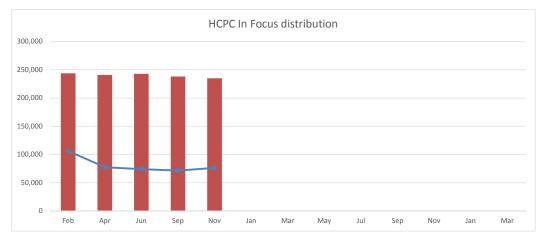
	2015							2016			2017										2012/13	2013/14	2014/15	2015/16	2016/17		
Coverage type	Jun	Jul	Aug	Sept	Oct	Nov	Dec	Jan	Feb	Mar	Apr	May	Jun	Jul	Aug	Sept	Oct	Nov	Dec	Jan	Feb	Mar	FYE	FYE	FYE	FYE	YTD
Fitness to practise	84	235	5 10	9 94	85	80	70	446	126	132	68	234	97	117	318	100	123	144	73					2588	885	1461	1274
Specific HCPC work	62	25	5	7 2	12	2 g	3	4	2	5	4	15	4	13	1	4	11	6	1					265	203	131	I 59
General HCPC	29	15	5 2	3 23	37	7	15	71	6	12	11	5	7	7	4	1	0	0	0					251	606	238	3 35
Professions (not FTP)	g	0) 1	2 20) 4	34	11	29	34	37	23	37	35	22	33	45	16	40	26					386	125	i 190	277
Renewals	13	7	'	5 1	2	. 6	3	1	0	0	1	0	1	0	0	3	0	0	0					26	13	38	5
																								51	9	0) 0
Total	197	282	2 15	6 140	140	137	102	551	168	186	107	291	144	159	356	153	150	190	100					3569	1841	2059	9 1650



One public awareness pack consists of 25 public awareness leafets, two public awareness posters, one renewal reminder poster and one promoting your HCPC registration leaflet

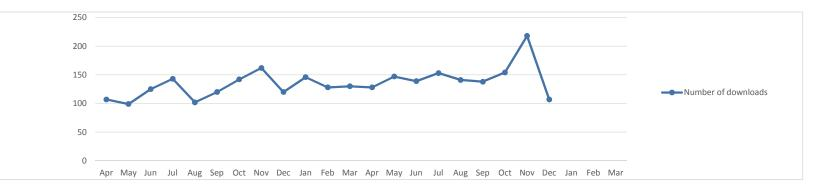
Number of packs requested per month by profession

	2015									2016												2017			1
Profession	Apr	Мау	Jun	Jul	Aug	Sep	Oct	Nov	Dec	Jan	Feb	Mar	Apr	May	Jun	Jul	Aug	Sep	Oct	Nov	Dec	Jan	Feb	Mar	Total
Arts Therapists	0	3	3	0	0	0	7	6	12	0	2	0	0	4	1	0	0	0	0	0	0				5
Biomedical scientists	0	0	2	0	0	0	6	1	0	9	1	0	0	0	0	0	0	1	1	0	7				9
Chiropodists	8	4	18	22	10	3	16	19	13	9	5	8	10	6	5	69	25	15	16	16	6				168
Clinical scientists	0	0	0	1	0	3	0	0	0	0	0	0	1	1	0	0	0	0	0	0	0				2
Dietitians	0	0	7	0	0	3	0	0	7	1	0	1	5	0	3	5	0	1	0	0	0				14
Hearing aid dispensers	0	0	0	0	0	0	0	0	0	0	0	0	0	1	0	7	0	0	0	0	0				8
Occupational therapists	0	1	9	5	3	13	4	1	10	1	4	0	9	8	1	19	7	1	2	2	0				49
Operating department practitioners	1	1	5	1	0	0	0	0	0	0	0	0	0	0	3	2	0	2	2	2	2				13
Orthoptists	0	1	0	0	0	0	0	0	0	0	0	0	0	1	0	0	0	0	0	0	0				1
Paramedics	0	0	15	4	0	1	6	3	12	1	0	0	3	0	0	10	0	0	4	З	0				20
Physiotherapists	2	1	8	3	1	10	9	11	2	12	5	19	0	4	2	44	8	8	12	1	8				87
Practitioner psychologists	0	2	0	0	0	0	0	0	0	0	0	0	0	0	0	7	0	0	0	0	0				7
Prosthetists / orthotists	0	0	0	0	0	0	0	3	0	1	4	0	0	2	0	0	0	0	0	0	0				2
Radiographers	1	1	0	2	3	3	6	5	1	1	12	0	0	0	0	0	0	2	0	0	2				4
Social workers in England	0	4	14	4	0	5	1	5	6	12	6	5	12	0	0	13	1	7	7	11	0				51
Speech and language therapists	0	0	5	6	6	3	5	2	0	2	6	0	0	2	0	0	0	0	1	0	0				3
Other	4	0	14	12	2	8	2	22	0	10	18	0	6	0	0	4	3	10	4	3	8				38



				2016			2017									
	Feb	April	Jun	Sep	Nov	Jan	Mar	May	Jul	Sep	Nov	Jan	Mar			
Number of unique opens	106,155	77,526	74,115	71,487	76,374											

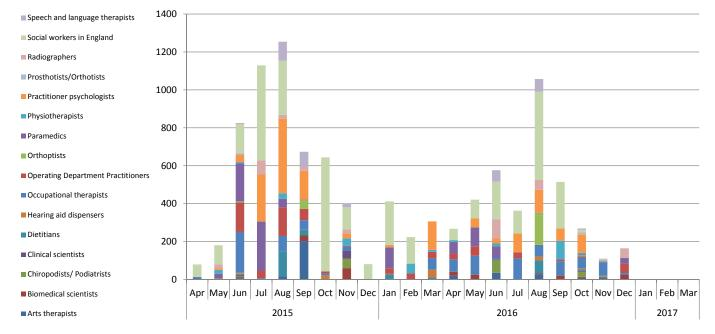
				2016						2017			
	Feb	Apr	Jun	Sep	Nov	Jan	Mar	May	Jul	Sep	Nov	Jan	Mar
Number of emails delivered	243,926	241,076	243,075	238,053	234,963								



	2015									2016												2017			2012/13	2013/14	2014/15	2015/16	2016/17
	Apr	May	Jun	Jul	Aug	Sep	Oct	Nov	Dec	Jan	Feb	Mar	Apr	May	Jun	Jul	Aug	Sep	Oct	Nov	Dec	Jan	Feb	Mar	FYE	FYE	FYE	FYE	YTD
Number of downloads	107	99	125	143	102	120	142	162	120	146	128	130	128	147	139	153	141	138	154	218	107					3207	1704	1524	1325
Number of unregistered downloads	0	0	0	0	0	0	1	0	0	0	0	0	0	0	0	0	0	0	0	2	0					6	1	1	2

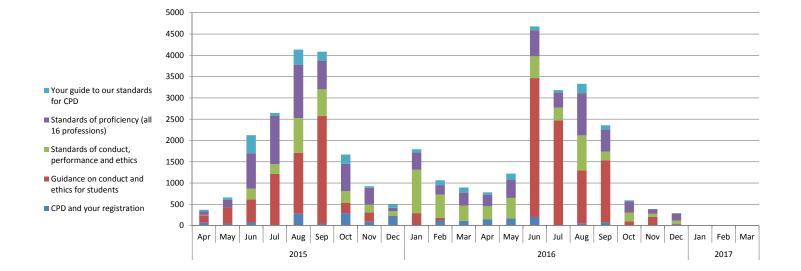
Downloads by profession

	2015									2016												2017			
	Apr	May	Jun	Jul	Aug	Sep	Oct	Nov	Dec	Jan	Feb	Mar	Apr	May	Jun	Jul	Aug	Sep	Oct	Nov	Dec	Jan	Feb	Mar	Total
Arts Therapists	2	7	3	6	6	8	10	15	9	16	9	5	5	18	11	9	13	5	7	14	5				87
Biomedical scientists	2	0	5	0	2	4	5	2	2	0	3	2	1	2	2	0	0	2	1	2	5				15
Chiropodists	17	10	14	16	12	18	14	24	16	28	19	22	13	21	14	46	26	15	15	17	5				172
Clinical scientists	1	0	3	2	1	0	4	4	2	2	2	1	2	0	3	2	0	4	4	1	2				18
Dietitians	5	4	7	6	7	7	3	5	3	4	9	7	8	13	14	18	12	4	7	6	2				84
Hearing aid dispensers	4	2	5	3	2	1	0	6	2	1	1	2	2	1	1	8	2	4	1	1	3				23
Occupational therapists	4	6	8	11	3	9	8	17	10	13	17	10	7	11	13	9	13	10	7	13	7				90
Operating department practitioners	0	4	2	4	1	0	2	2	0	0	0	1	1	1	0	0	1	4	3	5	3				18
Orthoptists	0	0	0	0	1	1	0	0	0	0	0	1	0	0	1	0	0	0	0	0	0				1
Paramedics	8	5	22	17	5	7	12	6	13	9	6	6	11	0	8	5	7	4	11	10	7				63
Physiotherapists	19	13	16	20	21	19	26	25	18	28	17	22	31	34	23	16	22	27	28	18	15				214
Practitioner psychologists	24	31	21	35	21	30	35	29	30	23	33	34	25	28	31	22	30	29	25	42	16				248
Prosthetists / orthotists	1	2	0	2	0	1	2	0	0	1	0	0	0	0	0	1	1	0	1	0	0				3
Radiographers	0	2	3	2	1	1	1	1	1	3	3	0	3	1	2	2	2	2	4	3	0				19
Social workers in England	4	5	11	9	14	5	9	13	5	8	4	13	10	11	7	7	11	21	29	76	31				203
Speech and language therapists	17	8	5	10	2	9	11	13	9	10	5	4	9	6	9	8	1	7	11	12	6				69



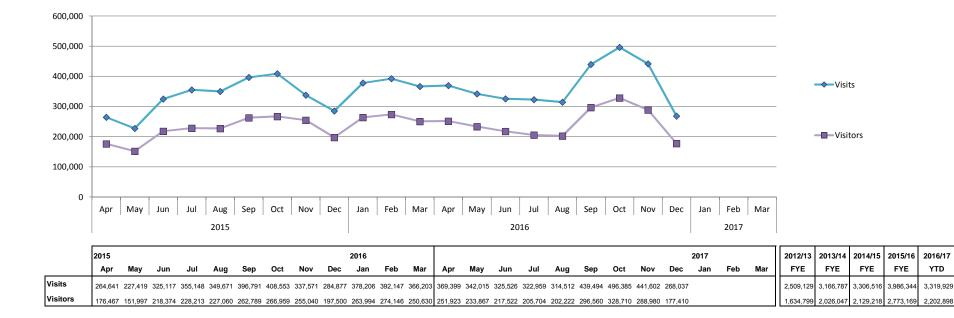
	2015									2016												2017		
	Apr	Мау	Jun	Jul	Aug	Sep	Oct	Nov	Dec	Jan	Feb	Mar	Apr	May	Jun	Jul	Aug	Sep	Oct	Nov	Dec	Jan	Feb	Mar
Arts therapists	0	0	6	0	16	202	0	0	0	0	0	0	20	0	35	0	27	0	8	7	0			
Biomedical scientists	0	0	6	0	0	30	2	60	0	1	0	0	20	25	0	0	4	20	6	3	23			
Chiropodists/ Podiatrists	0	0	6	0	0	0	0	50	0	0	0	0	0	0	68	0	0	0	26	3	0			
Clinical scientists	0	0	6	0	0	0	0	40	0	0	0	0	0	0	0	0	2	0	6	2	0			
Dietitians	0	0	6	1	132	30	0	0	0	25	0	11	0	0	0	0	67	0	7	2	0			
Hearing aid dispensers	0	0	6	0	0	0	20	0	0	2	0	40	0	0	0	0	20	0	6	2	0			
Occupational therapists	12	0	214	5	81	50	10	22	1	1	1	60	66	100	10	111	62	76	56	72	10			1
Operating Department Practitioners	0	0	156	41	151	60	10	5	0	30	31	35	30	50	0	32	0	10	6	2	50			1
Orthoptists	0	5	6	0	0	48	0	0	0	0	0	0	0	0	0	0	166	0	6	2	0			
Paramedics	1	25	201	258	45	2	0	0	0	110	0	0	61	100	62	0	2	0	6	2	30			
Physiotherapists	0	20	6	1	30	0	0	40	0	0	51	10	10	0	15	0	2	97	7	2	0			
Practitioner psychologists	1	10	37	247	393	151	0	26	0	13	0	150	0	46	26	100	120	66	96	2	0			
Prosthotists/Orthotists	0	0	6	0	0	0	0	0	0	0	0	0	0	0	0	0	0	0	6	2	0			
Radiographers	0	20	6	75	20	20	0	20	0	0	0	0	0	0	100	0	53	0	6	2	50			
Social workers in England	65	100	151	500	286	0	601	117	80	230	140	0	60	100	200	120	465	246	15	2	1			
Speech and language therapists	0	0	6	1	100	80	1	20	0	0	0	0	0	0	60	0	67	0	6	2	0			

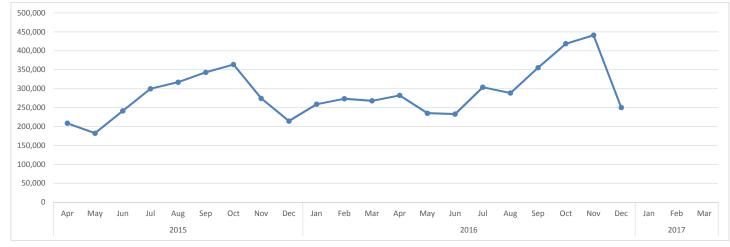
2012/13	2013/14	2014/15	2015/16	2016/17
FYE	FYE	FYE	FYE	YTD
	82	28	224	97
	83	55	99	101
	254	61	56	97
	3	0	46	10
	407	160	205	76
	22	61	68	28
	669	543	457	563
	262	395	519	180
	11	35	59	174
	842	775	642	263
	262	172	158	133
	252	231	1028	456
	87	13	6	8
	182	170	161	211
	3370	2627	2270	1209
	208	343	208	135



	2015									2016												2017		
	Apr	May	Jun	Jul	Aug	Sep	Oct	Nov	Dec	Jan	Feb	Mar	Apr	May	Jun	Jul	Aug	Sep	Oct	Nov	Dec	Jan	Feb	Mar
CPD and your registration	69	50	71	6	278	50	293	89	225	0	121	113	152	167	201	3	52	76	0	2	24			
Guidance on conduct and ethics for students	172	377	546	1209	1433	2526	246	222	1	292	60	0	0	0	3263	2471	1242	1456	97	202	21			
Standards of conduct, performance and ethics	11	3	255	230	814	627	268	176	111	1018	547	356	301	482	513	295	827	209	206	74	74			
Standards of proficiency (all 16 professions)	79	180	825	1129	1254	673	644	400	81	412	223	306	267	421	606	363	990	515	269	109	164			
Your guide to our standards for CPD	41	50	426	72	356	209	216	38	81	70	112	118	60	151	96	51	220	101	20	1	10			

2012/13	2013/14	2014/15	2015/16	2016/17
FYE	FYE	FYE	FYE	YTD
	3587	2724	1365	677
	7071	7874	7084	8752
	3368	2508	4416	2981
	6946	5769	6206	3704
	875	2321	1789	710





	2015									2016												2017			2012/13	2013/14	2014/15	2015/16	2016/17
	Apr	May	Jun	Jul	Aug	Sep	Oct	Nov	Dec	Jan	Feb	Mar	Apr	Мау	Jun	Jul	Aug	Sep	Oct	Nov	Dec	Jan	Feb	Mar	FYE	FYE	FYE	FYE	YTD
Page views	208,752	182,338	241,118	299,705	317,040	343,153	363,802	274,271	214,301	259,030	273,362	267,840	282,191	235,076	232,692	303,732	288,511	355,463	418,715	441,032	250,074				3,882,409	3,287,489	3,069,805	3,244,712	2,807,486

Health and Care Professions Council

1,366 1224 1130 1202 1286 1352 1356 923 724 889 1728 4827 1,486

myHCPC

cil Digital and social media - HCPC mobile apps (Check the Register and myHCPC) - active users for both Android and Apple users

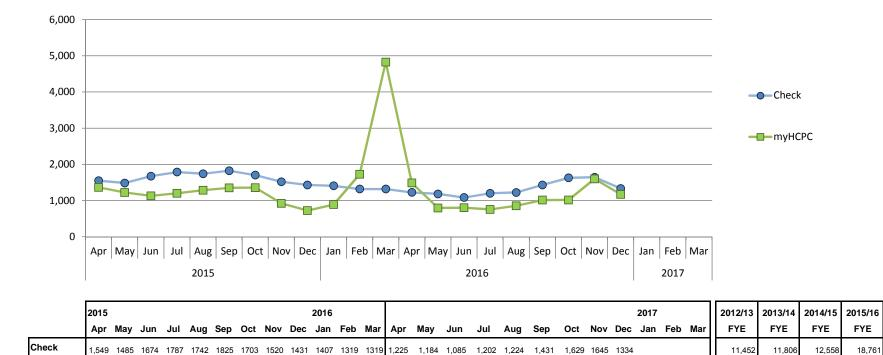
2016/17

YTD

13,965

11,959

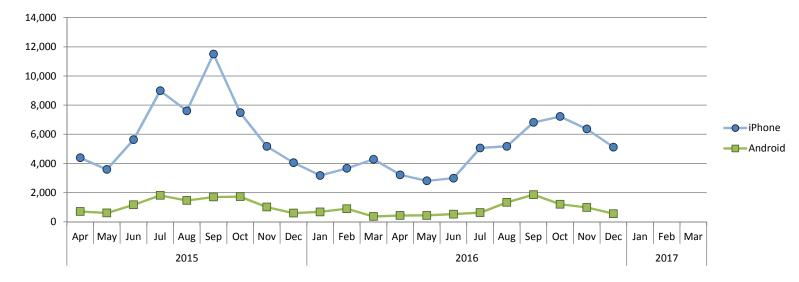
9,494



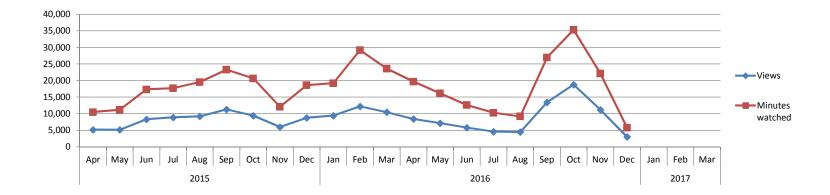
796 801

756

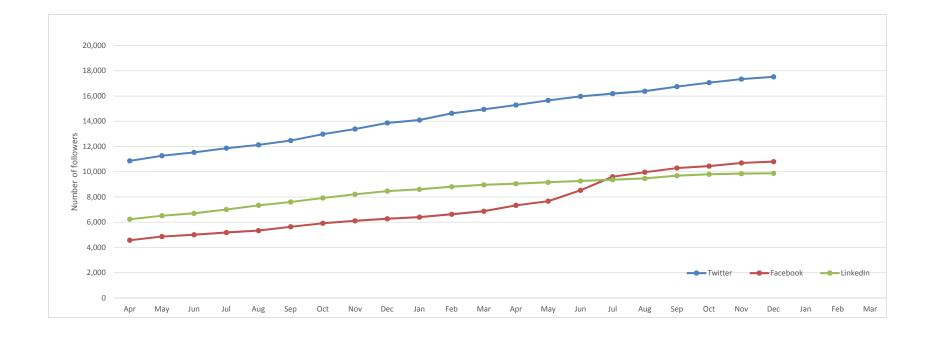
856 1,014 1,015 1,600 1,170



	2015									2016												2017			2	2012/13	2013/14	2014/15	2015/16	2016/17
	Apr	Мау	Jun	Jul	Aug	Sep	Oct	Nov	Dec	Jan	Feb	Mar	Apr	Мау	Jun	Jul	Aug	Sep	Oct	Nov	Dec	Jan	Feb	Mar		FYE	FYE	FYE	FYE	YTD
iPhone	4,396	3,595	5,638	8,993	7,613	#####	7,488	5,170	4,059	3,181	3,672	4,289	3,224	2,815	2,997	5,061	5,177	6,817	7,227	6,370	5,124					46,844	69,602	52,079	69,602	44,812
Android	707	606	1,169	1,815	1,466	1,707	1,727	1,016	599	677	897	369	430	436	523	632	1,334	1,864	1,207	987	556						7,417	12,690	12,755	7,969



	2015									2016												2017			Γ	2012/13	2013/14	2014/15	2015/16	2016/17
	Apr	May	Jun	Jul	Aug	Sep	Oct	Nov	Dec	Jan	Feb	Mar	Apr	May	Jun	Jul	Aug	Sep	Oct	Nov	Dec	Jan	Feb	Mar		FYE	FYE	FYE	FYE	YTD
Views	5,150	5,143	8,298	8,874	9,193	11,297	9,412	5,978	8,748	9,406	12,216	10,451	8,412	7,143	5,796	4,578	4,455	13,415	18,787	11,201	3,005						30,599	81,138	104,166	76,792
Minutes watched	10,478	11,174	17,326	17,688	19,548	23,286	20,661	12,080	18,620	19,200	29,181	23,598	19,699	16,152	12,613	10,287	9,183	26,968	35,329	22,153	5,789						41,659	164,331	222,840	158,173



	2015								2	2016											2	2017		
	Apr	May	Jun	Jul	Aug	Sep	Oct	Nov	Dec	Jan	Feb	Mar	Apr	Мау	Jun	Jul	Aug	Sep	Oct	Nov	Dec	Jan	Feb	Mar
Twitter	10,860	11,270	11,532	11,867	12,126	12,472	12,974	13,385	13,870	14,091	14,625	14,940	15,280	15,654	15,972	16,184	16,372	16,740	17,057	17,334	17,514			
Facebook	4,579	4,863	5,006	5,182	5,339	5,639	5,917	6,107	6,276	6,398	6,628	6,873	7,331	7,666	8,523	9,610	9,964	10,284	10,446	10,702	10,801			
LinkedIn	6.230	6.507	6.697	7.009	7.337	7.604	7.925	8.206	8.465	8.609	8.811	8.953	9.048	9.157	9.266	9.363	9.468	9.681	9.792	9.845	9.875			

Nov



Dec



HCPC Blog - top ten page views for the period of 25 December 2016 to 23 January 2017

25 Dec 2016 - 23 Jan 2017 C Now Day Week Month All time

Posts

Entry	Pageviews	
Students: what you need to know a 2 Sep 2015	480	
Professionalism in healthcare profe 23 Nov 2011, 2 comments	164	
Applying for HCPC registration? 22 Jul 2015	73	
The role of the HCPC fitness to pra 4 Oct 2016, 1 comment	72	_
6 things you should know about the 21 Aug 2015, 1 comment	67	
A journey of a thousand small steps 11 Feb 2014, 1 comment	50	-
Focus on Standard 7: Reporting an 6 Jun 2016, 4 comments	47	-
What happens at a fitness to practis 16 Nov 2015, 2 comments	38	-
Standards of proficiency for social 16 Jul 2012	37	-
SCPE and me 26 Jan 2016	30	-

HCPC Blog - top ten page views since blog established in September 2009

			May 2010 – January 2017	C	Now	Day	Week	Month	All time
osts									
Entry	Pageviews								
Professionalism in healthcare profe 23 Nov 2011, 2 comments	23816								
Students: what you need to know a 2 Sep 2015	6854								
Health, disability and becoming a h 2 Oct 2015	5059								
Accountability and the adult social c 27 Sep 2012	4649								
Standards of proficiency for social 16 Jul 2012	4380								
Applying for HCPC registration? 22 Jul 2015	4377								
Fitness to practise: advice for empl 14 Jul 2015, 2 comments	4165								
Why are our Standards of conduct, 27 Jan 2016	2714								
SCPE and me 26 Jan 2016	2697	-							
Focus on Standard eight: Be open 1 Apr 2016	2264								