

Council, 8 February 2017

Education Report

Executive summary and recommendations

Introduction

This report provides the Council with an update into the work of the Education Directorate in November and December 2016. Areas from the report to highlight are as follows:

- The number of approval cases continue to be lower than forecast in the current financial year, with annual monitoring and concerns cases broadly in line with forecast. The number of major change cases continues to be higher than forecast, but has levelled off slightly as activity was more in line with forecast in the last quarter.
- The number of approval cases scheduled for the first quarter of the next financial year (25) is significantly higher than the first quarter of this financial year (12). The schedules for the academic years 2015-16 and 2016-17 are broadly comparable, but the distribution of these visits are affecting the financial year comparisons. The profession profile and reasons for these visits remains very mixed, however is now evidence of the funding and commissioning changes to allied health profession provision in England beginning to impact the approval case numbers in the first quarter of the next financial year (April June 2017).
- The Directorate continues to see an increase in external stakeholder work in the area of higher and degree apprenticeships. This involves formal engagement with three trailblazer groups (biomedical scientists; chiropodists and social workers) and initial (expressions of interest) work with seven professions and Health Education England and Skills for Care.

Decision

The Council is asked to discuss the Education report

Appendices

Appendix 1 Education Narrative Report
Appendix 2 Education Management Information Pack

Date of paper 23 January 2017



Education Directorate – Management Commentary

The following provides an update about the work of the Education directorate in November and December 2016.

1. Approval process

- There were ten approval visits in November and December 2016 against a budgeted forecast of ten. In total we have 46 approval visits scheduled against a budgeted forecast of 60 in the 2016-17 financial year. This is a decrease of 14 visits against forecast (or 23% lower than expected this year). There are 14 approval visits scheduled in the remainder of the 2016-17 financial year (January March 2017) and given the pre-visit progression and liaison, it is unlikely that there will be significant change in these numbers at this stage.
- All five approvals cases previously reported as open from the 2015-16 academic year were closed in November and December 2016.
- There are now 55 active approval cases scheduled within the current 2016-17 academic year, (as increase of 2 from the data reported to the last Council meeting). Taking revisits (3) and resolved approval cases (5) into account, the total number of actual visits scheduled in the 2016-17 academic year is 55. This is broadly the same as the previous academic year (2015-16).
- The profession profile in the 2016-17 academic year remains more mixed than the last few academic years. Social worker programmes no longer dominate the schedule; however paramedic activity remains proportionately high. Dietitian, operating department practitioner, physiotherapist and practitioner psychologist programmes also have a more visible presence compared to recent academic years.
- The reason for programmes being visited in the 2016-17 academic year has tipped back in favour of new programmes. 52% of programmes to be visited are now new proposals, with the remaining 48% to existing programmes due to significant change. The reasons behind both new proposals and changes to exiting provision remain very diverse. The majority of approval cases are still linked to longer term developments (e.g. new provision at level six for operating department practitioners and paramedics; expansion of teaching partnership programme for social work) and routine changes (e.g. programme redesign; site relocations; changes to validating bodies). However, there are signs of the funding and commissioning changes for the allied health professions in England beginning to feature in the approval case numbers in the first quarter of the next financial year (April June 2017).
- The standards for the use by orthoptists of exemptions to sell and supply medicines were published in November 2016, and simultaneously the

approval process opened to any new proposed programmes in this area. We have communicated these developments to relevant stakeholders, including existing pre-registration orthoptist education providers. To date, we have received no requests.

2. Annual monitoring process

- There were 123 new annual monitoring submissions (55 audits and 68 declarations) received in November and December 2016, against a budgeted forecast of 61 (35 audits and 26 declarations). This increase of 62 submissions (200%) against forecast is primarily due manual manipulations in our IT system to address the office closure over Christmas/New Year. In practice, the majority of submissions were received when expected.
- There was one annual monitoring assessment day in November and December 2016, against a budgeted forecast of one. There were six audit submissions referred for consideration by correspondence in November and December 2016, against a budgeted forecast of seven submissions.
- In total we have had 113 audits and 153 declarations in the 2016-17 financial year to date. In total we have had 4 assessment days and 31 correspondence submissions, against a budgeted forecast of 7 and 28 respectively. This is a decrease of three assessment days against forecast (or 43% lower than expected year to date) and an increase of three postals against forecast (or 11% higher than expected year to date).
- The annual monitoring process for the current 2016-17 academic year has entered its peak period. Activities are primarily concentrated over the six month period - December 2016 to May 2017 – and include ten assessment days. The activity in the 2016-17 financial year transcends two academic years (2015-16 and 2016-17).

3. Major change process

- There were 58 new notifications in November and December 2016 against a budgeted forecast of 47. In total we have had 224 new notifications scheduled against a budgeted forecast of 130 year to date. This is an increase of 94 notifications against forecast (or 72% higher than expected year to date).
- There were 39 notifications referred to the full major change process in November and December 2016 against a budgeted forecast of 35. Many of these submissions were novel and complex in nature, as they were associated with the expansion of social work teaching partnerships and development of apprenticeships. In total we had 162 major change submissions, against a budgeted forecast of 110 year to date. This is an increase of 52 submissions against forecast (or 47% higher than expected year to date).

4. Concerns process

- There was one new concern in November and December 2016, against a budgeted forecast of one. In total we have received six new concerns against a budgeted forecast of six year to date.
- As of 31 December 2016, there were four active concerns; two at the initial enquiry stage and two at the investigation stage.

5. Liaison with external stakeholders

- Members of the directorate met with the following external stakeholders in November and December 2016.
- Society of Chiropodists & Podiatrists (2 November)
 The Head of Educational Development and Director of Policy and Standards met with members of the Society of Chiropodists & Podiatrists' College of Podiatry and Directorate of Podiatric Surgery to discuss podiatric surgery, and specifically the Society's intentions for qualifying training.
- QAA Professional Statutory Regulatory Body (PSRB) Forum (7 November) The Head of Educational Development attended this forum. It is a regular (six monthly) forum for PSRBs across all sectors and professions involved in higher education quality assurance. The forum is organised by the Quality Assurance Agency and UK IPG (UK Inter-Professional Group). At this forum, there were presentations and updates from DfE, HEFCE, UUK and QAA on changes to higher education policy, including the teaching excellence framework, employability and the key information set/unistats.
- Skills for Care (21 November)
 The Head of Educational Development met a number of individuals from Skills for Care and lead employers involved in the initial work (expression of interest stage) around developing standards and degrees apprenticeships for social workers. This meeting has resulted in a closer working relationship with the sector skills council, the lead education provider and membership of the trailblazer group.
- UK Healthcare Education Advisory Committee (UK HEAC) (25 November) The Head of Educational Development attended this meeting. The UK HEAC is an advisory committee to the higher education funding councils in England, Scotland and Wales and constituted of UK higher education institutions delivering healthcare programmes. The HCPC was invited to join the committee with observer status in spring 2016, alongside other professional regulators, commissioners and government representatives. UK HEAC meets three times a year. At this meeting, topics discussed included healthcare funding reform for the nursing, midwifery and the allied health professions in England, the expansion of medical education in England, changes to pharmacy education across the UK, the teaching excellence framework and Brexit implications for academic health workforce.
- College of Occupational Therapists (7 December)
 The Head of Educational Development met with the Associate Director at the College (with responsibility for education and research) to discuss current

and future plans around developing standards and degrees apprenticeships for occupational therapists. This meeting has resulted in a closer working relationship with the proposed trailblazer group and professional body.

6. Partners

- Three one day refresher visitor training sessions took place in November and December 2016. This completed the five planned refresher sessions for this financial year and reached 100 visitors.
- Work is currently underway for the final training session in this financial year.
 A two day new visitor training session will take place in February 2017, for recently recruited paramedic and educational psychologist visitors. This will ensure suitable numbers of visitors are maintained in these professions/modalities.

7. Systems

- Work has begun, with colleagues in IT, to agree an in house development process to allow routine improvements to our Microsoft Dynamics/SharePoint system. This was a long term benefit of the new system, with the goal to reduce reliance on external suppliers and instead exploit in-house expertise and experience for routine and low risk changes.
- Work is on-going, as part of a major project, to ensure our systems are updated to reflect recent legislative and policy changes linked to medicine legislation (e.g. use by orthoptists of exemptions, renaming of local anaesthetics and prescription).

8. Employees

- There are no changes or vacancies to report. The Department operated within the budgeted headcount (19) during November and December 2016.
- Many employees have engaged with learning and development opportunities in this period.



Education Directorate Management Information Pack

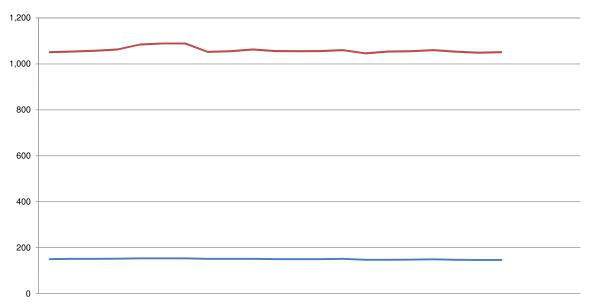
Abigail Gorringe
Director of Education

Activity in November and December 2016

Contents

1)	Number of approved programmes, by profession, April 2015 – March 2017	Page 9
2)	Overview of approval visits, April 2015 – March 2017	Page 10
3)	Reasons for approval visits, April 2015 – March 2017	Page 1
4)	Approval visits, by profession, April 2015 – March 2017	Page 12
5)	Overview of annual monitoring audit submissions, April 2015 – March 2017	Page 13
6)	Overview of annual monitoring declarations, April 2015 – March 2017	Page 14
7)	Overview of major change submissions, April 2015 – March 2017	Page 15
8)	Overview of concerns about approved programmes, April 2015 – March 2017	Page 16
9)	Overview of workload, Number of active cases, April 2015 – March 2017	Page 17
10)	Overview of workload, Number of resolved cases, April 2015 – March 2017	Page 18
11)	Overview of workload, Number of cancelled cases, April 2015 – March 2017	Page 19

Health and Care Professions Council Education Department Number of approved programmes, by profession April 2015 - March 2017



	2011/12	2012/13	2013/14	2014/15	2015/16	2016/17
Mar	FYE	FYE	FYE	FYE	FYE	YTD
	21	29	30	28	31	28
	49	60	57	55	65	62
	20	18	17	16	20	17
	1	3	3	3	3	3
	33	32	32	32	32	32
	18	15	18	20	22	19
	74	73	70	69	70	68
	34	35	34	34	38	37
	3	3	3	3	3	3
	50	50	49	53	77	77
	67	65	69	69	71	72
	95	91	91	93	102	104
	3	3	3	3	2	2
	56	53	51	50	51	54
		231	223	221	242	252
	32	31	30	31	34	33
	2	4	4	4	4	4
	9	9	10	9	8	6
	77	77	62	59	53	52
			86	89	93	94
		27	26	26	34	32
	C44	000	000	007	4 055	1051

Profession/entitlement	2015									2016												2017		
	Apr	May	Jun	Jul	Aug	Sep	Oct	Nov	Dec	Jan	Feb	Mar	Apr	May	Jun	Jul	Aug	Sep	Oct	Nov	Dec	Jan	Feb	Mar
Arts therapists	33	33	33	32	33	33	33	31	31	31	31	31	31	31	30	30	29	29	29	29	28			
Biomedical scientists	63	63	63	63	65	65	65	61	61	65	65	65	65	65	63	63	62	62	62	62	62			
Chiropodists/ Podiatrists	21	21	21	21	23	23	23	20	20	20	20	20	20	20	20	20	19	19	19	19	17			
Clinical scientists	3	3	3	3	3	3	3	3	3	3	3	3	3	3	3	3	3	3	3	3	3			
Dietitians	32	32	32	32	32	32	32	32	32	32	32	32	32	32	32	32	32	32	32	32	32			
Hearing aid dispensers	23	22	22	23	23	23	23	22	22	22	22	22	22	22	22	20	20	20	20	19	19			
Occupational therapists	73	73	71	73	73	73	73	70	70	70	70	70	70	71	71	71	70	70	69	69	68			
Operating Department Practitioners	40	40	40	40	42	42	42	37	38	38	38	38	38	37	37	38	38	38	37	37	37			
Orthoptists	3	3	3	3	3	3	3	3	3	3	3	3	3	3	3	3	3	3	3	3	3			
Paramedics	62	64	67	67	72	75	75	72	72	76	74	77	77	77	75	76	77	78	75	74	77			
Physiotherapists	70	69	68	70	70	71	71	70	70	70	70	71	71	70	70	70	71	71	71	71	72			
Practitioner psychologists	96	96	96	96	97	99	99	102	102	102	102	102	102	103	101	101	101	101	101	102	104			
Prosthotists/Orthotists	3	3	3	3	3	3	3	3	3	3	3	2	2	2	2	2	2	2	2	2	2			
Radiographers	52	52	52	52	52	52	52	50	50	50	50	51	52	53	52	52	54	54	54	54	54			
Social workers in England	248	249	250	250	256	255	255	241	243	245	243	242	242	243	242	250	251	253	253	252	252			
Speech and language therapists	35	36	36	36	36	36	36	34	34	34	34	34	34	34	34	34	34	34	33	33	33			
Prescription only medicines - administration	4	4	4	4	4	4	4	4	4	4	4	4	4	4	4	4	4	4	4	4	4			
Prescription only medicines – sale / supply	9	9	9	9	9	9	9	9	9	8	8	8	8	8	7	7	7	7	7	6	6			
Supplementary prescribing	59	59	58	59	59	59	59	59	59	59	56	53	53	52	52	52	52	52	52	52	52			
Independent prescribing	89	90	90	91	93	93	93	95	95	94	94	93	93	94	94	94	94	96	95	94	94			
Approved mental health professionals	33	33	36	36	36	36	36	34	34	34	34	34	34	36	32	32	32	32	32	32	32			
Podiatric surgery																								
Total approved programmes	1,051	1,054	1,057	1,063	1,084	1,089	1,089	1,052	1,055	1,063	1,056	1,055	1,056	1,060	1,046	1,054	1,055	1,060	1,053	1,049	1051			
Total approved education providers	150	151	151	152	153	153	153	151	151	151	150	150	150	151	147	147	148	149	147	146	146			

—Total approved programmes
—Total approved education providers

151

150

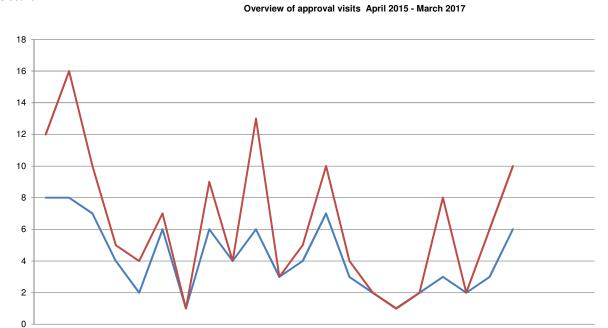
143

1,055

1051

146

Health and Care Professions Council

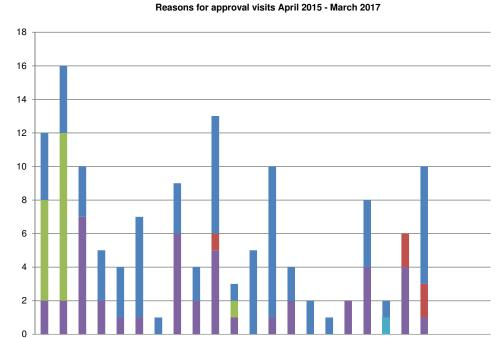


Number of visits	
Number of programmes visited	

Overview of approval visits	2015									2016												2017		
	Apr	May	Jun	Jul	Aug	Sep	Oct	Nov	Dec	Jan	Feb	Mar	Apr	May	Jun	Jul	Aug	Sep	Oct	Nov	Dec	Jan	Feb	Mar
Number of visits	8	8	7	4	2	6	1	6	4	6	3	4	7	3	2	1	2	3	2	3	6			
Number of programmes visited	12	16	10	5	4	7	1	9	4	13	3	5	10	4	2	1	2	8	2	6	10			

2011/12 FYE	2012/13 FYE	2013/14 FYE	2014/15 FYE	2015/16 FYE	2016/17 YTD
59	56	66	69	59	29
112	103	170	132	89	45

Health and Care Professions Council Education Department



Reason for programme visited	2015									2016												2017	
	Apr	May	Jun	Jul	Aug	Sep	Oct	Nov	Dec	Jan	Feb	Mar	Apr	May	Jun	Jul	Aug	Sep	Oct	Nov	Dec	Jan	Feb Ma
New programme (pre-registration)	4	4	3	3	3	6	1	3	2	7	1	5	9	2	2	1	0	4	1	0	7		
New programme (post-registration)	0	0	0	0	0	0	0	0	0	1	0	0	0	0	0	0	0	0	0	2	2		
Result of a new profession joining the HCPC register*	6	10	0	0	0	0	0	0	0	0	1	0	0	0	0	0	0	0	0	0	0		
Result of a major change to an existing programme	2	2	7	2	1	1	0	6	2	5	1	0	1	2	0	0	2	4	0	4	1		
Result of annual monitoring to an existing programme	0	0	0	0	0	0	0	0	0	0	0	0	0	0	0	0	0	0	1	0	0		
Total	12	16	10	5	4	7	1	9	4	13	3	5	10	4	2	1	2	8	2	6	10		

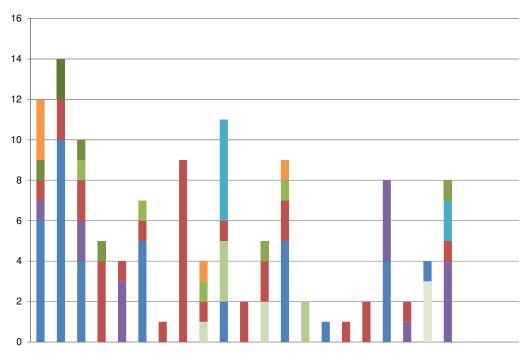
- New programme (postregistration)
- Result of a new profession joining the HCPC register*
- Result of a major change to an existing programme
- Result of annual monitoring to an existing programme

2011/12	2012/13	2013/14	2014/15	2015/16	2016/17
FYE	FYE	FYE	FYE	FYE	YTD
17	30	29	37	42	26
2	1	1	2	1	4
34	51	125	77	17	0
57	21	15	16	29	14
2	0	0	0	0	1
112	103	170	132	89	45

New programme (preregistration)

Practitioner Psychologists, July 2009 - July 2012
 Hearing Aid Dispensers, April 2010 - July 2012
 Social workers in England, August 2012 - July 2015
 Approved Mental Health Professionals, September 2013 - July 2015

Health and Care Professions Council Approval visits, by profession, April 2015 - March 2017 Education Department

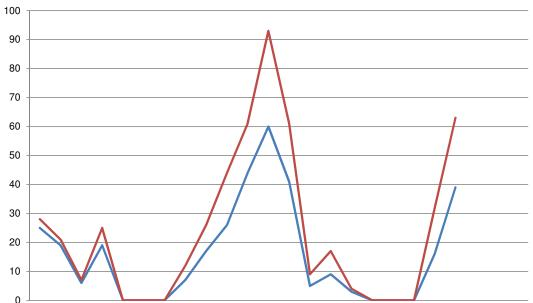


Profession/entitlement	2015	;								2016												2017		
	Apr	May	Jun	Jul	Aug	Sep	Oct	Nov	Dec	Jan	Feb	Mar	Apr	May	Jun	Jul	Aug	Sep	Oct	Nov	Dec	Jan	Feb	Mar
Arts therapists	0	2	0	0	0	0	0	0	0	0	0	0	0	0	0	0	0	0	0	0	0			
Biomedical scientists	3	0	0	0	0	0	0	0	1	0	0	0	1	0	0	0	0	0	0	0	0			
Chiropodists/ Podiatrists	1	0	1	0	0	0	0	0	0	0	0	0	0	0	0	0	0	0	0	0	0			
Clinical scientists	0	0	0	1	0	0	0	0	0	0	0	0	0	0	0	0	0	0	0	0	0			
Dietitians	0	0	0	0	0	0	0	0	0	0	0	0	0	0	0	0	0	0	0	0	1			
Hearing aid dispensers	0	0	0	0	0	0	0	0	0	0	0	1	0	0	0	0	0	0	0	0	0			
Occupational therapists	0	0	0	0	0	0	0	0	0	5	0	0	0	0	0	0	0	0	0	0	2			
Operating Department Practitioners	0	0	1	0	0	1	0	0	1	0	0	0	1	0	0	0	0	0	0	0	0			
Orthoptists	0	0	0	0	0	0	0	0	0	0	0	0	0	0	0	0	0	0	0	0	0			
Paramedics	1	2	2	4	1	1	1	9	1	1	2	2	2	0	0	1	2	0	1	0	1			
Physiotherapists	0	0	0	0	0	0	0	0	0	3	0	0	0	2	0	0	0	0	0	0	0			
Practitioner psychologists	1	0	2	0	3	0	0	0	0	0	0	0	0	0	0	0	0	4	1	0	4			
Prosthotists/Orthotists	0	0	0	0	0	0	0	0	0	0	0	0	0	0	0	0	0	0	0	0	0			
Radiographers	0	0	0	0	0	0	0	0	1	0	0	2	0	0	0	0	0	0	0	0	0			
Social workers in England	6	10	4	0	0	5	0	0	0	2	0	0	5	0	1	0	0	4	0	1	0			
Speech and language therapists	0	0	0	0	0	0	0	0	0	0	0	0	0	0	0	0	0	0	0	3	0			
Prescription only medicines - administration	0	0	0	0	0	0	0	0	0	0	0	0	0	0	0	0	0	0	0	0	0			
Prescription only medicines – sale / supply	0	0	0	0	0	0	0	0	0	0	0	0	0	0	0	0	0	0	0	0	0			
Supplementary prescribing	0	0	0	0	0	0	0	0	0	0	0	0	1	1	0	0	0	0	0	0	0			
Independent prescribing	0	0	0	0	0	0	0	0	0	0	0	0	0	1	1	0	0	0	0	2	0			
Approved mental health professionals	0	2	0	0	0	0	0	0	0	2	0	0	0	0	0	0	0	0	0	0	0			
Podiatric surgery											1	0	0	0	0	0	0	0	0	0	2			
Total - pre-registration	12	14	10	5	4	7	1	9	4	11	2	5	9	2	1	1	2	8	2	4	8			
Total - post-registration	0	2	0	0	0	0	0	0	0	2	1	0	1	2	1	0	0	0	0	2	2			
Grand total	12	16	10	5	4	7	1	9	4	13	3	5	10	4	2	1	2	8	2	6	10			

- Arts therapists
- Biomedical scientists
- Chiropodists/ Podiatrists
- Clinical scientists
- Dietitians
- Hearing aid dispensers
- Occupational therapists
- Operating Department Practitioners
- Orthoptists
- Paramedics
- Physiotherapists
- Practitioner psychologists
- Prosthotists/Orthotists
- Radiographers
- Social workers in England
- Speech and language therapists

0015/10	001011
2015/16	2016/17
FYE	YTD
2	0
4	1
2	1
1	0
2 4 2 1 0	1
	0
5	2
1 5 3 0	0 2 1
0	0 7 2 9 0 0
27	7
3	2
6	9
6 0	0
3 27	0
27	11
0 0 0 0	3
0	0
0	0
0	2
0	4
4	3 0 0 2 4 0
	2
84	2 37
5	45
89	45

Health and Care Professions Council Education Department Overview of annual monitoring audit submissions, April 2015 - March 2017



25 19 6 19 0 0 0 7 17 26 44 60 41 5 9 3 28 21 7 25 0 0 0 12 26 44 61 93 61 9 17 4

Type of submission

Number of audits (cases)

Number of programmes considered

Number of audits (cases)

considered

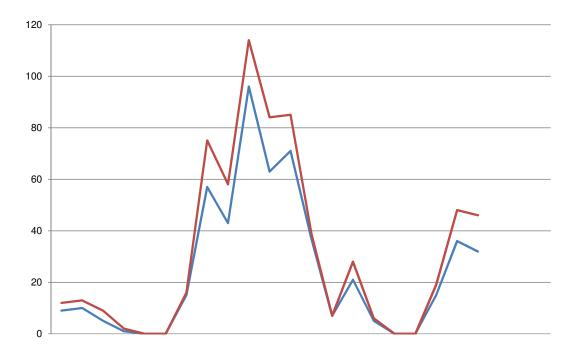
Number of programmes

2015									2016												2017		
Apr	May	Jun	Jul	Aug	Sep	Oct	Nov	Dec	Jan	Feb	Mar	Apr	May	Jun	Jul	Aug	Sep	Oct	Nov	Dec	Jan	Feb	Mar

0 0

2011/12	2012/13	2013/14	2014/15	2015/16	2016/17
FYE	FYE	FYE	FYE	FYE	YTD
163	199	222	209	223	113
206	282	268	286	317	186

Education Department Health and Care Professions Council Overview of annual monitoring declarations, April 2015 - March 2017



2011/12	2012/13	2013/14	2014/15	2015/16	2016/17
FYE	FYE	FYE	FYE	FYE	YTD
232	199	222	231	370	153
249	267	297	316	468	193

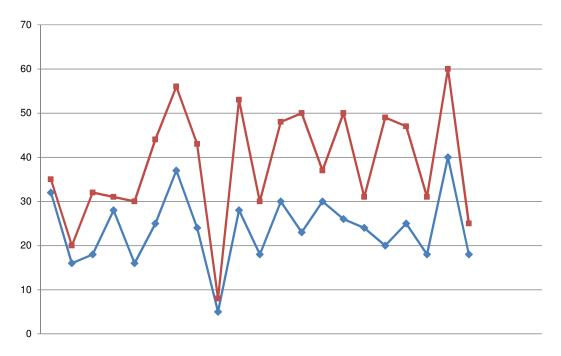
							2016												2017		
Apr May Jun	Jul	Aug	Sep	Oct	Nov	Dec	Jan	Feb	Mar	Apr	May	Jun	Jul	Aug	Sep	Oct	Nov	Dec	Jan	Feb	Mar
Number of declarations (cases) 9 10 5	1	0	0	15	57	43	96	63	71	37	7	21	5	0	0	15	36	32			
Number of programmes considered 12 13 9	2	0	0	16	75	58	114	84	85	39	7	28	6	0	0	19	48	46			

2011/12	2012/13	2013/14	2014/15	2015/16	2016/17
FYE	FYE	FYE	FYE	FYE	YTD

Number of declarations (cases)

Number of programmes considered

Health and Care Professions Council Overview of major change submissions, April 2015 - March 2017 Education Department

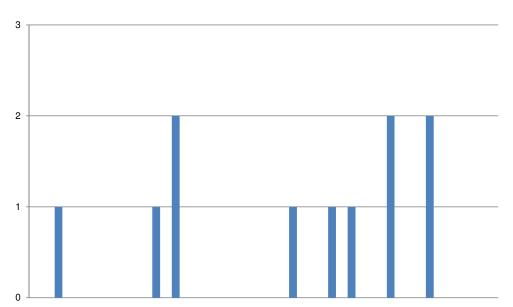


Number of notifications
(cases)

Number of	programmes
considered	

Overview of notifications	2015									2016												2017		
	Apr	May	Jun	Jul	Aug	Sep	Oct	Nov	Dec	Jan	Feb	Mar	Apr	May	Jun	Jul	Aug	Sep	Oct	Nov	Dec	Jan	Feb	Mar
Number of notifications (cases)	32	16	18	28	16	25	37	24	5	28	18	30	23	30	26	24	20	25	18	40	18			
Number of programmes considered	35	20	32	31	30	44	56	43	8	53	30	48	50	37	50	31	49	47	31	60	25			

2011/12	2012/13	2013/14	2014/15	2015/16	2016/17
FYE	FYE	FYE	FYE	FYE	YTD
174	146	157	200	277	224
311	266	250	398	430	380



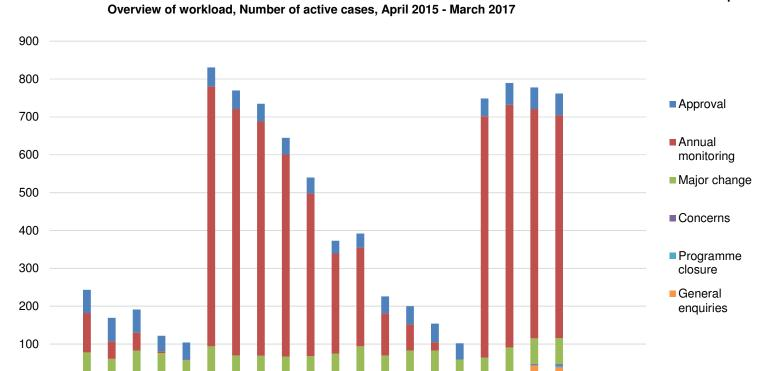
	2015									2016												2017		
	Apr	May	Jun	Jul	Aug	Sep	Oct	Nov	Dec	Jan	Feb	Mar	Apr	May	Jun	Jul	Aug	Sep	Oct	Nov	Dec	Jan	Feb	Mar
Number of concerns received	0	1	0	0	0	0	1	2	0	0	0	0	0	1	0	1	1	0	2	0	2			

Outcome of process	2015									2016												2017		
	Apr	May	Jun	Jul	Aug	Sep	Oct	Nov	Dec	Jan	Feb	Mar	Apr	May	Jun	Jul	Aug	Sep	Oct	Nov	Dec	Jan	Feb	Mar
Directed visit	0	0	0	0	0	0	0	0	0	0	0	0	0	0	0	0	0	0	0	0	0			
Approval process	0	1	0	0	0	0	0	0	0	0	0	0	0	0	0	0	0	0	0	0	0			
Major change process	0	0	0	0	0	0	0	0	0	0	0	0	0	0	0	0	0	0	0	0	0			
Annual monitoring process	0	0	0	0	0	0	0	0	0	0	0	0	0	0	0	0	0	0	0	0	0			
Withdrawn	0	0	0	0	0	0	1	0	0	0	0	0	0	0	0	0	0	0	0	0	0			
Unsubstantiated	0	0	0	0	0	0	0	2	0	0	0	0	0	0	0	1	1	0	1	0	0			
Pending	0	0	0	0	0	0	0	0	0	0	0	0	0	1	0	0	0	0	1	0	2			

■ Number of concerns received

	2011/12	2012/13	2013/14	2014/15	2015/16	2016/17	
	FYE	FYE	FYE	FYE	FYE	YTD	
	5	6	5	8	4	7	
Total number of approved progs	644	909	968	967	1,055	1,051	
% programmes affected by concerns	0.8%	0.7%	0.5%	0.8%	0.4%	0.7%	

2011/12	2012/13	2013/14	2014/15	2015/16	2016/17
FYE	FYE	FYE	FYE	FYE	YTD
0	0	0	1	0	0
1	0	1	0	1	0
1	0	0	0	0	0
0	0	0	0	0	0
0	0	0	0	1	0
3	6	4	7	2	3
0	0	0	0	0	4

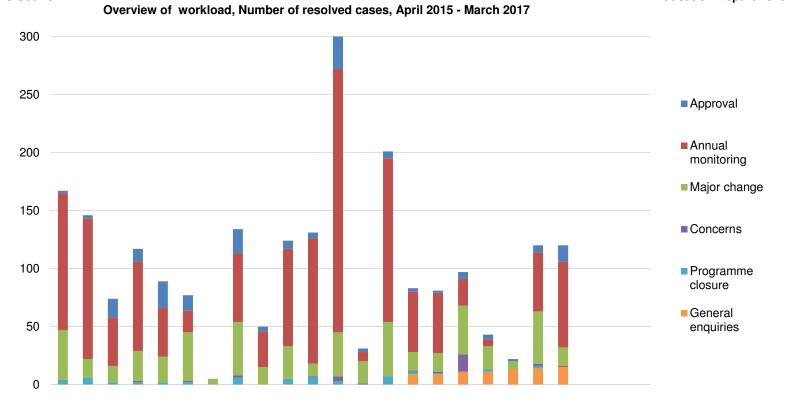


Work area	2015									2016												2017		
	Apr	May	Jun	Jul	Aug	Sep	Oct	Nov	Dec	Jan	Feb	Mar	Apr	May	Jun	Jul	Aug	Sep	Oct	Nov	Dec	Jan	Feb	Mar
Approval		61	62	61	41	45	50	49	47	44	42	34	37	45	48	49	43	47	58	57	57			
Annual monitoring		104	46	47	5	2	687	651	619	534	430	264	261	111	69	22	0	638	641	606	589			
Major change		69	55	77	73	53	85	66	62	59	66	69	85	66	73	71	48	53	64	67	69			
Concerns		3	3	3	2	1	2	2	2	3	2	2	1	2	1	1	2	2	5	3	4			
Programme closure		6	3	3	1	3	7	2	5	5	0	4	8	2	1	1	1	0	2	2	5			
General enquiries															8	10	8	9	20	43	38			
Total		243	169	191	122	104	831	770	735	645	540	373	392	226	200	154	102	749	790	778	762			

0

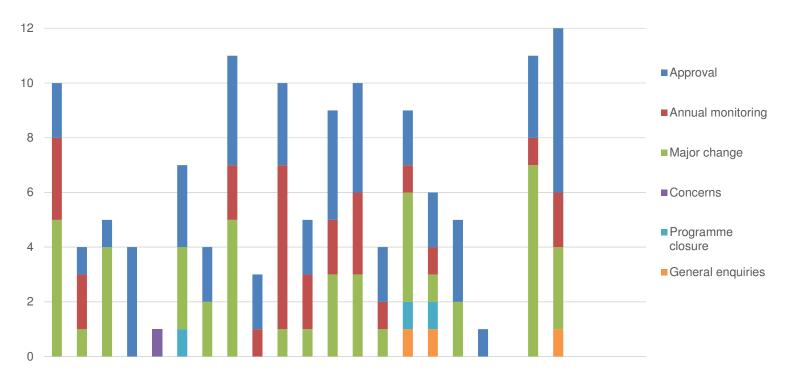
Ī	2015/16	2016/17
	FYE	YTD
	34	58
	264	641
	69	64
	2	5
	4	2
		20
	4,723	790

Health and Care Professions Council Education Department



Work area	2015									2016												2017		
	Apr	May	Jun	Jul	Aug	Sep	Oct	Nov	Dec	Jan	Feb	Mar	Apr	May	Jun	Jul	Aug	Sep	Oct	Nov	Dec	Jan	Feb	Mar
Approval	2	3	16	11	23	13	0	21	4	7	5	28	3	6	3	2	6	4	2	6	14			
Annual monitoring	118	121	42	77	42	19	0	59	31	84	108	227	8	141	52	52	23	6	0	51	74			
Major change	43	16	14	26	22	42	5	46	15	28	11	38	19	47	16	16	42	20	7	45	16			
Concerns	0	0	0	1	0	1	0	2	0	0	1	4	1	0	1	1	15	0	0	2	1			
Programme closure	4	6	2	2	2	2	0	6	0	5	6	3	0	7	2	1	0	2	0	2	0			
General enquiries															9	9	11	11	13	14	15			
Total	167	146	74	117	89	77	5	134	50	124	131	300	31	201	83	81	97	43	22	120	120	0	0	0

2015/16	2016/17
FYE	YTD
133	46
928	407
306	228
9	21
38	14
	82
1.414	798



Work area	,	2015									2016												2017		
		Apr	May	Jun	Jul	Aug	Sep	Oct	Nov	Dec	Jan	Feb	Mar	Apr	May	Jun	Jul	Aug	Sep	Oct	Nov	Dec	Jan	Feb	Mar
Approval		2	1	1	4	0	3	2	4	2	3	2	4	4	2	2	2	3	1	0	3	6			
Annual monitoring		3	2	0	0	0	0	0	2	1	6	2	2	3	1	1	1	0	0	0	1	2			
Major change		5	1	4	0	0	3	2	5	0	1	1	3	3	1	4	1	2	0	0	7	3			
Concerns		0	0	0	0	1	0	0	0	0	0	0	0	0	0	0	0	0	0	0	0	0			
Programme closure		0	0	0	0	0	1	0	0	0	0	0	0	0	0	1	1	0	0	0	0	0			
General enquiries																1	1	0	0	0	0	1			
Total		10	4	5	4	1	7	4	11	3	10	5	9	10	4	9	6	5	1	0	11	12	0	0	0

2015/16	2016/17
FYE	YTD
28	23
18	9
25	21
1	0
1	2
	3
73	58