Council, 24 September 2014

Communications Report

Executive summary and recommendations

Introduction

This report sets out the main activities of the Communications Department since the last meeting of Council. It includes statistical information and highlights key work undertaken across the range of communication channels.

health & care professions council

In particular, Appendix 1 highlights the communications work undertaken to provide social workers in England with information on our registration renewal and cpd audit processes.

Decision

The Council is requested to discuss the document.

Background information

None

Resource implications

The resources for the Department are set out in the annual workplan and budget 2014-15.

Financial implications

None

Appendices

Communications Report

Date of paper

11 September 2014

Events

Exhibitions: We will be attending the Care Show Birmingham in November where we will have the opportunity to talk to Care Home Managers and update them on our "Be Sure" campaign.

Meet the HCPC events: We will be visiting Antrim on 17 September and Newport on 2 October. Both events were fully booked within a week of the mailing.

Employer events: We are preparing for the last Employer event of 2014 in Belfast on 11 November.

Education seminars: We continue to work with the Education Department on the eight seminars which will be held from October to December. The focus will be social work programmes and service user and carer involvement.

Talks and presentations: We have undertaken several CPD talks (mainly to social workers) in Councils across the country as well as a conference in Guernsey on 17 June to talk about social media and its impact on registration. Whilst there we delivered a talk on CPD and will be doing the same in Jersey in October.

Media

Fitness to Practise media coverage: Coverage of FtP cases remains high as an overall proportion of our media coverage. In August, there was wide coverage of a physiotherapist who was found to have crossed physical boundaries with a patient. The Panel adjourned before deciding on the sanction, and this outcome is likely to generate further interest.

Media responses and monitoring: We issued:

- a statement on negative registers to Community Care and the Local Government Chronicle following the Demos Commission report into residential care. This recommended an industry-wide 'licence to practise' that could be suspended or revoked in cases of malpractice or abuse; and
- a general statement in response to the Rotherham report stating we were making enquiries with the Local Authority.

Campaigns

Tax relief campaign: Tax relief flyers are now included in certificate mailings to all registrants following renewal / application to the Register. A video is in development.

Publishing

Publications: We published the following in this period:

- revised versions of the Standards of education and training and its accompanying guidance document, to include standard 3.17 (published on 4 August 2014);
- updated standards of proficiency for hearing aid dispensers and paramedics (1 September 2014);
- main corporate annual report (17 July 2014);
- CPD audit report 2011- 2013 (1 September 2014).

HCPC In Focus: The August edition included renewal and CPD audit information for ODPs and social workers in England, our campaign to highlight how registrants can claim back tax, and information on the recruitment of four new Council members.

Communications - management commentary

Parliamentary

Health Select Committee: In line with the Committee's recommendations, we have written to those groups which we have previously recommended for regulation, as well as a number of social care and service user stakeholders. The aim is to develop the evidence base for extending regulation in preparation for our next hearing later this year.

Parliamentary monitoring: We continue to monitor relevant activity in Parliament:

- We wrote to Steven Gilbert MP, following his written parliamentary question on the actions taken by the Department of Health on recommendations made by the HCPC to extend statutory regulation to new groups.
- We have followed the progress of Jeremy Lefroy's Private Members Bill - Health and Social Care (Safety and Quality) which is scheduled for second reading in November.
- Geraint Davies MP has reintroduced his Private Members Bill 'Counsellors and Psychotherapists (Regulation) Bill' to the House of Commons, proposing regulation by HCPC. It is scheduled for second reading on 7 November 2014.

Party Conferences: As part of the Dods Health and Care Forum, we will co-host receptions and roundtables with health and social care organisations and parliamentarians at the three main party political conferences this autumn. Discussions will include our proposals for a negative registration scheme for social care workers and extending statutory regulation to further groups.

Stakeholders

Meetings: We attended a number of meetings in this period including: the Medicines and Healthcare Regulatory Authority; the Local Government Association group on Standards for employers of social workers; and the Association of Directors of Adult Social Services Workforce Development Group.

Professional bodies: During this period we supported the annual meetings with the British Society of Hearing Aid Audiologists, the British Psychological Society, The College of Social Work, the Institute of Biomedical Science, the Royal College of Speech and Language Therapists and the British Association of Social Workers.

Stakeholder activities: In July we emailed employers to highlight the updated website pages on temporary provision of services for health and care professionals visiting the UK from the EEA. We have also emailed professional bodies and stakeholders in September highlighting the publication of the CPD audit report and the Department of Health consultation on the regulation of non-medical public health specialists.

Web, digital and social media

Video content: Eight new videos have been uploaded to our YouTube channel, including CPD and renewal guidance, council recruitment promotion, and footage from our recent webinar.

Mobile apps: Our new '**My HCPC'** app has now been launched into app stores. The app allows registrants to access up-to-date information including their standards, guidance, video content

Communications - management commentary

and the latest from our various social media channels. The original app has been rebranded 'HCPC – Check the Register' to reflect its primary function, and differentiate it from our new app.

Website: We have revised the registration renewal content on the website, making it simpler and more dynamic by including video content and more images.

Web requests: We had a total of 98 web / digital requests including: record and edit system phone messages for Registration Department, office map and signage resources requested by Facilities Department, amendments to customer service pages, update of professional indemnity information and testing for new web infrastructure.

Web deployment: Scoping is underway for the next web deployment with potential updates to include a mobile friendly version of the website, revision of our audience pages and improvements to our statistical reporting.

Internal communications

Major projects support: An internal communications plan to support the registration review of processes and system was produced in August and implementation of activities has started.

Internal communications function: We have appointed an Internal Communications Manager who joined in August. A review of all our internal communications activities will be conducted to inform the development of an internal communications strategy. The review will include seeking feedback and ideas from a variety of colleagues.

Channels: Robert Templeton will be talking to employees about the social work profession at a Lunch & Learn on 26 September.

Organisation-wide activities

Council recruitment: A press release was issued to key target media including regional media in Wales and Northern Ireland. We also promoted this recruitment via Twitter, Facebook and LinkedIn which linked to the application page on the website. We also published a blog piece by Anna van der Gaag and produced a film which has achieved 590 views to date. We also highlighted recruitment through emails to a targeted stakeholder list.

Professional indemnity: In addition to coverage of the new professional indemnity legislation in most of the professional press, we supported communicating the new requirements through emails and briefings to stakeholder contacts.

Communications – management commentary

Appendix 1 on social worker renewals and cpd audits

We are undertaking a range of communications work to ensure social workers are aware of our renewal requirements, and to support them through their first CPD audit.

Digital

- <u>www.hcpc-uk.org/registrants/renew/</u> has been created as a hub with links to all of our new and updated online resources (including a downloadable timeline, FAQs and videos).
- Registration renewal webpages reviewed and refreshed.
- 3 new videos have been created which provide specific guidance on registration renewal. These join the 6 CPD videos already published on our You Tube channel.
- Information has been published on the websites of the British Association of Social Workers (BASW) and The College of Social Work (TCSW).

Events

- Almost 700 registrants signed up for the two webinars on renewal and CPD (11September). There will be a further two webinars for those selected for CPD audit (25 September).
- Two joint events with BASW on 1 September were fully booked with 200 participants.
- One-off renewal and CPD presentations (eg Lambeth, Lewisham, Camden, Hackney, Barking and Dagenham, Sutton, Thurrock, York, Guernsey, Jersey).

Media

- E-shot with Community Care (1 September) to 60,000 social workers, and banner adverts on the Community Care website.
- Various items published on Community Care website including step by step guides to renewing and the audit process, CPD videos, and a 'Ready for re-registration' guide.
- Sanctuary blog piece written by Council member Robert Templeton published in July.
- Article published in TCSW online journal in September.
- Social media reminders and information published regularly on Twitter and Facebook.
- Online forum discussions with Sanctuary Social Care (19 August and another scheduled in October).
- Tweetchat with Social Work Social Care Media (9 September) where we tweeted alongside SWSCMedia and BASW.
- Online forum discussion with TCSW members (15 September).

Stakeholder activities

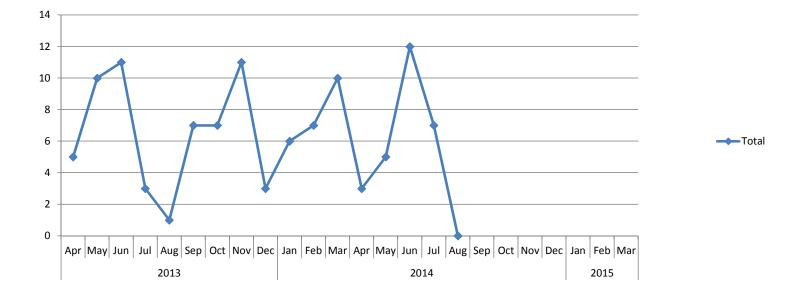
- Free A5 renewal flyers produced and mailed to employers.
- Stakeholder email sent to social work employers 1 July, followed by regular updates to professional bodies / stakeholders / professional media during the renewals period.



Communications Department Management Information Pack

Jacqueline Ladds, Director of Communications September 2014

Events	
Overview of events	9
Attendees at Meet the HCPC events – delegates by profession	10
Media	
Media coverage – by month	11
Media coverage – to date	12
Publishing	
Public awareness packs requested	13
HCPC in Focus – number of new subscribers	14
HCPC registration logo – number of downloads	15
Top five requested publications	16
Standards of proficiency – hard copies requested, by profession	17
Web	
HCPC website visits	18
Register search activity - search result page views	19
Digital and social media	
HCPC mobile app – active users	20
HCPC mobile app – Register searches	21
HCPC YouTube channel activity	22
Twitter - followers	23
Twitter - followers vs tweets	24
Facebook	25



	2013							:	2014											201	5	ן ר	2010/11	2011/12	2012/13	2013/14	2014/15
	Apr M	/lay J	un J	ul Au	g Sep	Oct	Nov I	Dec	Jan	Feb	Mar	Apr	Мау	Jun	Ju	ul A	ug Sep O	Oct N	ov De	ec Ja	n Feb Ma	r	FYE	FYE	FYE	FYE	YTD
Exhibition stands	1	1	2	0 () 2	1	1	0	0	1	1	1	1	1	l –	0	0						32	26	16	10	3
Presentations, talks and																											
seminars (1)	2	6	6	3	I 3	3	6	2	5	2	5	1	3	Ş)	7	0						23	16	47	44	20
Meet the HCPC (2)	2	0	0	0 () 1	1	0	0	0	1	2	0	0	1		0	0						8	9	10	7	1
Employer events	0	1	1	0 (0 0	0	1	0	0	1	1	0	1	1	1	0	0						5	6	6	5	2
Education seminars	0	0	0	0 () 1	2	1	0	1	1	0	0	0	()	0	0							6	12	6	0
Stakeholder events	0	2	2	0 (0 0	0	2	1	0	1	1	1	0	()	0	0							0	3	9	1
Total	5	10	11	3	7	7	11	3	6	7	10	3	5	12	2	7	0						68	63	94	81	27

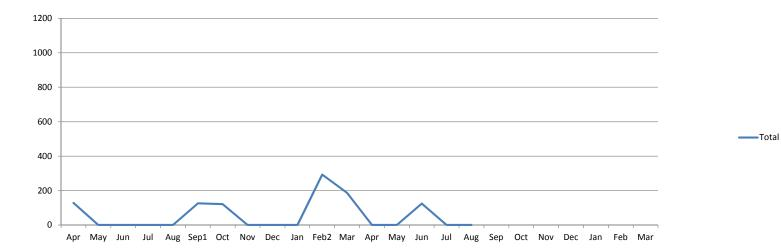
(1) Presentations, talks and seminars given to any stakeholder group (including webinars)

(2) 2 events on 1 day

2009-2012

Exhibitions stands and talks given at exhibitions, conferences, party conferences and fringe events are grouped together. From 2012 separated into exhibition stands and presentations Presentations given to any stakeholder group, including, amongst others, students, registrants, professional groups, members of the public, etc.

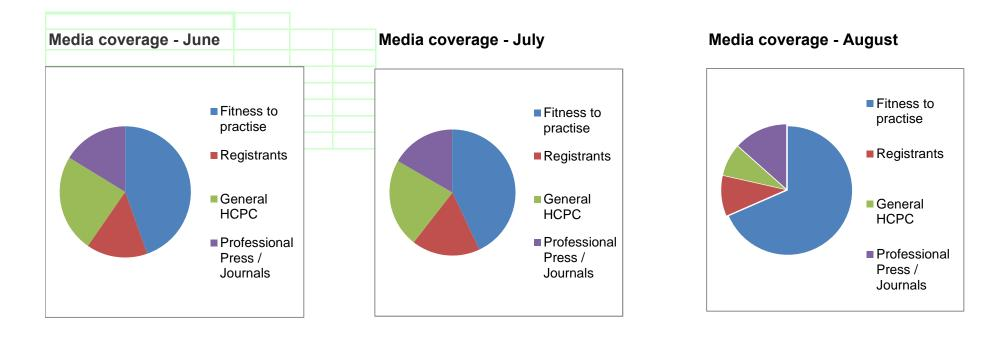
Events - Attendees at Meet the HCPC events - delegates by profession



	2013									2014												2015			20	010/11	2011/12	2012/13	2013/14	2014/15
	Apr	Мау	Jun	Jul	Aug	Sep ¹	Oct	Nov	Dec	Jan	Feb ²	Mar	Apr	Мау	Jun	Jul	Aug	Sep	Oct	Nov	Dec	Jan	Feb	Mar		FYE	FYE	FYE	FYE	YTD
Arts therapists	1	0	0	0	0	7	10	0	0	0	0	2	0	0	2	0	0									8	17	9	20	2
Biomedical scientists	7	0	0	0	0	9	19	0	0	0	8	3	0	0	7	0	0									54	57	22	46	7
Chiropodists	11	0	0	0	0	15	10	0	0	0	14	19	0	0	13	0	0									115	63	28	69	13
Clinical scientists	0	0	0	0	0	7	4	0	0	0	0	0	0	0	0	0	0									15	12	1	11	0
Dietitians	4	0	0	0	0	3	2	0	0	0	5	4	0	0	0	0	0									20	18	10	18	0
Hearing aid dispensers	0	0	0	0	0	2	2	0	0	0	2	6	0	0	2	0	0									34	13	5	12	2
Occupational therapists	6	0	0	0	0	22	10	0	0	0	23	21	0	0	9	0	0									162	181	71	82	9
Operating department practitioners	1	0	0	0	0	2	1	0	0	0	2	5	0	0	4	0	0									22	13	6	11	4
Orthoptists	0	0	0	0	0	0	1	0	0	0	1	2	0	0	2	0	0									9	6	5	4	2
Paramedics	4	0	0	0	0	10	11	0	0	0	6	7	0	0	8	0	0									77	46	15	38	8
Physiotherapists	17	0	0	0	0	16	21	0	0	0	23	38	0	0	8	0	0									196	129	51	115	8
Practitioner psychologists	8	0	0	0	0	2	15	0	0	0	3	9	0	0	6	0	0									60	34	17	37	6
Prosthetists / orthotists	0	0	0	0	0	3	2	0	0	0	1	1	0	0	0	0	0									7	3	0	7	0
Radiographers	10	0	0	0	0	11	6	0	0	0	18	6	0	0	5	0	0									57	35	29	51	5
Social workers in England	52	0	0	0	0	5	1	0	0	0	79	47	0	0	58	0	0									0	0	2156	184	58
Speech and language therapists	3	0	0	0	0	2	2	0	0	0	3	9	0	0	0	0	0									37	21	9	19	0
Other/Unknown	4	0	0	0	0	9	4	0	0	0	105	8	0	0	0	0	0									22	28	7	130	0
Total	128	0	0	0	0	125	121	0	0	0	293	187	0	0	124	0	0									895	676	2441	854	124

1. Online and in person attendees - Meet the HCPC Perth

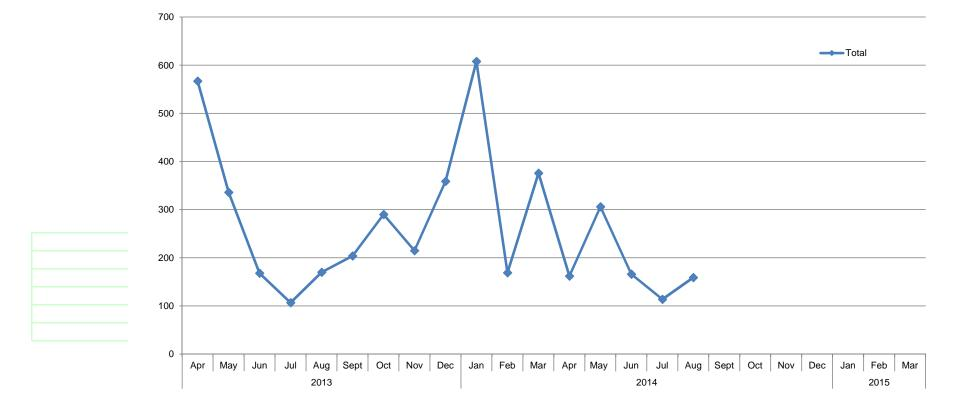
2. Online and in person attendees - Meet the HCPC Preston (online- 102 views in total)



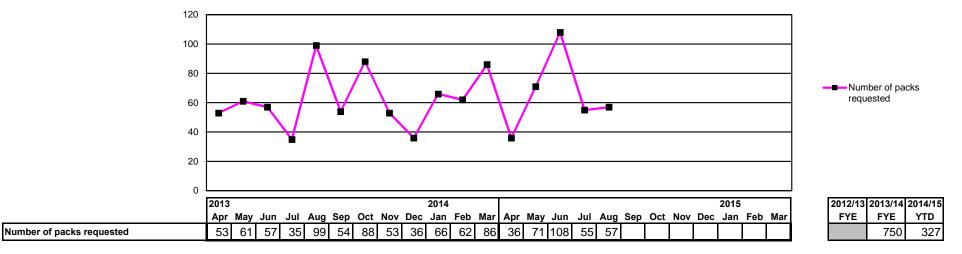
Month: June	
Category	Volume
Fitness to practise	74
Registrants	25
General HCPC	40
Professional Press / Journals	27
Emerging professions	0
Broadcast	0
TOTAL	166

Month: July	
Category	Volume
Fitness to practise	49
Registrants	20
General HCPC	26
Professional Press / Journals	19
Emerging professions	0
Broadcast	0
TOTAL	114

Month: August	
Category	Volume
Fitness to practise	102
Registrants	15
General HCPC	12
Professional Press / Journals	20
Emerging professions	9
Broadcast	1
TOTAL	159



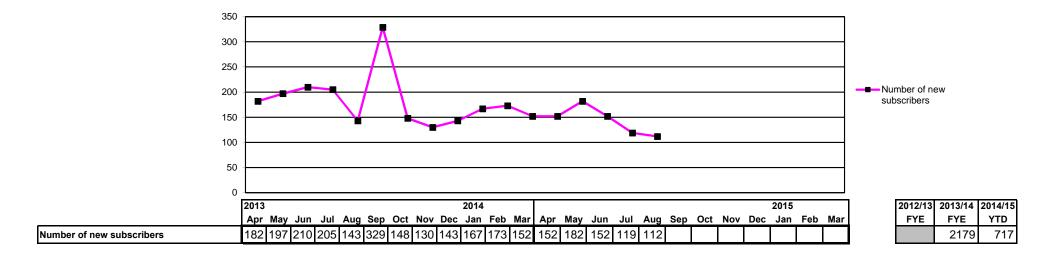
	2013									2014												2015]	2012/13	2013/14	2014/15
Coverage type	Apr	Мау	Jun	Jul	Aug	Sept	Oct	Nov	Dec	Jan	Feb	Mar	Apr	Мау	Jun	Jul	Aug	Sept	Oct	Nov	Dec	Jan	Feb	Mar		FYE	FYE	YTD
Fitness to practise	515	261	97	50	65	101	225	103	292	517	69	293	45	212	74	49	102										2588	482
Registrants	2	20	30	11	28	44	19	26	17	25	22	21	15	28	25	20	15										265	103
General HCPC	37	29	5	11	47	24	19	19	5	19	26	10	80	29	40	26	12										251	187
Professional Press / Journals	12	21	32	31	30	33	22	30	39	39	45	52	21	37	27	19	20										386	124
Emerging professions	0	2	3	4	0	2	0	4	1	7	3	0	1	0	0	0	9										26	5 10
Broadcast	1	3	1	0	0	0	5	33	3	1	4	0	0	0	0	0	1										51	1
Total	567	336	168	107	170	204	290	215	359	608	169	376	162	306	166	114	159]		3569	907



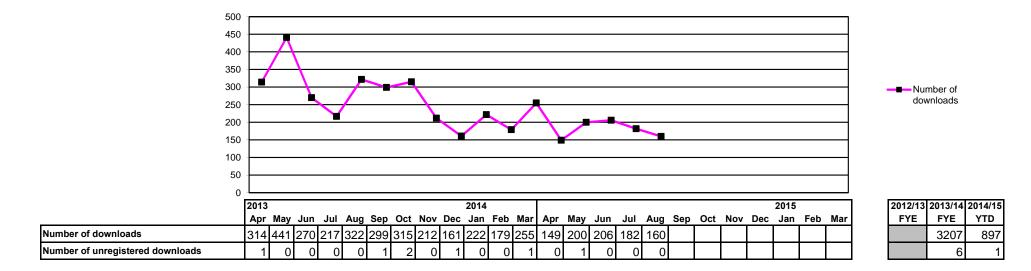
One public awareness pack consists of 25 public awareness leafets, two public awareness posters, one renewal reminder poster and one promoting your HCPC registration leaflet

Number of packs requested per month by profession

	2013									2014												2015			
Profession	Apr	Мау	Jun	Jul	Aug	Sep	Oct	Nov	Dec	Jan	Feb	Mar	Apr	Мау	Jun	Jul	Aug	Sep	Oct	Nov	Dec	Jan	Feb	Mar	Total
Arts Therapists	1	3	0	0	0	0	2	5	0	0	0	6	1	4	6	1	1								13
Biomedical scientists	1	3	4	0	2	1	6	5	0	2	3	0	2	0	12	0	1								15
Chiropodists	19	16	6	7	27	14	16	13	10	20	1	16	7	17	25	32	25								106
Clinical scientists	0	0	0	0	0	0	2	0	0	0	0	0	0	0	1	4	0								5
Dietitians	0	0	3	0	1	0	0	0	1	1	0	2	0	11	2	0	0								13
Hearing aid dispensers	0	0	0	0	0	0	0	0	0	0	0	0	0	0	8	0	0								8
Occupational therapists	0	3	4	1	14	12	6	4	1	3	0	0	1	0	0	1	2								4
Operating department practitioners	2	1	0	0	10	0	4	1	0	0	12	3	0	0	5	0	0								5
Orthoptists	0	0	1	0	2	0	0		0	0	0	0	0	0	5	0	0								5
Paramedics	5	3	3	4	4	1	1	0	2	4	0	6	0	2	5	0	0								7
Physiotherapists	9	8	11	6	14	10	13	9	4	6	27	32	8	15	19	1	4								47
Practitioner psychologists	0	0	0	0	0	0	0	0	0	0	0	0	0	0	0	0	0								0
Prosthetists / orthotists	0	0	2	0	0	2	2	0	0	0	0	0	0	0	3	0	0								3
Radiographers	0	0	0	0	1	0	1	1	3	14	2	7	4	1	0	0	0								5
Social workers in England	4	5	2	5	4	3	13	3	7	6	14	9	7	6	6	6	5								30
Speech and language therapists	0	0	0	5	6	8	4	5	5	1	0	0	0	1	0	0	5								6
Other	12	19	21	7	14	3	18	7	3	9	3	5	6	14	11	10	14								55

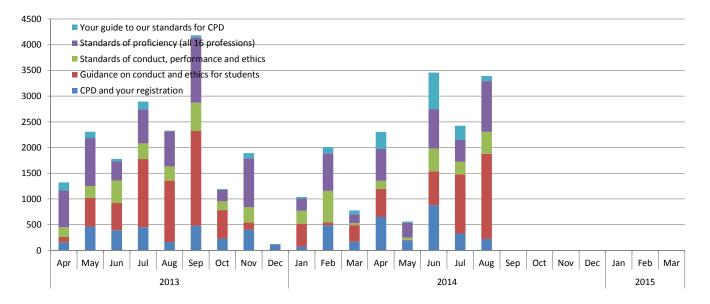


Total number of subscribers to HCPC In Focus (includes unsubscribes) 24,504



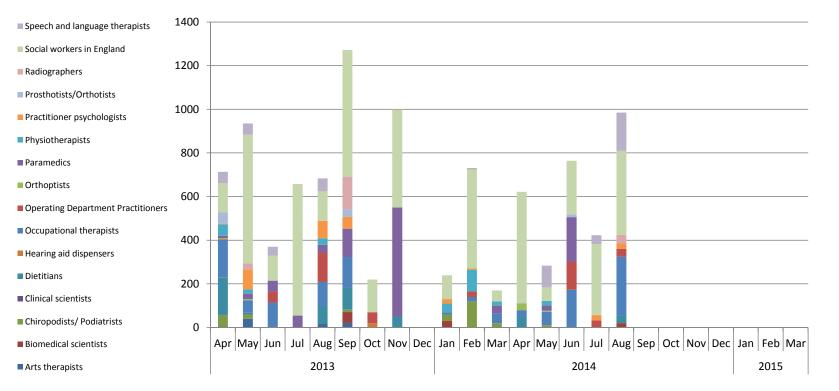
Downloads by profession

	2013									2014												2015			1
	Apr	May	Jun	Jul	Aug	Sep	Oct	Nov	Dec	Jan	Feb	Mar	Apr	May	Jun	Jul	Aug	Sep	Oct	Nov	Dec	Jan	Feb	Mar	Total
Arts Therapists	16	15	20	6	9	18	17	13	8	23	10	16	12	23	17	12	15								79
Biomedical scientists	4	5	4	2	4	0	4	13	6	4	2	0	1	0	1	1	1								4
Chiropodists	42	31	21	26	43	29	49	33	31	24	14	32	14	36	39	47	43								179
Clinical scientists	1	0	11	1	1	14	6	7	5	3	0	4	1	0	0	2	1								4
Dietitians	18	9	10	7	10	7	6	8	6	12	2	10	12	13	16	10	9								60
Hearing aid dispensers	9	5	3	4	3	-		4	0	1	2	6	0	0	6	1	6								13
Occupational therapists	23	12	8	13	15	18	55	16	17	8	12	17	5	7	17	13	9								51
Operating department practitioners	1	0	1	0	3	0	3	2	0	1	5	0	0	3	2	0	1								6
Orthoptists	1	0	0	0	5	2	0	0	0	0	0	0	0	1	0	0	0								1
Paramedics	24	14	31	30	78	39	20	15	9	9	6	19	15	14	16	12	9								66
Physiotherapists	17	42	40	54	29	32	39	30	17	38	41	46	32	34	36	29	20								151
Practitioner psychologists	51	243	89	49	68	61	62	41	34	46	58	74	- 38	38	34	32	31								173
Prosthetists / orthotists	8	3	0	1	0	6	0	1	2	1	0	1	0	5	0	0	0								5
Radiographers	24	5	3	2	2	1	3	3	3	16	4	2	2	3	2	1	3								11
Social workers in England	14	28	13	8	17	16	19	11	17	16	10	9	5	14	5	14	9								47
Speech and language therapists	61	29	16	14	35	53	31	15	6	10	13	19	12	9	15	8	3								47



	2013									2014												2015			2012/13	2013/14	2014/15
	Apr	Мау	Jun	Jul	Aug	Sep	Oct	Nov	Dec	Jan	Feb	Mar	Apr	Мау	Jun	Jul	Aug	Sep	Oct	Nov	Dec	Jan	Feb	Mar	FYE	FYE	YTD
CPD and your registration	157	464	390	450	160	480	230	405	114	75	492	170	651	195	880	330	222									3587	2278
Guidance on conduct and ethics for students	102	560	530	1328	1196	1842	555	137	4	445	51	321	543	11	656	1147	1656									7071	4013
Standards of conduct, performance and ethics	192	226	440	305	278	550	170	300	2	250	615	40	158	46	447	248	428									3368	1327
Standards of proficiency (all 16 professions)	714	935	370	658	684	1272	220	950	2	240	731	170	622	284	764	423	985									6946	3078
Your guide to our standards for CPD	158	120	50	154	8	40	20	100	0	30	120	75	330	25	712	276	100									875	1443

Publishing - Standards of proficiency - hard copies requested, by profession

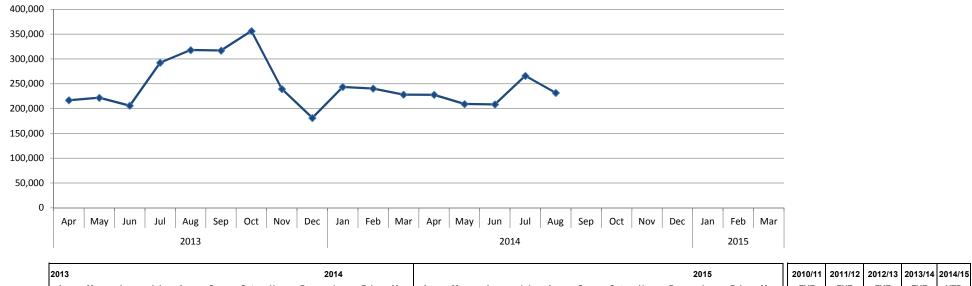


	2013									2014												2015		
	Apr	Мау	Jun	Jul	Aug	Sep	Oct	Nov	Dec	Jan	Feb	Mar	Apr	Мау	Jun	Jul	Aug	Sep	Oct	Nov	Dec	Jan	Feb	Mar
Arts therapists	2	40	0	0	19	21	0	0	0	0	0	0	0	1	0	0	0							
Biomedical scientists	2	0	0	0	0	50	0	0	1	30	0	0	0	0	0	0	20							
Chiropodists/ Podiatrists	52	20	0	0	0	12	0	0	0	30	120	20	0	10	0	0	0							
Clinical scientists	2	0	0	0	0	0	0	0	1	0	0	0	0	0	0	0	0							
Dietitians	169	8	0	0	80	100	0	50	0	0	0	0	50	0	0	0	35							
Hearing aid dispensers	2	0	0	0	0	0	20	0	0	0	0	0	0	0	0	0	0							
Occupational therapists	172	57	115	0	110	140	0	0	0	10	20	45	30	61	173	0	270							
Operating Department Practitioners	2	0	50	0	135	0	50	0	0	0	25	0	0	0	130	32	35							
Orthoptists	6	5	0	0	0	0	0	0	0	0	0	0	30	5	0	0	0							
Paramedics	12	25	50	55	35	130	0	500	0	0	0	35	1	25	203	0	0							
Physiotherapists	52	20	0	0	30	0	0	0	0	40	100	20	0	20	0	0	0							
Practitioner psychologists	2	90	0	0	80	54	0	0	0	20	6	0	0	0	0	25	25							
Prosthotists/Orthotists	52	0	0	0	0	35	0	0	0	0	0	0	0	0	13	0	0							
Radiographers	2	30	0	0	0	150	0	0	0	0	0	0	0	0	0	1	40							
Social workers in England	133	590	115	603	135	580	150	450	0	110	454	50	511	62	245	325	385							
Speech and language therapists	52	50	40	0	60	0	0	0	0	0	6	0	0	100	0	40	175							

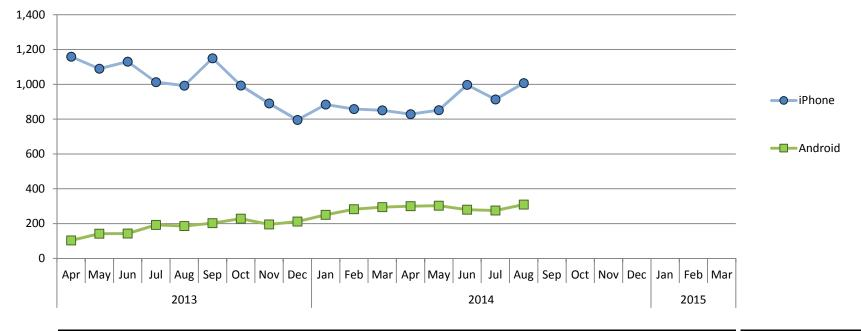
2012/13	2013/14	2014/15
FYE	FYE	YTD
	82	1
	83	20
	254	10
	3	0
	407	85
	22	0
	669	534
	262	197
	11	35
	842	229
	262	20
	252	50
	87	13
	182	41
	3370	1528
	208	315



Health and Care Professions Council

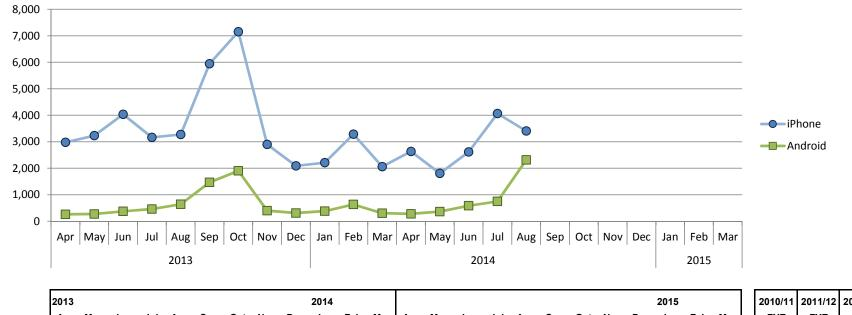


	2013	2013 2014												2015											2010/11	2011/12	2012/13	2013/14	2014/15
	Apr	Мау	Jun	Jul	Aug	Sep	Oct	Nov	Dec	Jan	Feb	Mar	Apr	Мау	Jun	Jul	Aug	Sep	Oct	Nov	Dec	Jan	Feb	Mar	FYE	FYE	FYE	FYE	YTD
Page views	216,705	221,799	205,684	292,324	317,873	316,866	356,272	239,490	181,046	243,448	240,197	228,034	227,751	209,093	208,276	265,876	231,569										3,882,409	########	#######

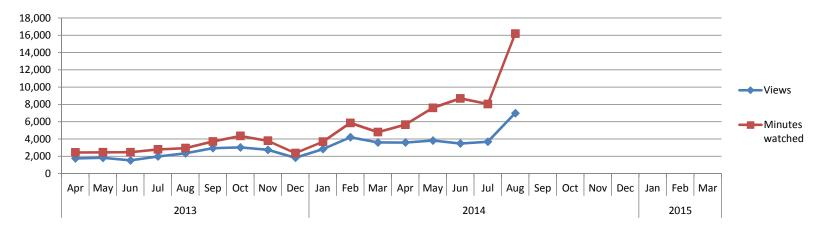


	2013									2014												2015			2010/11	2011/12	2012/13	2013/14	2014/15
	Apr	Мау	Jun	Jul	Aug	Sep	Oct	Nov	Dec	Jan	Feb	Mar	Apr	Мау	Jun	Jul	Aug	Sep	Oct	Nov	Dec	Jan	Feb	Mar	FYE	FYE	FYE	FYE	YTD
iPhone	1,159	1090	1130	1013	992	1150	993	890	796	884	858	851	829	852	997	913	1007										11,452	11,806	4,598
Android	103	142	143	192	186	202	228	195	212	250	282	294	300	303	280	275	309											2,429	1,467

Health and Care Professions Council



	2013									2014												2015			2	2010/11	2011/12	2012/13	2013/14	2014/15
	Apr	Мау	Jun	Jul	Aug	Sep	Oct	Nov	Dec	Jan	Feb	Mar	Apr	Мау	Jun	Jul	Aug	Sep	Oct	Nov	Dec	Jan	Feb	Mar		FYE	FYE	FYE	FYE	YTD
iPhone	2,982	3,231	4,037	3,165	3,278	5,948	7,157	2,899	2,091	2,216	3,289	2,061	2,636	1,808	2,619	4,065	3,411											46,844	42,354	14,539
Android	261	272	375	464	643	1,467	1,904	400	310	380	635	306	279	363	588	753	2,314												7,417	4,297

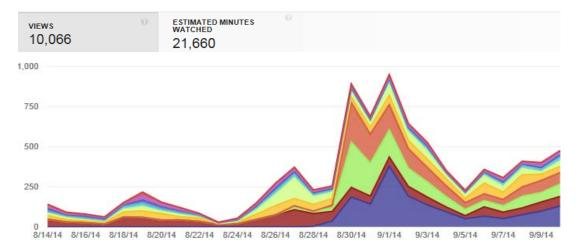


	2013									2014												2015			2010/11	2011/12	2012/13	2013/14	2013/14
	Apr	Мау	Jun	Jul	Aug	Sep	Oct	Nov	Dec	Jan	Feb	Mar	Apr	Мау	Jun	Jul	Aug	Sep	Oct	Nov	Dec	Jan	Feb	Mar	FYE	FYE	FYE	FYE	YTD
Views	1,753	1,820	1,526	1,978	2,341	2,945	3,028	2,745	1,833	2,831	4,199	3,600	3,595	3,819	3,479	3,684	6,996											30,599	21,573
Minutes																													
watched	2,439	2,457	2,469	2,790	2,940	3,709	4,352	3,799	2,364	3,682	5,863	4,795	5,653	7,604	8,699	8,047	16,194											41,659	46,197

YouTube activity – 14 August to 10 September 2014

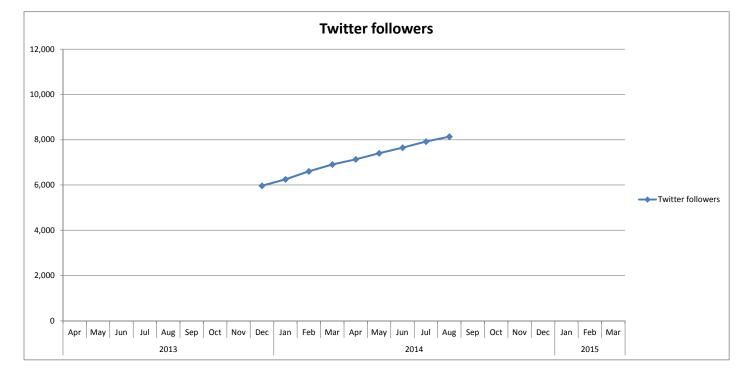


Last 28 days (Aug 14, 2014 - Sep 10, 2014)



Most viewed content:

1,660 (17%)	3,010 (14%)
1,366 (14%)	3,700 (17%)
1,310 (13%)	2,210 (10%)
1,217 (12%)	1,578 (7.3%)
1,025 (10%)	2,298 (11%)
911 (9.1%)	2,328 (11%)
380 (3.8%)	1,362 (6.3%)
291 (2.9%)	650 (3.0%)
221 (2.2%)	516 (2.4%)
185 (1.8%)	445 (2.1%)
156 (1.5%)	1,618 (7.5%)
	1,366 (14%) 1,310 (13%) 1,217 (12%) 1,025 (10%) 911 (9.1%) 380 (3.8%) 291 (2.9%) 221 (2.2%) 185 (1.8%)



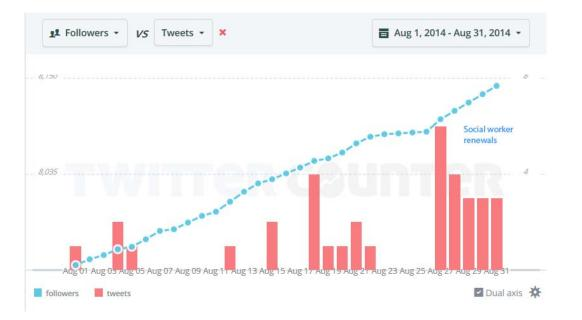
	2013	2014										2015			2010/11	2011/12	2012/13	2013/14	2014/15
	Apr May Jun Jul Aug Sep Oct Nov	Dec Jan Feb Mar	Apr	Мау	Jun	Jul	Aug	Sep	Oct	Nov	Dec	Jan	Feb	Mar	FYE	FYE	FYE	FYE	YTD
Twitter followers		5966 6247 6602 6906	7134	7404	7650	7919	8141											25,721	38,248

Health and Care Professions Council

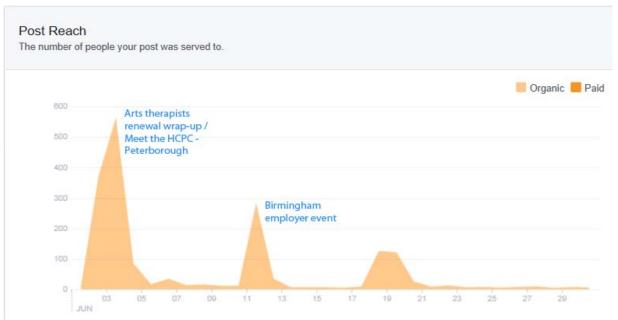
Digital and social media - Twitter - followers vs tweets

Communications Department





June



August

Post Reach

The number of people your post was served to.