

Management Information Pack

Marc Seale, Chief Executive & Registrar Report to Council meeting May 2013

Date 2009-07-2918 Ver.

ec

Dept/CmteDoc TypeINFCER

Title Front page template **Status** Final DD: None 1

Int. Aud. Public RD: None

Chief Executive's Report to Council meeting May 2013 Contents

Department Chief Executive – Mr M Seale	Page 3
Business process improvement – Mr R Dunn	4
Education – Mr B Edmonds, Acting Director	6
Facilities management – Mr S Hall	8
Finance – Mr T Moore	9
Fitness to practise – Ms K Johnson	10
Human resources – Ms T Haskins	13
Information technology – Mr G Gaskins	15
Partners programme – Ms H Graham	17
Policy and standards – Mr M Guthrie	18
Registration – Mr R Houghton	21
Secretariat – Ms L Hart	23

Status Final DD: None 2

Chi	ief Executive:	Mr Marc Seale	
1. Completed Meetings 1 March to 30 April 2013		HCPC seminar: 'The Role of Research in	26 June
Professional Standards Authority annual	5 Mar	Regulation: Sharing Best Practice'	
performance review Professional Standards Strategy Board	6 Mar		
Regulators Liaison Group	12 Mar		
APHG seminar: Regulating health and care	14 Mar		
professionals: keeping patients safe			
Meet the HCPC (Margate)	14 Mar		
Department of Health (Leeds)	25 Mar		
Project Board (re unlicensed herbal medicines)	26 Mar		
Law Commission	27 Mar		
EIPA Maastricht	11 Apr		
College of Clinical Perfusion Scientists	15 Apr		
Chief Executives Steering Group	16 Apr		
European Forum	17 Apr		
Meet the HCPC (Isle of Man)	23 Apr		
Quarterly Health and Social Care Regulatory Forum Higher Specialist Scientific Training, Strategic	29 Apr 30 Apr		
Oversight Board	30 Apr		
2. Scheduled Meetings			
Health Education England Healthcare Science	7 May		
Programme Board			
Chief Executives Steering Group	14 May		
Project Board (HM &TCM Practitioners)	21 May		
ACESA international conference Lead Allied Health Professionals (Wales)	28-30 May 5 June		
Westminster Health Forum Keynote Seminar:	11 June		
Healthcare regulation post Francis: the Care Quality Commission, patient care, and quality and safety	i i June		
European Commission workshop on regulated professions (Brussels)	17 June		
Project Board meeting for HM&TCM practitioners	25 June		

Business Process Improvement: Mr Roy Dunn

1. Human resources

There are no changes to BPI. However, the Department will swap locations with the Projects Department in May.

2. Quality Management System (QMS) review meetings and internal audits

The internal audit schedule for 2013 –14 is being arranged. This will need to synchronise with the next planned round of BSI Audits.

No further NMR's (Nonconformance) have been declared.

2. QMS process updates

The major review of Finance Department processes is now being validated. The Preventive Action process has been updated.

4. BSI audit

The next audit is scheduled for 2 May. This will complete the current three-year audit cycle. The Finance Department will be audited.

The HCPC QMS / ISMS will be migrated to the new BSI platform following completion of departmental training and the May BSI audit.

5. Business continuity

Each department has been updating the appropriate area of the plan, for a final paper. The next business continuity test will involve the CDT group and how they manage the scenario provided.

6. Information security management

The next information security training (CBT) package for all employees, will be purchased and customised following the Information Security Europe exhibition in late April.

The collection of information assets round HCPC continues, and the assets scored for risk. The use of vsRisk system continues. A statistical snapshot is provided below (as of 17 April).

Item	No of Items	No in Use
Assets	324	291
Asset Owners	13	13
Asset Groups	36	36
Threats	138	96
Vulnerabilities	308	198
Controls*	133*	114
Risk Assessments	2045	2031

Controls* = 133 standard ISO27002 controls possible

The BPI Department is encouraging suppliers dealing with HCPC data to work toward information security certification to lower our risks round external data-loss.

Work on developing a secure web delivery method for confidential content for various parts of the business continues, with an existing supplier. This supplier plans to complete their ISO27001 work on key sites in May.

7. Information & data management

We have completed a catalogue of historic documents as an important part of our legacy work. These are mostly unique, one-off and original documents of historical interest to us, and which we are retaining for posterity. Examples include the original copies of the standing orders of the CPSM Council and Boards, the original CPSM Board registers, our only surviving original copy of the Professions Supplementary to Medicine Act 1960, and original copies of some old CPSM publications, such as the first CPSM publicity handbook "Professions Supplementary to Medicine" published in 1966.

We have also now scanned quite a number of legacy material of historical interest as electronic versions. This was from copies where the original paper documents have long been lost. We have formed a comprehensive PDF electronic archive of them, which we would like to make publically available via the website.

We will very shortly be evaluating and obtaining legal advice on the paper archive from 1960-1970 which we have inherited from CPSM, to determine what, if any, we should retain. CPSM microfilmed all of this material in the 1980s and we now keep all the relevant microfilm spools in a secure place on HCPC premises. Microfilm is one of the most durable material for storage of data in existence, and we will be determining what, if any, of the original paper, hardcopy we need to keep, apart from unique hardcopy documents of historical interest.

We will be carrying out our annual audit of the hardcopy archive at Winsford, Cheshire, in the late spring or early summer.

The Rolling Registrations Forecast is being updated with the latest yearend figures. This will go to the next Finance & Resources Committee meeting. The Five Year Plan will be updated based on the Registration forecast and updates to plane business systems.

8. Risk Register

The next iteration of the Risk Register will be prepared from July onwards, and the Commentary on the Top Ten risks will be updated by Risk owners.

9. Courses, conferences and training

Both members of the Department continue to attend relevant courses, conferences and seminars in relation to the Department's work, in particular recently, ones relating to business continuity and information security.

1. Approval process

The Department is still in a period of peak approvals activity. There are currently 16 visits, reviewing 70 programmes, scheduled between May – September 2013. The majority of visits are to social work programmes (59%), followed by paramedic programmes (9%), biomedical science programmes (6%) and occupational therapy programmes (7%).

2. Annual monitoring process

The Department is currently preparing for the final annual monitoring assessment days for 2012–13 on 4, 5 and 6 June 2013. 54 audit submissions will be considered across these three assessment days. It is envisaged that the majority of annual monitoring visitor reports from these assessment days will be considered by the Education and Training Panels in July and August 2013. One audit submission is due to be considered via postal assessment and is expected to go to the Education and Training Panels in June. Following the peak activity between December 2013 – May 2013, we expect to see a decline in annual monitoring submissions as we move into the summer months.

3. Major change process

Since our last report to Council on 27 March we have received four new major change notifications, covering four programmes.

4. Complaint process

The Department has received no new complaints since our last report to Council. There are currently no outstanding complaints. The Department has recently undertaken a review of the complaint process to identify potential enhancements and ensure the process continues to be efficient and manageable for education providers and their stakeholders to engage with. As a result of the review the operational process and standard documentation have been updated to ensure efficiency and clarity at all stages.

5. Publications

Following approval from the Education and Training Committee in March the Education annual report 2012 was published in May 2013. The report covers the last academic year (2011-2012).

6. Communication with stakeholders

The thirteenth issue of the Education update was distributed to education providers, visitors and other education stakeholders this week and is available on the HCPC website at: http://www.hcpc-uk.org/education/update/

Members of the Department met the following groups between March – May 2013:

- Nursing and Midwifery Council
- Academy for Healthcare Science

7. Seminars

The Department has now begun organising the six education seminars planned for 2013-14. Two seminars will be focused on social work and the remaining seminars will focus on service user and carer involvement. Dates and locations for the seminars are currently being finalised. An article providing feedback from the education seminars in 2012-2013 is included in the May 2013 edition of the Education update.

8. Employees

The Department has recruited a replacement Education Officer following Maria Burke's resignation and departure in March 2013. The new Education Officer is due to join the Department later this month. This retains the total number of Department employees at 18.

1. Employees

There are five permanent employees including the Facilities Manager. Services provided include reception, building maintenance, postroom, health & safety and building project management.

2. First Aid training

John Dongahy, member of Council provided training to our First Aiders on 27 March on the use of defibrillators and we should like to record our thanks for this highly informative session

3. 186 Kennington Park Road

Work is continuing in conjunction with Architects and Cost Consultants to agree on a scheme in relation to any proposed redevelopment of the above property.

4. 33 Stannary Street

Landlord approval has been sought and obtained to install air conditioning into the premises we lease in 33 Stannary Street, along with the installation of a dedicated fibre optic link to this property.

Finance: Mr Tim Moore

1. General

Since the last Council Meeting, the Finance Department has produced the February management accounts.

2. Results

There is an operating deficit of £81k for the year to February and an overall deficit of £243k after our income and expenditure on the GSCC transfer and our investment income. We have invoiced the Department of Health for £1,144k to date which has been paid.

2. Funds under management

At the end of February 2013, £5.0M was held in short term accounts at Lloyds and NatWest, earning 1.25% until 28 February when NatWest reduced their rate to 0.50%.

The following have been invested for longer periods at fixed rates:

 \pounds 2M in a Lloyds deposit account earning 3.25% (1 year to 13.08.13),

£0.5M in a Nat West Bond at 3.0% (1 year to 27.03.13),

1.5M in a NatWest fixed term deposit at 3.00% (1 year to 10.07.13),

 \pounds 2M in a Lloyds deposit account earning 2.6% (1 year to 28.10.13) and

£2M in a Santander deposit account earning 2.5% (1year to 03.02.14).

3. Pensions

In February, there were 76 active members in the Friends Provident Pension scheme.

We attended a meeting in London in April when the Trustee of the Flexiplan scheme provided details of the

funding position and the Actuarial Valuation as at 31 March 2012. The actuarial valuation showed a reduced deficit and we await revised proposals for the funding plan.

4. Employee training and levels

We have recruited a Procurement Manager, Wangari Farrelly who joined on 22 April.

1. Case Information

The statistical information relating to the work of the Fitness to Practise Department can be found in the management information pack. This report provides other pertinent information and reflects the full year position for 2012-13

2. Number of Cases received

1653 new cases were received between April 2012 and March 2013 which although an increase of 44 per cent from 2011-12 was broadly in line with forecast.

3. Pre and Investigating Committee Panel Cases

Between April 2012 and March 2013 543 (non-social work transfer) cases were considered at investigating committee. Of those cases 523 were concluded with 301 cases referred for final hearing. 704 (non-social work transfer) cases were closed without referral to an investigating committee. In total 24 per cent of cases received were referred for a final hearing.

4. Number of open cases pre-Investigating Committee Panel

At the end of March 2013 there were 857 non GSCC transfer cases open. This was an increase from the previous months due to the number of new cases received in March.

The number of cases per Case Manager is currently higher than forecast. Cases are not evenly distributed amongst Case Managers, due to differing levels of experience amongst Case Managers. This will change as new case managers are appointed and proceed through their probation periods. We have defined the tasks that must be given priority in order to meet forecast and reduce risk and we continue to look at available resources across the Case Management Team as a whole each week.

5. Hearings

Final Hearings

253 (non-social work transfer cases) were held between April 2012 and March 2013. 228 cases had a final hearing outcome

Review Hearings

143 review hearings took place between April 2012 and March 2013

Interim Order Hearings

152 interim order and review hearings took place between April 2012 and March 2013

Number of cases awaiting hearing

At the end of March there were 255 (non social work transfer) open final hearing cases and 85 social work transfer cases Of those cases. Of those cases 153 cases are post ICP and not ready to fix, 87 have been fixed, 12 are awaiting the expiration of their appeal period and the remainder are being actively managed by the scheduling team.

General Social Care Council Transfer Cases

495 cases were reviewed when the regulatory responsibilities of the GSCC were transferred to the HCPC. That included 217 were within the pre ICP remit, 14 cases that were subject to an interim order, 45 cases where the registrant was subject to conditional registration or a suspension order, 40 caution orders, 15 character cases and 12 cases concerning students. As at the end of March there were 64 cases within the pre ICP and enquiry remit. 30 cases have been closed without referral to an investigating committee, 148 cases have had requests for observations sent to the registrant concerned, 123 cases have been considered by a panel of the investigating committee with 100 cases referred for final hearing. 20 final hearing cases, 10 review cases and 54 interim order cases have taken place. There are currently 85 cases that are open post ICP with active case management or scheduling activity being undertaken.

6. High Court and First Tier Tribunal Cases

All 9 First Tier Tribunal Cases have now been concluded. There are no outstanding high court cases and there are three on going judicial review cases.

7. Health and Character

905 new cases were received between April 2012 and March 2013 which is an increase of 55 per cent compared to the previous financial year. Approximately 50 per cent of the declarations related to social work applicants or registrants.

At the end of March there were 61 open health and character cases

8. Registration Appeals

68 new cases were received between April 2012 and March 2013. This is an increase of 30 per cent compared to 2011-12. At the end of March there were 37 open cases with further appeal dates listed for April and May.

9. Prosecution of Offences

321 new cases were received between April 2012 and March 2013. This was an increase of 17 per cent compared to 2011-12.

At the end of March 2013 there were 46 open cases

10. Resources

Since the date of the last report to Council, the following appointments have been made:

Alan Shillabeer – Investigations Manager (previously Case Team Manager, replacement post) Jodie Godden - Case Team Manager (previously Case Manager, replacement post) Cara Donald - Case Team Manager (previously Case Manager, replacement post) Fulden Boyraz – Case Manager (previously Hearings Officer, replacement post) Katia Vandenbrouke - Case Manager (replacement post) Dawn Ebanks – Case Manager (replacement post) Enda Heslin – Case Manager (replacement post) Benjamin Anafi – Case Manager (maternity cover) Laura Quartermain – Case Manager (maternity cover) Francine Leach – PA to the Director of Fitness to Practise (replacement post) Tamara Etzmuss Noble – Lead Hearings Officer (previously Hearings Officer, new post) Amaka Rapu – Hearings Officer (previously Scheduling Officer, replacement post) Rory Byrne – Hearings Officer (replacement post) Amanda Johnson – Hearings Officer (new post) Taryn Tran - Scheduling Officer (new post)

Ray Penamante – Scheduling Officer (new post) Sabrina Reekhaye – Team Administrator (maternity cover/new post)

Planning is also underway for the arrangements for the maternity cover of the Head of Case Management

11. Partners

FTP continue to deliver new and refresher training for FTP partners. A review day for panel chairs took place on 30 April 2013.

12. Other

Work continues on the tender for the provision of legal services with adverts scheduled to be placed in the appropriate media in early May. Work also continues on the tender for the provision of transcription writer with invitations to tender dispatched the week commencing 29 April 2013

Work is underway to prepare the logistical arrangements for the upcoming audit of the initial stages of HCPC's fitness to practise processes by the Professional Standards Authority (PSA).The audit is scheduled to start on 5 June 2013

Activity continues in the work streams of ensuring efficiency, data security, improving the fitness to practise experience and pre-hearing case management.

Human Resources: Ms Teresa Haskins

1. Employee resourcing Communications

Recruitment is in progress for the new posts of Events Administrator and Communications Officer (Website).

Education

Recruitment is in progress for a replacement role of Education Officer and interviews are due to be held on 22 April 2012.

Finance

Wangari Farrelly has been appointed to the new post of Procurement Manager and started work at the HCPC on 22 April 2013.

The new Director of Finance has been appointed, Tim Moore.

Fitness to Practise

Following interviews in March and April, the following appointments have been made:

Alan Shillabeer, currently Case Team Manager, was appointed to the post of Investigations Manager.

Cara Donald and Jodie Godden, formerly Case Managers, were appointed to one new and one replacement post of Case Team Manager.

Tamara Etzmuss-Noble, formerly a Hearings Officer, has been appointed to the new post of Lead Hearings Officer.

Laura Quartermain and Benjamin Anafi have been appointed to two maternity cover Case Manager posts.

Enda Heslin, Dawn Ebanks, Katia Vandenbroucke and Fulden Boyraz, formerly a Hearings Officer, have been appointed to four replacement Case Manager posts.

Francine Leach has been appointed to the replacement role of PA to the Director of Fitness to Practise.

Rory Byrne, Amanda Johnson and Amaka Rapu, formerly a Scheduling Officer, have been appointed to one new and two replacement Hearings Officer roles.

Recruitment is in progress one new and two replacement Scheduling Officer posts.

IT

Recruitment is in progress for the new posts of IT Service Support Analyst and IT Infrastructure Support Engineer.

Registration

Recruitment is in progress for the new posts of Customer Services Manager and Team Leader, and three replacement posts of Registration Adviser.

Secretariat

Following interviews in April, Ruth Cooper, formerly PA to the Director of Operations, has been appointed to the new post of Service and Complaints Manager.

2. Other HR activities

HR and Partners process and systems review project

The main focus of the HR team's work in March and April has been carrying out a review of and documenting current processes in line with the project plan. Detailed planning of the next stage of the project, which involves defining new and updated processes, is now in progress.

Annual pay review

Pay letters have been issued to all employees following approval of the 2013-14 budget by Council on 27 March and the payroll has been updated.

APDRs training and development

The HR team is in the process of analysing training needs identified during the APDRs (Annual Performance Development Reviews).

Information Technology: Mr Guy Gaskins

Strategic objective 1 – "To drive efficiencies within the organisation by the use of Information Technology and Information Systems."

• NetRegulate Improvements Major Project - This project aims to implement a number of smaller changes to the NetRegulate combined into a number of phased releases.

This project has now been completed and is in the closure stage.

• HR and Partners Systems and Process Review – This project aims to assess the current processes within the Human Resources and Partners teams; determine revised operational processes where required; assess the effectiveness of the current IT provision and if necessary run a tender for new services.

The operational As-is process maps have been completed and the To-be process workshops are being planned for May and June 2013.

Strategic objective 2 – "To apply Information Technology within the organisation where it can create business advantage."

• Implement the upgrade of the desktop operating system to Windows 7 – This project will deliver an upgrade to the desktop and laptop operating systems from Windows XP to Windows 7.

The registration team are now using Windows7 PCs. The team managers will continue to use Windows XP while an upgrade to the telephony system is performed. This is expected to complete within this financial year.

Windows 7 has now been deployed to: registrations, policy, secretariat, partners, HR and Facilities departments. The Communication and Business Process Improvement departments are in the process of upgrade. The remaining departments including FTP, Finance and Education are being planned to fit into the business cycle to minimise disruption.

This project is expected to complete by July 2013.

 Education systems build – This project will deliver the technology elements and the business process change as identified in the Education systems and process review project.

The project is in the start-up phase with an expectation that it will initiate in May 2013. The initial requirements workshops with the supplier, known as the 'Discovery' phase has begun and is expected to conclude in May 2013.

Some additional workshops are required to complete the initial phase which will delay initiation by approximately a month.

• Web site development cycle – The objective of this project is to deliver one of two controlled change releases to the corporate web site (www.hcpc-uk.org). This project is led by the Communications team.

A new project has been initiated in October which will deliver a package of small changes to the web site and intranet. The project expects to deliver to the end of this financial year. The developments are currently in user acceptance testing. The deployment is expected in May 2013.

 New name project – This project aims to transition the organisation from being called HPC to HCPC (Health and Care Professions Council)

There are numerous IT related changes necessary to complete the transition to the new name. These changes as well as other non-IT changes are being prioritised and planned to be amended over a period of several months.

This project is now complete.

• NetRegulate System Refresh – This project aims to upgrade key elements of the NetRegulate technical environment to improve the ability to support the system and to create a more flexible technical environment.

The project is in start-up and the detailed scope is being established and agreed. The plan looks to deliver an update to the application base software in July 2013.

• Facilities ticketing system – The aim of this project is to deliver a web based ticketing system to enable employees to raise tickets against facilities incidents.

This project is now complete.

Strategic objective 3 – "To protect the data and services of HPC from malicious damage and unexpected events."

• Network encryption project – The new encryption product has been purchased and installed. The tool allows very granular control by user and by personal computer – called Port Control. It can be used to determine who is able to write data to removable media and whether it is required to be encrypted.

This is being delivered as part of the deployment of the Windows 7 upgrade. To date the FTP, registration, policy, secretariat and partners departments are actively using the software.

• **Remote access security** – This project aims to improve the security provision for employees and external support organisations when they connect to the HPC services remotely.

The laptop token software has been distributed and we are currently running in parallel with the existing system to confirm stability.

This project is now complete.

Partners: Ms Hayley Graham

1. Recruitment

Recruitment for 2013-14 has commenced for the following roles:

Role	Profession	Number				
Panel member	Biomedical	5				
	scientist					
	Occupational	4				
	therapist					
	Physiotherapist	6				
	Radiographer	7				
Registration	Clinical scientist –	1				
assessor	audiology					
	Practitioner	1				
	psychologist (sport					
	and exercise)					

The application window closes on 28 April 2013. Interviews will be held in June.

2. FtP agreement renewal (self-assessment)

68 Panel members have agreements that are due to expire by 31 July 2013. They have been asked to complete a self-assessment by 24 April 2013.

3. Training

The following training has recently taken place/ is scheduled:

–			
Туре	Role	Date	Attendees
Refresher	Registration	17 April	22
	Assessor		
Refresher	Panel	24 April	25
	Member	-	
Refresher	Panel Chair	30 April	24

4. Partner Appraisal

The following appraisals were completed in the 2012/13 financial year.

Role	Number	
Panel member	111	
Chair	25	
Visitor	54	
Registration Assessor	51	

We are about to roll out updated appraisal documentation for panel members. Appraisal will be rebranded 'performance assessment' to reflect that the assessment is in fact a peer observation and self-assessment. Updated documents for Panel Chairs, Registration Assessors and Visitors will follow.

5. Partner Resignations

Since the last report, 1 panel member and 1 panel chair have resigned.

Policy and Standards: Mr Michael Guthrie

I. MEELINGS ALLENDED		
6 March – 18 April 2013		
Ministry of Justice	7 Mar	
Department of Health Francis Inquiry seminar	7 Mar	
Care Quality Commission	12 Mar	
12 – 14 Mar ENPCA (Cyprus)		
Meet the HCPC (Margate)	14 Mar	
Care Quality Commission stakeholder workshop	18 Mar i	re
Winterbourne View recommendations		
Department of Health paramedic workforce	19 Mar	
summit		
HCPC Employer Event (Glasgow)	19 Mar	
HCPC Employer Event (York)	20 Mar	
British Society of Hearing Aid Audiologists	20 Mar	
Council		
Human Tissue Authority and Professional	22 Mar	
Standards Authority seminar on consent		
Durham University – research team	25 Mar	
Shaping Our Lives	27 Mar	
Council of Deans of Health	4 Apr	
Macmillan values-based standards regulatory	8 Apr	
meeting		
British Psychoanalytic Council	10 Apr	
Healthwatch network national launch	11 Apr	
British Association of Art Therapists	11 Apr	
(teleconference)		
Social Work Action Network conference	12 Apr	
(Southbank University)		
Department of Health	15 Apr	
Public Health Workforce Advisory Group	16 Apr	
taskforce on regulation		

1 Montings attended

2. Open consultations

Consultation on profession-specific standards of proficiency for speech and language therapists This consultation opened on 5 April 2013 and runs until 28 June 2013.

3. Recently closed consultations

Consultation on criteria for approving Approved Mental Health Professional (AMHP) programmes in England This consultation closed on 19 April 2013. The results of the consultation and revised criteria are due to be considered by the Education and Training Committee and by the Council at their meetings in June and July 2013.

Consultations on profession-specific standards of proficiency for chiropodists / podiatrists, and for prosthetists / orthotists

These consultations closed on 2 April 2013. The results of the consultations and revised standards are due to be considered by the Education and Training Committee and by the Council at their meetings in June and July 2013.

4. Service user and carer involvement in approved programmes

At its meeting in March 2013, the Education and Training Committee agreed to amend the Standards of education and training (SETs) to make the involvement of service users and carers in approved programmes a compulsory requirement.

The Committee will consider a further paper in June 2013 which will include a redraft of the proposed standard and guidance. The Council will be invited to ratify the Committee's decisions in July 2013.

The Committee is also considering whether to pilot the use of 'service user / carer visitors' as part of visit panels. A further paper on this topic is due to be considered by the Committee at its June 2013 meeting.

5. Paramedic education summit

In March 2013 the Department of Health in England held a summit which discussed workforce and education issues for the paramedic profession. The Director of Policy and Standards presented on the HCPC's role in setting the threshold level of qualification for entry to the Register.

Paramedic education and training has moved increasingly into the higher education sector over recent years. 83% of approved paramedic programmes are now delivered above the existing threshold of 'equivalent to certificate of higher education' at diploma of higher education and above.

The standards of proficiency for paramedics are being reviewed this year, with a consultation planned from winter 2013. Once new standards are agreed in 2014, the Executive plans to invite the Education and Training Committee to discuss whether consideration should be given to consulting on amending the threshold level for this profession.

The College of Paramedics has commissioned research in this area and the Director of Policy and Standards has participated as a part of the research team's project advisory board. With the College's permission, the Executive plans to include the final research report in the agenda at a future meeting of the Education and Training Committee.

6. Review of the profession-specific standards of proficiency

Revised standards of proficiency for consultation for operating department practitioners are due to be considered by the Education and Training Committee and the Council at their meetings in June 2013.

The outcomes of the professional body review of the standards for practitioner psychologists are being reviewed by the Executive.

7. Review of the standards of conduct, performance and ethics

The following are recent or upcoming milestones in the review project.

- Workshops were held on the standards at the HCPC employer events in Glasgow and York in March 2013. The feedback gathered was enormously useful and there were many themes which are common across the different research activities to date.
- The research carried out on our behalf by 'The Focus Group' is continuing and is due to conclude in May 2013. This includes focus groups and interviews with registrants and service users across the four countries. The researchers will present their findings to the Education and Training Committee in June 2013, with a copy of the report included 'to note' at the Council meeting in July 2013.
- We recently met with a service user led organisation in social care to explore the potential for a small scale piece of focus group / interview work with social care service users

and their carers. We will be considering a proposal for this work in the near future.

8. Annotation of the Register – qualifications in podiatric surgery

The Council previously agreed to annotate the Register entries of chiropodists / podiatrists who hold qualifications in podiatric surgery.

The Executive has begun to develop standards (the equivalent of SOPs and SETs) for approving qualifications in podiatric surgery, drawing on the existing standards which already exist in this area. A stakeholder meeting to discuss the draft is planned in May 2013. The Education and Training Committee and the Council are due to consider draft standards for consultation at their meetings in June and July 2013.

9. Public health specialists

In January 2012, the Government announced that it intended that in the future the HCPC would become responsible for regulating public health specialists from non-medical backgrounds. This group numbers around 500 individuals who are currently voluntary registered with the UK Public Health Register.

The Executive recently met with the public health team at the Department of Health in England who have now been tasked with progressing this policy. The timescales for this work are subject to further discussion, but at this stage the Department intends to consult on legislation later in 2013, with the intention of a register opening by January 2015. A paper on this topic will be presented at the July 2013 Council meeting.

10. Department resourcing

Jane Tuxford (previously PA to the Chief Executive and Chair) joined the Department on 2 April 2013 as PA to the Director of Policy and Standards and PA to the Director of Communications.

1. Operational Performance

a) Telephone calls

i) UK telephone calls - During the period from 1 March to 31 March 2013 the team received a total of 8,369 telephone calls which is 1,273 more calls when compared to the same period two years ago and represents a 18% increase in call volumes. The Department answered 96% of calls received compared to 99% during the same period two years ago.

ii) International telephone calls - During the period from 1 March to 31 March 2013 the team received a total of 590 telephone calls which is 362 less than the same period last year and represents a 38% decrease in call volumes. The Department answered 92% of calls received compared to 96% during the same period last year.

b) Application Processing

i) UK applications - A total of 882 new applications were received which is 375 more when compared to the same period last year and represents a 74% increase in UK application volumes. The Department registered 870 applications which is 375 more when compared to the same period last year and represents a 76% increase. Applications took on average five working days to process, compared to eight working days during the same period last year, which is within our service standard of processing applications within ten working days of receipt.

Applications for readmission took on average two working days to process, compared to seven working days during the same period last year, which is within our service standard of processing applications within ten working days of receipt. **ii) International applications -** A total of 228 new applications were received which is 213 less when compared to the same period last year and represents a 48% decrease in international application volumes. The Department registered 174 applications which is 32 more when compared to the same period last year and represents a 23% increase.

iii) Grandparenting applications – A total of 7 grandparenting applications were registered which is 4 more when compared to the same period last year and represents a 133% increase.

c) Emails

i) UK Emails - The team received approximately 170 emails per day which is 83 more when compared to the same period two years ago and represents a 95% increase in UK email volumes. The team responded to these on average within two days of receipt which is within our service standard of 48 hours response time and is the same response performance achieved in March 2011.

ii) International Emails - The team received approximately 12 emails per day which is 1 more when compared to the same period last year and represents a 9% increase in international email volumes. The team responded to these on average within two days of receipt which is within our service standard of 48 hours response time and is the same response performance achieved in March 2012.

d) Continuing Professional Development (CPD) audit

There were no CPD assessment days held during this period but there were two CPD assessor training days held for new registration assessors.

e) Registration renewals

At the start of March 2013, 19,293 practitioner psychologists were invited to renew their registration and registrants have until 31 May 2013 to renew their registration. As at 10 April 2013, 9,951 registrants had renewed their registration.

2) Resource

a) Employees

The Department is operating within the budgeted headcount.

Secretariat: Miss Louise Hart

1. Appointment of Council Members

The Privy Council has now confirmed the extension of terms of those members whose term was due to come to an end in June, namely, John Donaghy, Julia Drown, Richard Kennett, Arun Midha, Keith Ross, Eileen Thornton and Diane Waller. The extension of terms is until 31 December 2013 or until the restructuring of Council takes place.

As you know, the Appointments Commission has now been abolished and whilst the decision in relation to appointments will still rest with the Privy Council, it will be down to the regulators to manage the process with the PSA providing advice to the Privy Council on the process that has been followed. Council will be asked to agree the process by which HCPC will administer appointments at the meeting today. This process will then be initiated to start the recruitment campaign for members of the restructured Council who will take office from 1 January 2014, subject to the passage of legislation.

2. Constitution Order

In the next few weeks, the Department of Health are due to publish a consultation paper in relation to HCPC's Constitution Order. This will set out the proposals to reduce the Council from 20 members to 12 members. The Executive will draft a response for consideration at the next meeting of Council.

3. Resources

As you may be aware, the Complaints function has now been moved and comes under the Secretariat Directorate. Ruth Cooper, PA to the Director of Operations, has been appointed to the Service and Complaints manager role.

4. External Meetings

Indemnity insurance FtP issues meeting19 MarDepartment of Health update25 MarImplementation of Professional Indemnity Insurance26 Mar,Department of Health26 Mar,

5. Training for Employees

Members of the Secretariat team attended the following training:

Practitioner certificate in Data Protection 15-19 Apr

Management Information Pack

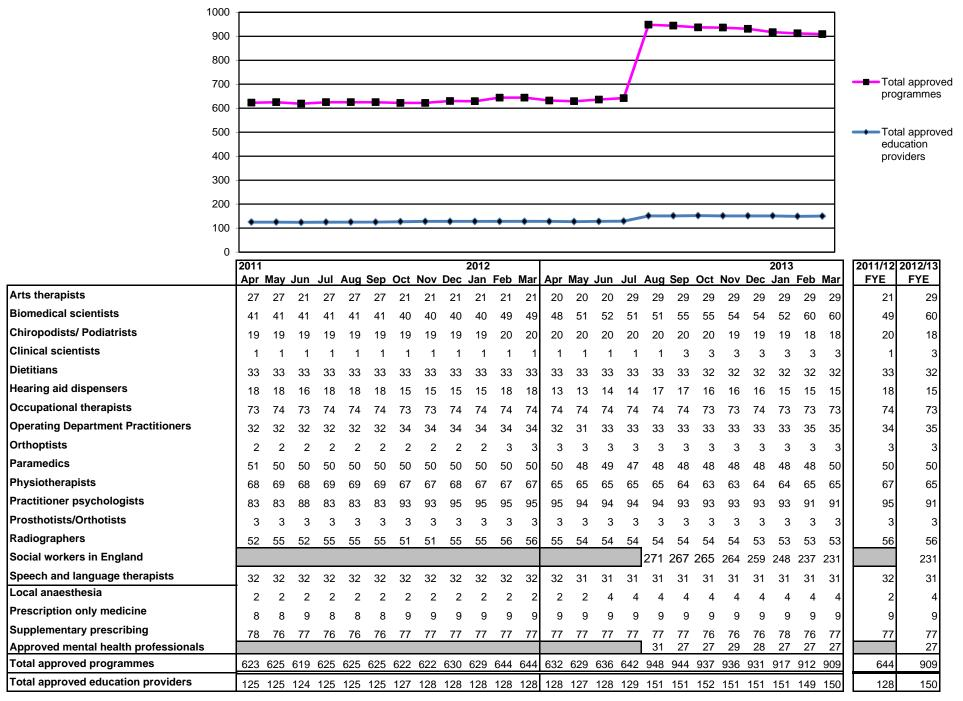
Marc Seale, Chief Executive & Registrar Report of figures for April 2012 to March 2013 to Council

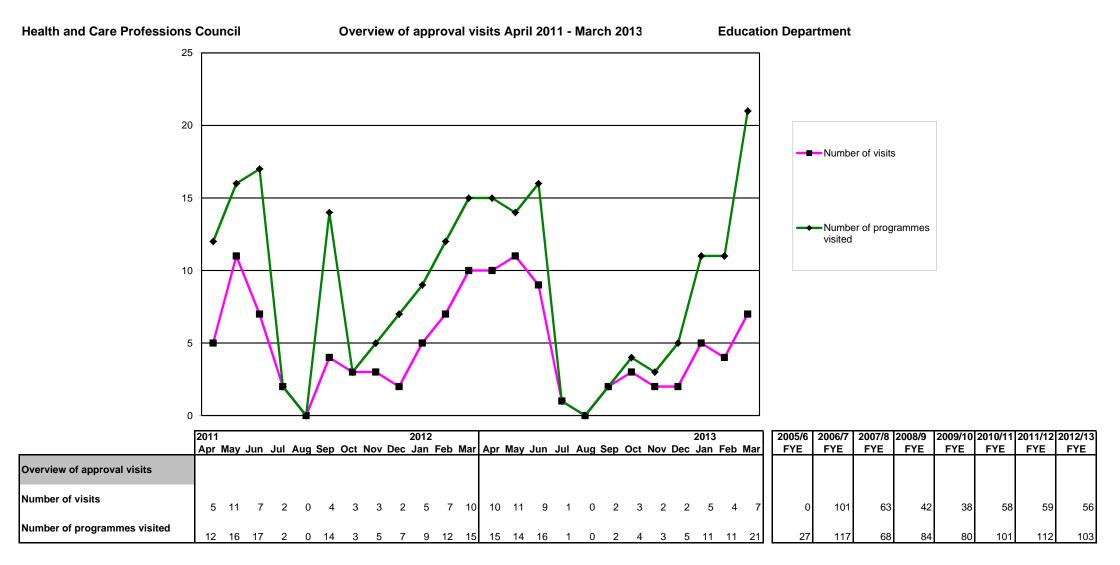


Management Reporting Information to Council Health and Care Professions Council Figures for April 2012 to March 2013

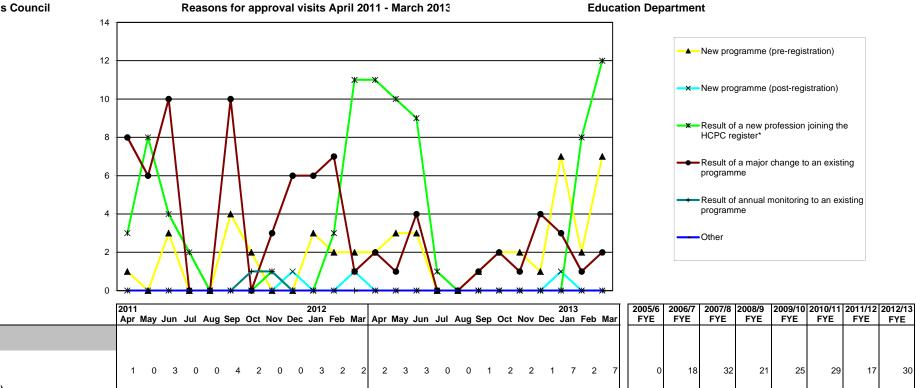
Education	Figures for April 2012 to March 2013 Number of approved programmes, by profession	2a
	Overview of approval visits	2b
	Reasons for visit	25 2c
	Programme monitoring	20 2d
	Major change submissions	20 2e
	Complaints about approved programmes	20 2f
Feedback	Feedback	3
Finance	Consolidated Income and Expenditure	4a
	Consolidated Income budgeted & actual	4b
	Consolidated Expenditure budgeted & actual	4c
	Consolidated Department Monthly Variances	5
	Consolidated Balance Sheet	6
	Consolidated Cash Flow Actual and Forecast	7
Human Resources	HR Information	8
Information & IT	IT Infrastructure	9
Office Services	Mail Volume	10
Registration	HPC Number of Registrants by Profession	11
Grandparenting Registrations	Grandparent applications workflow process at end of each month	12
	New Grandparent Applications Received	13
	Grandparent Registrations	14
International Registrations	International applications workflow process at end of each month	15
	New International Applications Received	16
	International Registrations	17
	Temporary Registration under EU Directive 2005/36/EC	18
UK Registrations	UK applications workflow process at end of each month	19
	New UK Applications Received	20
	Renewal Information	21a
	Renewal Information: on paper and online	21b
Grandparent, International & UK Registrations	Application Types Received	22
	New Registrants	23
	Registration Telephone Information	24
Continuing Professional Development	Continuing Professional Development process	25
Supplementary prescribing	Number of registrants with supplementary prescribing rights	26

Fitness to Practise	Total Cases Considered	27
	Enquiries and allegations: source	20
	Enquiries and Allegations: Profession & source of complaint	29
	Total Investigating Panel decisions and referrals	30
	Investigating Panel Decisions by profession and source of allegation	31
	Interim Orders by profession	32
	Panel hearings decisions	33
	Final hearings (CCC and HC) representation	34
	Final hearings: decisions by profession	35
	Review hearings: decisions by profession	36
	Length of time: Allegations	37
	Length of time: Cases Investigating Committee 2003-4 to 2012 -13	38
	Allegations made: conclusion of final hearing 2003-4 to 2012 -13	39
	Allegations made: conclusion of final hearing percentages	40
	Allegations made: Investigating Panel 2003-4 to 2012 -13	41
	Allegations made: Investigating Panel percentages	42
	Investigating Panel: Case Conclusion (concluded final hearing cases)	43
	Investigating Panel: Case Conclusion percentages	44
Registration Appeals	Registration Appeals	45
Protection of Title	Protection of Title	46
Health and Character	Health and Character Declarations	47





Health and Care Professions Council

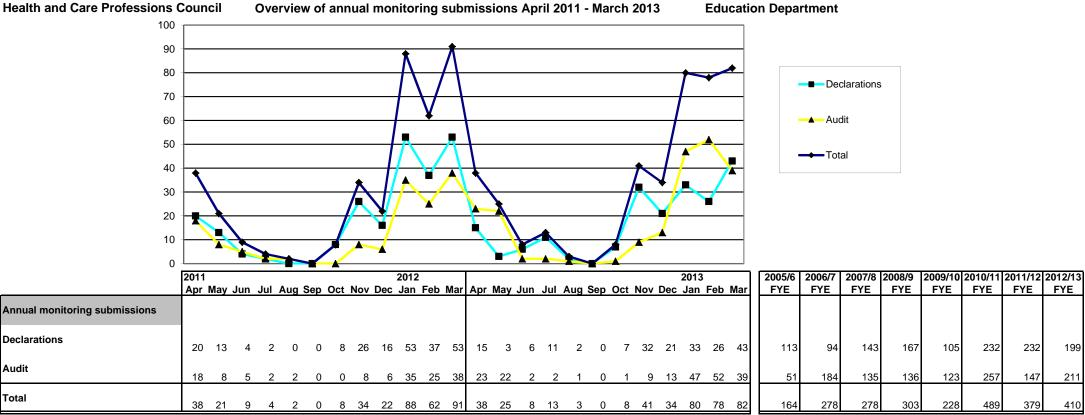


	Арі	iviay	Juli	Jui	nuy ·	oeh .				an r	en ma	որ		ay Ju	iii Ju	ii Au	iy se	p oc			i Ja	I Fer	o war	FTE	FIE	FTE	FTE	FTE	FTE	FIE	FYE
Reason for programme visited																															
New programme (pre-registration)	1	0	3	0	0	4	2	0	0	3	2	2	2	3	3	0	0	1	2	2	1	7 2	2 7	0	18	32	21	25	29	17	30
New programme (post-registration)	0	0	0	0	0	0	0	0	1	0	0	1	0	0	0	0	0	0	0	0	0	1 (0 0	7	29	1	7	1	0	2	1
Result of a new profession joining the HCPC register*	3	8	4	2	0	0	0	1	0	0	3 1	1 1	1 1	10	9	1	0	0	0	0	0	0 8	3 12	5	16	4	0	7	31	32	51
Result of a major change to an existing programme	8	6	10	0	0	10	0	3	6	6	7	1	2	1	4	0	0	1	2	1	4	3 [,]	2	5	32	26	53	42	37	57	21
Result of annual monitoring to an existing programme	0	0	0	0	0	0	1	1	0	0	0	0	0	0	0	0	0	0	0	0	0	0 (0 0	5	1	3	3	3	4	2	0
Other	0	0	0	0	0	0	0	0	0	0	0	0	0	0	0	0	0	0	0	0	0	0 (0 0	5	21	2	0	2	0	0	0
Total	12	14	17	2	0	14	3	5	7	9	12 1	5 1	5 1	14 1	6	1	0	2	4	3	51	1 1 [.]	21	27	117	68	84	80	101	110	103

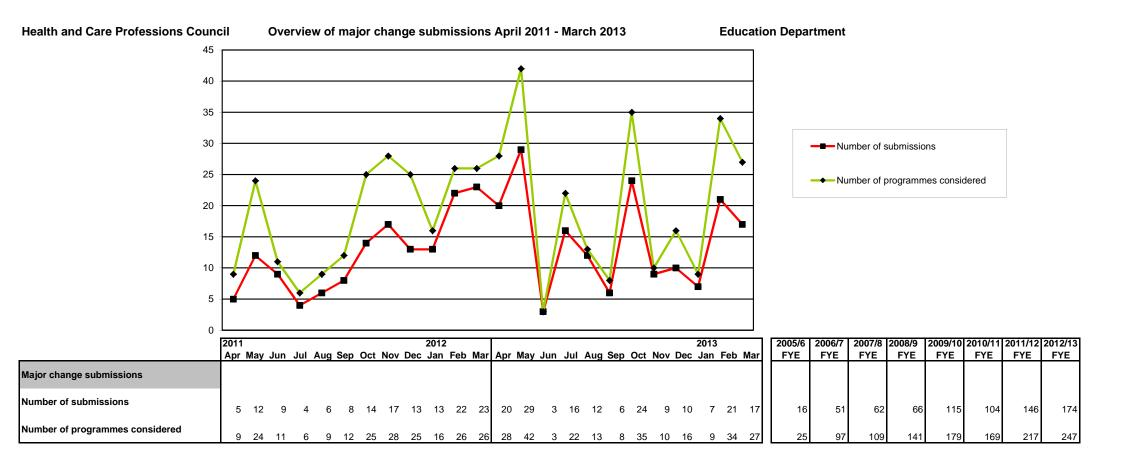
* - Practitioner psychologists July 2009 - July 2012

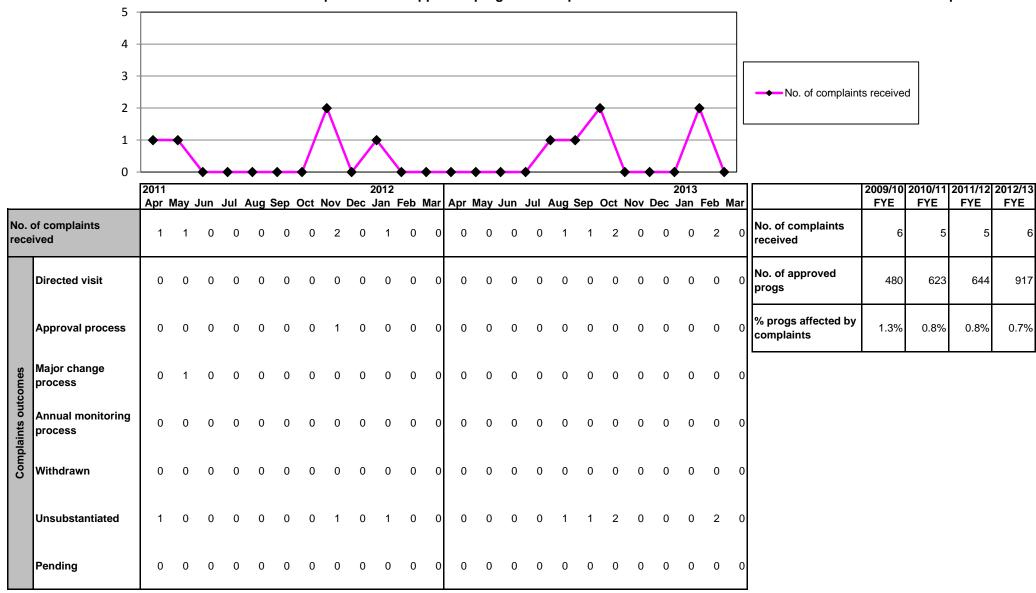
- Hearing Aid Dispensers April 2010 - July 2012

- Social workers in England August 2012 - July 2015



Health and Care Professions Council Overview of annual monitoring submissions April 2011 - March 2013



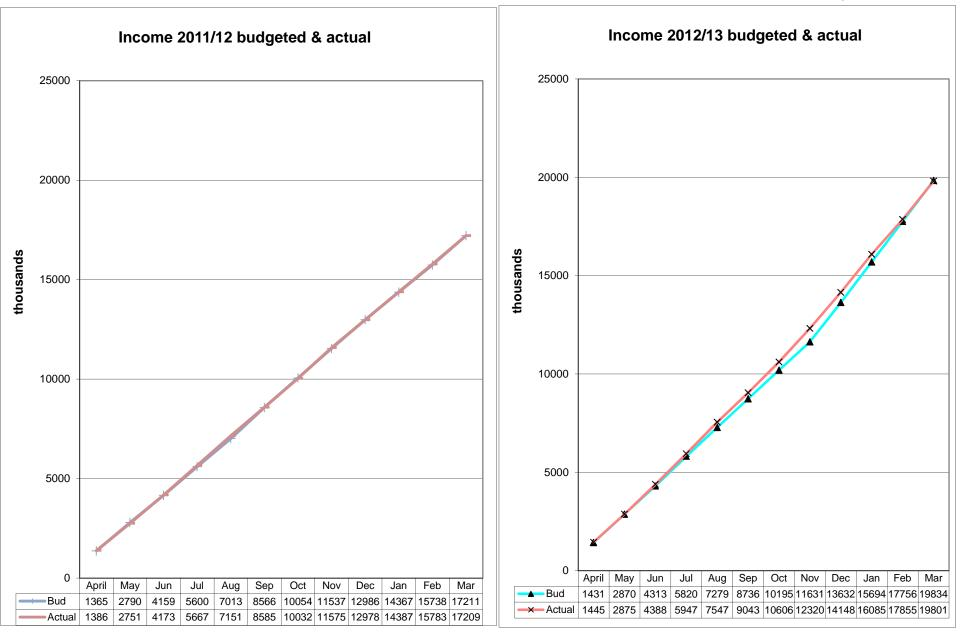


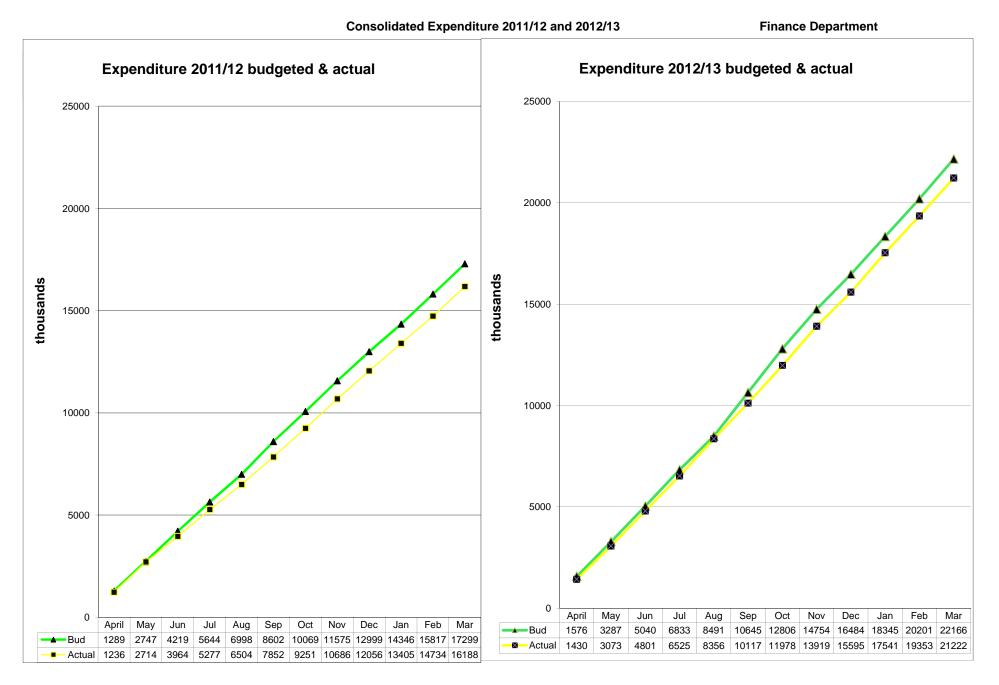
Health and Care Professions Council Complaints about approved programmes April 2011 - March 2013

Education Department

Health Professions Council							I	Income	e and E	Expend	diture				Finance	Department	
	2012		_		_					2013			Total to	Forecast		Approved F & R Annual	Reforecast
	April	Мау	Jun	Jul	Aug	Sep	Oct	Nov	Dec	Jan	Feb	Mar	YTD	YTD	Variance	Budget	6 mths
	£000	£000	£000	£000	£000	£000	£000	£000	£000	£000	£000	£000	£000	£000	£000	£000	£000
INCOME																	
Registration Income	1,445	1,430	1,513	1,559	1,600	1,496	1,563	1,714	1,828	1,937	1,770	1,946	19,801	20,058	(257)	19,833	20,058
Cheque/credit card write off	1,443	1,430	1,515	1,555	1,000	1,430	1,000	1,714	1,020	1,357	1,770	45	45	20,000	(207) 45	(3)	20,050
												-10	40		40	(0)	
TOTAL INCOME	1,445	1,430	1,513	1,559	1,600	1,496	1,563	1,714	1,828	1,937	1,770	1,991	19,846	20,058	(212)	19,830	20,058
																	0
EXPENDITURE																	0
Chair	4	8	3	5	6	6	5	6	6	7	11	6	74	75	1	80	75
Chief Executive	19	40	43	36	56	29	33	3	49	50	2	72	433	418	(15)	385	418
Council & Committees	0	17	23	24	1	39	30	21	17	6	13	19	211	255	44	346	255
Communications	70	123	31	66	69	98	139	116	75	75	73	111	1,047	1,034	(14)	1,133	1,034
Depreciation	68	75	69	69	82	73	75	75	75	76	62	54	852	832	(20)	762	832
Education	71	83	79	58	55	62	73	64	65	83	76	71	841	900	59	1,013	900
Facilities Manangement	79	169	37	137	91	76	93	164	68	72	135	23	1,145	1,428	283	1,185	1,428
Finance	62	57	57	50	48	69	72	84	45	62	56	58	720	718	(2)	719	718
Fitness to Practise	584	611	555	559	695	739	711	817	756	827	700	903	8,458	8,809	352	9,874	8,809
Human Resources & Partners	66	35	57	56	37	43	72	96	67	88	84	64	765	860	95	856	860
IT Department	119	92	72	99	118	119	98	107	109	98	132	147	1,310	1,269	(42)	1,227	1,269
Major Projects	28	4	108	(11)	(3)	0	6	1	1	1	55	44	234	210	(24)	257	210
Operations Office	52	45	82	47	52	58	67	78	44	86	45	51	706	627	(79)	587	627
Policy	20	23	17	18	16	18	19	19	20	24	39	23	257	326	69	332	326
Registration	156	170	164	293	346	173	255	210	219	178	175	195	2,534	2,516	(18)	2,347	2,516
Secretariat	15	11	21	17	14	18	20	18	16	22	17	17	206	238	32	281	238
										0	0	0					
TOTAL EXPENDITURE	1,413	1,562	1,420	1,526	1,683	1,621	1,769	1,878	1,631	1,755	1,678	1,857	19,793	20,515	722	21,384	20,516
		(132)	93	33	(83)	(125)	(206)	(164)	197	182	92	134	53	(457)	(544)	(4.55.4)	(450)
OPERATING SURPLUS/(DEFICIT)	32	(132)	93	33	(83)	(125)	(206)	(164)	197	182	92	134		(437)	(511)	(1,554)	(458)
Grant income	0	0	0	0	490	0	43	500	0	37	74	261	1,405	1,405	0	(1,750)	(1,750)
Costs relating to the transfer of GSCC	13	108	144	109	33	0	(5)	(5)	0	(2)	0	0	396	396	0	477	477
Costs relating to the name change	0	11	35	45	14	8	(3)	(7)	(1)	4	0	3	109	109	0	142	142
Social Workers FTP	4	41	50	37	72	131	99	75	46	176	133	134	998	998	0	0	844
Employee Costs - GSCC staff transfer	0	0	0	7	23	101	0	0	-0	0	0	(3)	28	28	0	0	31
Costs Relating to Herbal Medicine	0	0	0	0	6	0	0	0	0	0	0	0		6	0	0	6
Payroll costs for secondment to DOH	0	0	0	0	0	0	0	0	0	10	3	3	16	16	0	0	13
Investment Income	0	1	12	0	0	10	28	12	15	14	18	31	141	141	0	0	(111)
Impairment on Freehold land and buildings				5	5		0	0	0	0	0	(125)	(125)	(125)	Ū	Ĵ	()
TOTAL SURPLUS/(DEFICIT)	15	(291)	(125)	(165)	258	(255)	(226)	285	166	56	47	165	(79)	(589)	(511)	(1,185)	(110)

Finance Department





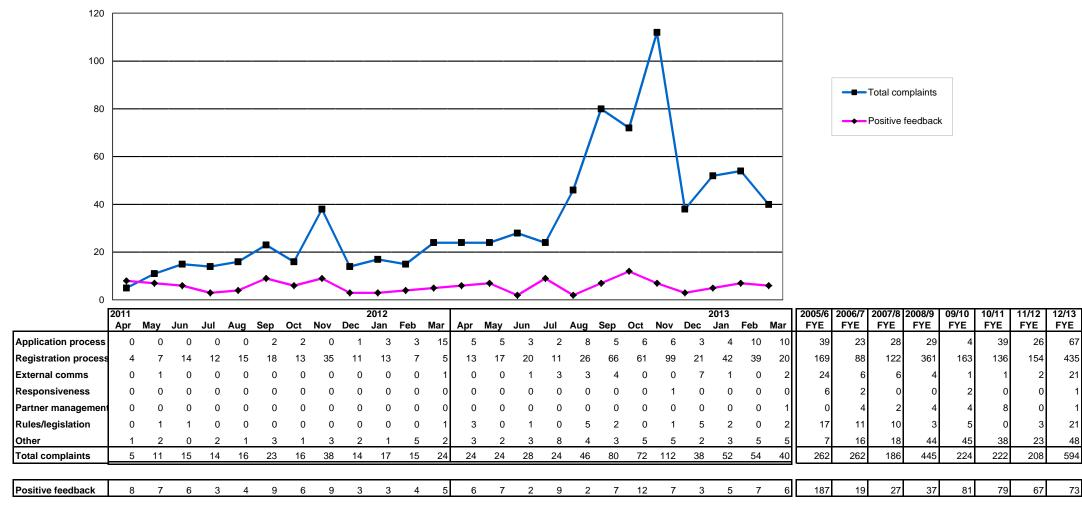
	2012									2013			Total to	Reforecast	Total
	April	Мау	Jun	Jul	Aug	Sep	Oct	Nov	Dec	Jan	Feb	Mar			Expenditure
	£000	£000	£000	£000	£000	£000	£000	£000	£000	£000	£000	£000	£000	£000	£000
EXPENDITURE															
Chair	2	(2)	3	1	(0)	(0)	0	(1)	(1)	(2)	1	2	1	75	74
Chief Executive	8	(15)	(18)	(6)	9	3	(3)	20	(11)	10	(12)	8	(15)	418	433
Council & Committees	11	3	13	(4)	6	(3)	13	(34)	15	(5)	30	11	44	255	211
Communications	(13)	(17)	44	31	(7)	(4)	(29)	0	(19)	35	(34)	(13)	(14)	1,034	1,047
Depreciation	(2)	(9)	(4)	(5)	(18)	(9)	(7)	54	(0)	(1)	(19)	(2)	(20)	832	841
Education	9	17	14	23	18	14	10	(90)	89	(83)	36	9	59	900	841
Facilities Manangement	5	(21)	4	(38)	9	23	9	(20)	9	31	272	5	283	1,428	1,145
Finance	2	9	5	11	15	(6)	(11)	(16)	6	(37)	21	2	(2)	718	720
Fitness to Practise	63	84	42	80	(86)	125	116	(417)	348	(184)	180	63	352	8,809	8,458
Human Resources & Partners	6	30	(48)	23	7	20	19	(55)	0	59	33	6	95	860	765
IT Department	(20)	8	34	0	(18)	(10)	2	7	2	9	(55)	(20)	(42)	1,269	1,310
Major Projects	(2)	5	(33)	1	35	(0)	(6)	2	(1)	21	(45)	(2)	(24)	210	234
Operations Office	1	(4)	3	(1)	(32)	(7)	(19)	68	(101)	2	11	1	(79)	627	706
Policy	(21)	74	(72)	22	1	5	6	(8)	2	26	35	(21)	69	326	257
Registration	38	50	(50)	(132)	82	19	4	(19)	(11)	119	(117)	38	(18)	2,516	2,534
Secretariat	7	12	4	6	9	8	5	(46)	(2)	(6)	36	7	32	238	206
												0			
TOTAL BUDGET VARIANCE	94	223	(61)	13	29	177	108	(555)	325	(5)	374	94	722	20,515	19,782
TOTAL MONTHLY BUDGET	1,507	1,785	1,359	1,539	1,712	1,798	1,878	1,323	1,956	1,751	2,051	1,951			20,609
TOTAL EXPENDITURE	1,413	1,562	1,420	1,526	1,683	1,621	1,769	1,878	1,631	1,755	1,678	1,857			19,793

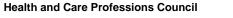
	Actual	2012									2013		
		April	Мау	Jun	Jul	Aug	Sep	Oct	Nov	Dec	Jan	Feb	Mar
	£000	£000	£000	£000	£000	£000	£000	£000	£000	£000	£000	£000	£000
Non-current Assets													
Property, Plant and Machinery		3,369	3,359	3,399	3,395	3,398	3,405	3,398	3,387	3,381	3,390	3,385	3,338
Intangible assets		1,670	1,631	1,581	1,578	1,540	1,477	1,420	1,321	1,263	1,237	1,205	1,218
TOTAL FIXED ASSETS		5,039	4,990	4,980	4,973	4,938	4,882	4,818	4,708	4,644	4,627	4,590	4,556
CURRENT ASSETS													
Other current assets		604	705	607	623	860	442	455	352	380	390	404	543
Bank & Cash		7,964	7,064	7,363	6,880	8,168	10,762	11,108	12,805	12,811	12,218	13,017	15,584
	0	8,568	7,769	7,970	7,503	9,028	11,204	11,563	13,157	13,191	12,608	13,421	16,127
CURRENT LIABILITIES													
Trade and other payables		(529)	(875)	(354)	(707)	(525)	(544)	(567)	(632)	(289)	(500)	(389)	(954)
Other Liabilites		(1,220)	(934)	(1,358)	(1,065)	(1,322)	(1,393)	(1,357)	(1,165)	(1,202)	(1,185)	(1,233)	(1,159)
Deferred income		(9,932)	(9,294)	(9,717)	(9,349)	(10,505)	(12,790)	(13,324)	(14,651)	(14,760)	(13,682)	(14,475)	(16,489)
	0	(11,681)	(11,103)	(11,429)	(11,121)	(12,352)	(14,727)	(15,248)	(16,448)	(16,251)	(15,367)	(16,097)	(18,602)
Total assets less liabilites	0	1,926	1,656	1,521	1,355	1,614	1,359	1,133	1,417	1,584	1,868	1,916	2,081
Represented by:													
Revaluation Reserve		0	0	0	0	0	0	0	0	0	0	0	
Income and expenditure account		1,926	1,656	1,521	1,355	1,614	1,359	1,133	1,418	1,585	1,868	1,916	2,081
	0	1,926	1,656	1,521	1,355	1,614	1,359	1,133	1,418	1,585	1,868	1,916	2,081

Health Professions Council

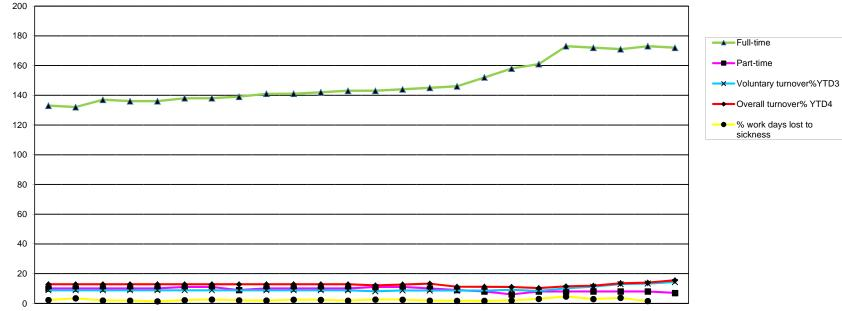
	Actual	2012									2013			Total
	Mar 12	April	Мау	Jun	Jul	Aug	Sep	Oct	Nov	Dec	Jan	Feb	Mar	
r	£000	£000	£000	£000	£000	£000	£000	£000	£000	£000	£000	£000	£000	£000
Opening Balance		8,709	7,964	7,064	7,363	6,880	8,168	10,762	11,108	12,805	12,811	12,218	13,017	
Registration Income		1,445	1,430	1,513	1,559	1,600	1,496	1,564	1,714	1,828	1,937	1,769	1,991	19,846
Investment Income		1	0	12	0	0	10	28	12	15	15	19	30	142
Investment Sales		0	0	0	0	0	0	0	0	0	0	0		0
Deferred Income Movements		(562)	(641)	424	(366)	1,135	2,305	534	1,326	110	(1,078)	793	2,014	5,994
Department of Health funding		0	0	0	0	0	490	43	500	0	275	73	262	1,643
Total Cash Receipts		884	789	1,949	1,193	2,735	4,301	2,169	3,552	1,953	1,149	2,654	4,297	27,625
Expenditure		1,430	1,712	1,659	1,724	1,831	1,761	1,864	1,941	1,676	1,941	1,813	1,968	21,320
Depreciation		(72)	(72)	(68)	(68)	(82)	(72)	(75)	(75)	(75)	(76)	(63)	(55)	(852)
Asset disposal / writeoff		0	0	0	0	0	0	0	0	0	0	0	0	0
Aged Cred / Accrual Movements		29	(60)	77	(60)	103	(247)	12	128	305	(194)	64	(492)	(335)
Debtor Movements		88	101	(98)	17	(453)	272	13	(103)	28	11	13	138	27
Payments to Creditors		1,475	1,681	1,570	1,614	1,399	1,714	1,814	1,892	1,934	1,682	1,827	1,559	20,161
Capital Expenditure		154	8	80	62	47	(2)	9	(35)	11	58	26	171	589
Capital write-off/Adjustments		0	0	0	0	0	0	0	0	0	0			0
Investment Purchases		0	0	0	0	0	0	0	0	0	0			0 0
Other Payments		154	8	80	62	47	(2)	9	(35)	11	58	26	171	589
Closing Balance		7,964	7,064	7,363	6,880	8,168	10,762	11,108	12,805	12,811	12,218	13,017	15,584	

Feedback April 2011 - March 2013





Human Resources Department



	2011									2012												2013			2005/6	2006/7	2007/8	2008/0	09/10	10/11	11/12	12/13
	Apr	May	Jun	Jul	Aug	Sep	Oct	Nov			Feb	Mar	Apr	May	Jun	Jul	Aua	Sep	Oct	Nov			Feb	Mar	FYE	FYE		FYE	FYE			
EMPLOYEES			• • • • •												• • • • •	• • • •						• • • • •										
Budgeted employees	148	148	148	148	148	148	148	148	148	148	148	148	165	165	165	165	186	186	186	186	186	186	186	186				124	132	144	148	186
Total employees	143	142	147	146	146	149	149	149	151	151	152	153	154	155	155	155	160	164	169	180	180	179	182	179	78	79	107	116	136	142	153	179
Full-time	133	132	137	136	136	138	138	139	141	141	142	143	143	144	145	146	152	158	161	173	172	171	173	172	73	75	104	113	124	131	143	173
Part-time	10	10	10	10	10	11	11	9	10	10	10	10	11	11	10	9	8	6	8	8	8	8	8	7	5	4	3	3	5	11	10	7
FTE	142	140	145	144	144	145	145	148	149	149	149	151	152	153	153	153	159	163	168	180	179	178	180	178	76	77	106	115	127	140	151	178
Permanent	139	139	138	139	138	139	138	136	141	144	150	142	146	147	148	148	154	159	166	177	175	173	176	174	74	78	101	113	126	134	142	174
Fixed-Term Contracts	4	5	9	7	8	10	11	14	8	9	10	11	8	8	7	7	6	5	3	3	5	6	5	5	4	1	5	4	3	8	11	5
Starters (permanent)	0	0	0	0	0	0	0	0	2	0	0	2	0	2	2	1	7	4	4	11	1	2	4	1	6	46	42	36	37	15	4	39
Starters (fixed-term)	0	2	7	2	2	4	1	1	2	1	1	1	2	1	0	0	0	1	1	3	2	1	0	0		1	13	7	8	10	24	11
Voluntary resignations ¹	2	1	1	1	2	0	2	0	1	1	1	1	1	2	1	1	2	1	1	3	3	4	2	3	3	20	17	22	22	10	13	24
Compulsory leavers ²	0	0	0	3	0	1	0	1	1	0	0	0	0	0	1	0	0	0	0	0	0	0	0	1		1	8	3	3	5	6	2
Total leavers (vol. & comp.)	2	1	1	4	2	1	2	1	2	1	1	1	1	2	2	1	2	1	1	3	3	4	2	4	-	21	25	25	25	15	19	26
Voluntary turnover%YTD ³	9	9	9	9	9	9	9	9	9	9	9	9	8	9	9	9	9	9	8	10	11	13	13	14	*	30	26	19	16	7	9	14
Overall turnover% YTD ⁴	13	13	13	13	13	13	13	13	13	13	13	13	12	13	13	11	11	11	10	11	12	13	14	16		-	-	20	20	11	13	16
Agency days	55	36	22	31	46	87	91	76	21	21	27	56	60	124	204	434	573	501	588	847	468	122	100	104	95	2590	2742	1,149	1385	360	568	4123
% work days lost to sickness	2	3	2	2	1	2	3	2	2	2	2	2	3	2	2	2	2	2	3	5	3	4	2	3	*	4	3	4	3	2	2	2
Average sick-days YTD	6	6	6	6	6	6	6	6	6	6	6	6	6	5	5	5	5	5	6	6	6	7	7	7				8	7	7	6	6
Sick-days	69	106	63	55	43	71	80	67	57	71	76	61	84	88	60	58	59	71	112	183	114	146	63	102	846	795	777	847	943	843	819	1140
O.H. Refs	1	1	0	2	1	2	1	1	3	2	1	0	3	4	1	4	1	2	1	4	4	4	3	4	0	18	19	27	10	13	15	35

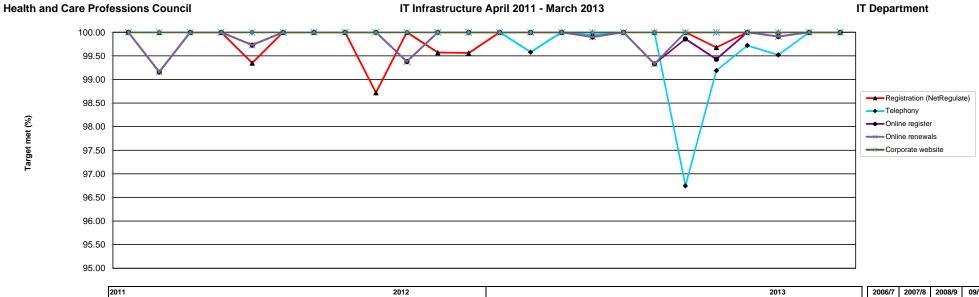
¹ Voluntary Resignations:

² Compulsory Leavers:

³ Voluntary Turnover YTD:

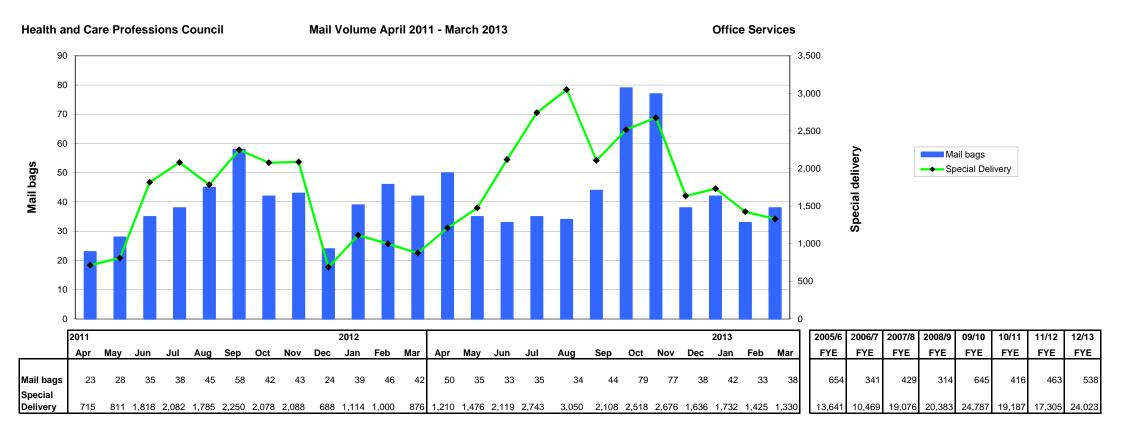
⁴ Overall Turnover:

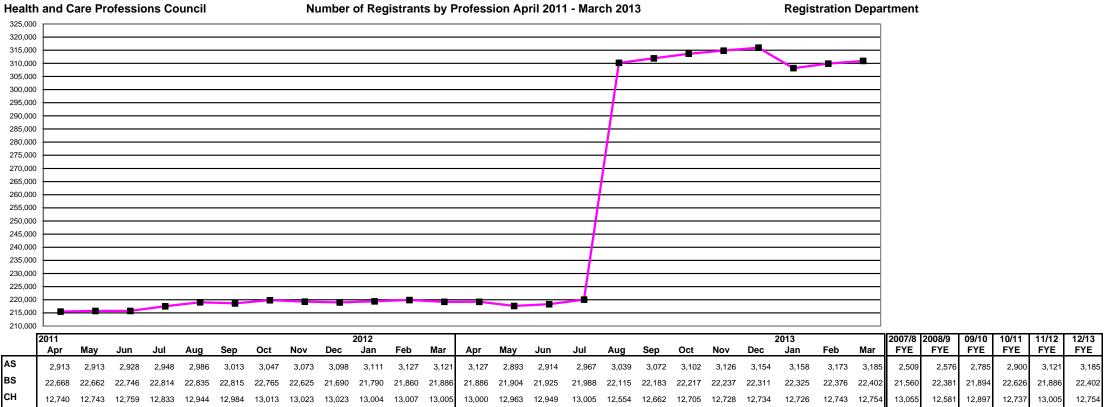
FTE



	2011									2012											1	2013			2006/7	2007/8	2008/9	09/10	10/11	11/12	12/13
Service availability	Apr	Мау	Jun	Jul	Aug	Sep	Oct	Nov	Dec	Jan	Feb	Mar	Apr	Мау	Jun	Jul	Aug	Sep	Oct	Nov	Dec	Jan	Feb	Mar	FYE	FYE	FYE	FYE	FYE	FYE	YTD
Corporate website	100.00	100.00	100.00	100.00	100.00	100.00	100.00	100.00	100.00	100.00	100.00	100.00	100.00	100.00	100.00	100.00	100.00	100.00	100.00	100.00	100.00	100.00	100.00	100.00	99.99	100.00	100.00	99.99	100.00	100.00	100.00
Online register	100.00	99.16	100.00	100.00	99.73	100.00	100.00	100.00	100.00	99.38	100.00	100.00	100.00	100.00	100.00	99.90	100.00	99.33	99.86	99.43	100.00	99.91	100.00	100.00					99.51	99.86	99.87
Online renewals	100.00	99.16	100.00	100.00	99.73	100.00	100.00	100.00	100.00	99.38	100.00	100.00	100.00	100.00	100.00	99.90	100.00	99.33	100.00	100.00	100.00	99.91	100.00	100.00					99.51	99.86	99.93
Registration (NetRegulate)	100.00	100.00	100.00	100.00	99.35	100.00	100.00	100.00	98.72	100.00	99.57	99.56	100.00	100.00	100.00	100.00	100.00	100.00	100.00	99.68	100.00	100.00	100.00	100.00	99.99	99.87	99.89	99.98	99.96	99.77	99.97
Telephony	100.00	100.00	100.00	100.00	100.00	100.00	100.00	100.00	100.00	100.00	100.00	100.00	100.00	99.58	100.00	99.94	100.00	100.00	96.75	99.19	99.72	99.52	100.00	100.00	99.99	99,83	99.92	100.00	99.98	100.00	99.56

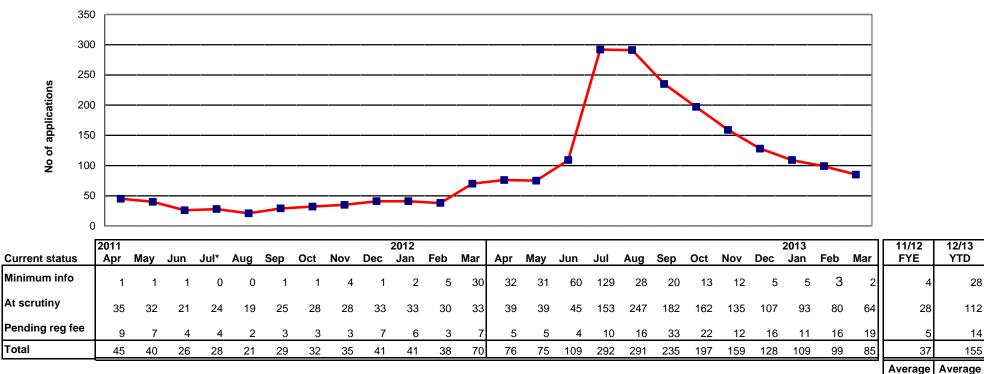
Performance targets	Uptime target	Period
Corporate website	98.30	24 hr X 7 days
Online register	98.30	24 hr X 7 days
Online renewals	98.30	24 hr X 7 days
Registration (NetRegulate)	97.85	10 hr X 5 days
Telephony	98.45	10 hr X 5 days





	Apr	May	Jun	Jul	Aug	Sep	Oct	Nov	Dec	Jan	Feb	Mar	Apr	Мау	Jun	Jul	Aug	Sep	Oct	Nov	Dec	Jan	Feb	Mar	FYE	FYE	FYE	FYE	FYE	FYE
AS	2,913	2,913	2,928	2,948	2,986	3,013	3,047	3,073	3,098	3,111	3,127	3,121	3,127	2,893	2,914	2,967	3,039	3,072	3,102	3,126	3,154	3,158	3,173	3,185	2,509	2,576	2,785	2,900	3,121	3,185
BS	22,668	22,662	22,746	22,814	22,835	22,815	22,765	22,625	21,690	21,790	21,860	21,886	21,886	21,904	21,925	21,988	22,115	22,183	22,217	22,237	22,311	22,325	22,376	22,402	21,560	22,381	21,894	22,626	21,886	22,402
СН	12,740	12,743	12,759	12,833	12,944	12,984	13,013	13,023	13,023	13,004	13,007	13,005	13,000	12,963	12,949	13,005	12,554	12,662	12,705	12,728	12,734	12,726	12,743	12,754	13,055	12,581	12,897	12,737	13,005	12,754
cs	4,666	4,682	4,704	4,699	4,686	4,498	4,524	4,564	4,584	4,609	4,637	4,665	4,679	4,725	4,728	4,735	4,754	4,749	4,755	4,779	4,792	4,800	4,816	4,847	4,183	4,405	4,444	4,622	4,665	4,847
DT	7,348	7,360	7402	7,537	7,632	7,663	7,709	7,724	7,731	7,745	7,760	7,782	7,789	7,776	7,777	7,579	7,731	7,784	7,820	7,836	7,838	7,853	7,868	7,890	6,663	6,700	7,160	7,323	7,782	7,890
HAD	1,591	1,596	1,596	1,619	1,644	1,652	1,667	1,684	1,694	1,703	1,713	1,772	1,724	1,731	1,725	1,758	1,694	1,725	1,748	1,765	1,780	1,788	1,801	1,806				1,587	1,772	1,806
от	32,186	32,240	32,334	32,514	32,808	32,757	32,802	31,399	31,591	31,705	31,840	31,946	31,928	32,120	32,187	32,454	32,879	33,044	33,171	33,359	33,456	33,500	33,612	33,717	28,107	30,122	30,351	32,134	31,946	33,717
ODP	10,339	10,336	10,381	10,398	10,463	10,684	10,814	10,831	10,863	10,899	10,910	10,929	10,929	10,966	10,978	11,001	11,089	11,303	11,424	11,438	11,468	11,188	11,217	11,246	9,458	9,587	10,085	10,314	10,929	11,246
OR	1,302	1,303	1,295	1,296	1,304	1,268	1,279	1,281	1,286	1,285	1,288	1,286	1,286	1,284	1,282	1,291	1,313	1,316	1,322	1,324	1,327	1,321	1,327	1,329	1,239	1,278	1,260	1,303	1,286	1,329
PA	16,861	16,926	17,003	17,086	17,210	17,083	17,377	17,559	17,652	17,714	17,829	17,913	17,935	17,997	18,032	18,162	18,340	18,661	18,883	19,014	19,116	19,153	19,289	19,373	13,703	15,019	15,766	16,785	17,913	19,373
PH	45,061	45,147	45,322	45,722	46,096	46,247	46,354	46,533	46,618	46,689	46,699	46,516	46,479	44,514	44,785	45,402	45,908	46,125	46,332	46,450	46,532	46,592	46,708	46,842	42,490	42,676	44,651	45,002	46,516	46,842
PYL	17,209	17,211	16,451	16,711	16,799	16,916	17,172	17,444	17,557	17,656	17,761	17,845	17,864	18,015	18,072	18,156	18,271	18,415	18,775	18,997	19,121	19,169	19,294	19,341			15,583	17,161	17,845	19,341
РО	905	903	906	908	912	865	870	878	884	890	890	893	894	897	910	917	923	923	930	930	932	933	935	936	832	877	869	901	893	936
RA	26,616	26,616	26,767	27,202	27,413	27,535	27,651	27,712	27,697	27,569	27,470	26,480	26,533	26,666	26,807	27,245	27,542	27,652	27,751	27,787	27,814	27,802	27,767	27,820	23,541	25,318	25,195	26,614	26,480	27,820
SW*																	88,474	88,678	88,992	89,225	89,722	81,944	83,005	83,421						83,421
SL	13,118	13,130	13,159	13,244	13,307	12,663	12,805	12,965	13,020	13,066	13,127	13,173	13,175	13,214	13,253	13,390	13,608	13,660	13,776	13,876	13,918	13,951	14,003	14,033	11,375	12,169	12,371	13,086	13,173	14,033
Total	215,523	215,768	215,753	217,531	219,039	218,643	219,849	219,295	218,988	219,435	219,918	219,212	219,228	217,665	218,324	220,050	310,234	311,952	313,703	314,871	316,015	308,203	309,934	310,942	178,715	185,689	205,311	215,095	219,212	310,942
NOTE: I	nformatio	on captu	red last	day of e	each cale	endar mo	onth			*Social v	vorker s	ection o	of registe	r opene	d 1st Aug	g 2012 (c	overs E	ngland o	only)											

ned 1st Aug NOTE: Information captured last day of each calendar month 2012 (covers Engl and only)



Health and Care Professions Council Grandparent applications workflow process at end of each month April 2011 - March 2013

Registration Department

28

112

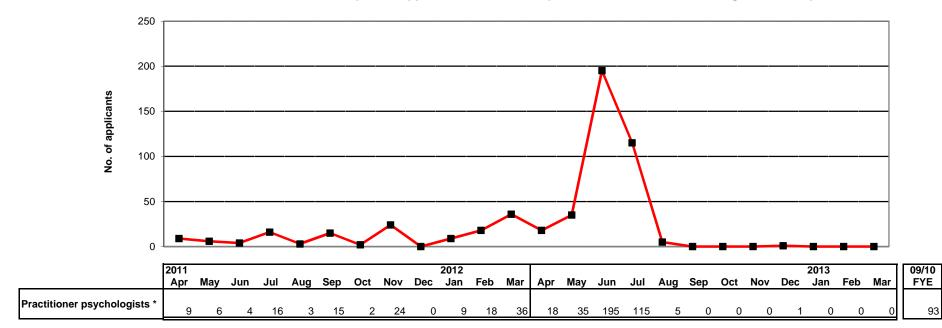
14

155

NOTE: Information covers grandparenting applications status progress only

Represents the current workload within the grandparenting section as at the end of the month

No new forms accepted after delivery of first post 2nd July 2012



Health and Care Professions Council New Grandparent Applications Received April 2011 - March 2013 Registration Department

* Practitioner psychologists section of register opened 1st July 2009 No new forms accepted after delivery of first post 2nd July 2012 10/11 11/12

FYE

142

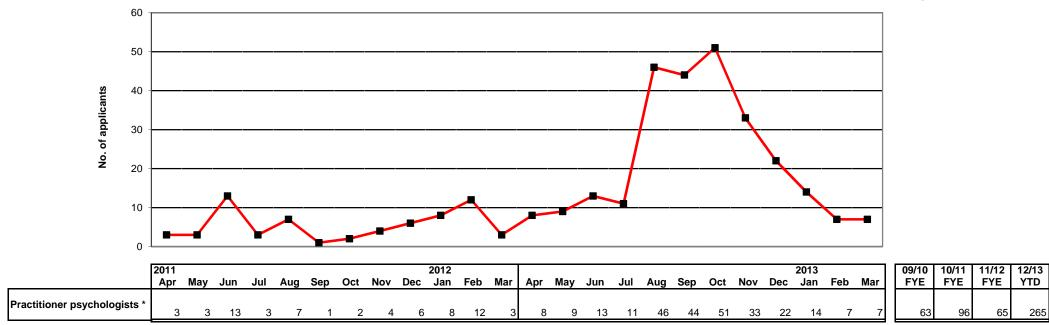
FYE

170

12/13

YTD

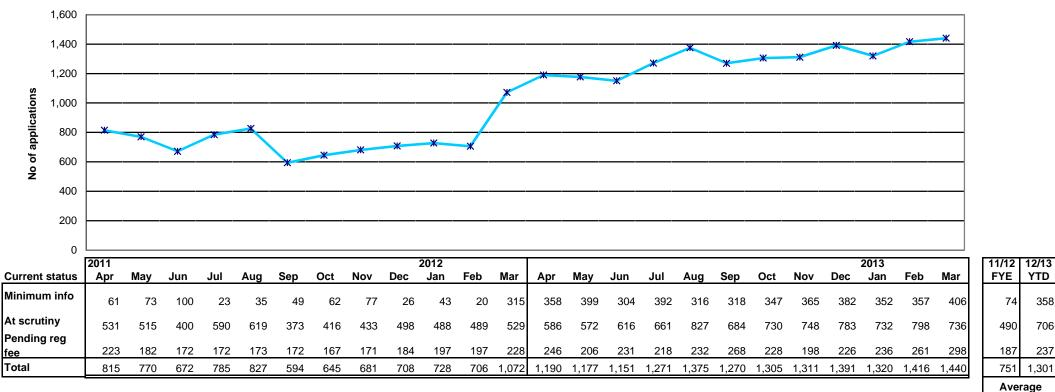
369



Health and Care Professions Council Grandparent registrations April 2011 - March 2013

Registration Department

* Practitioner psychologists section of register opened 1st July 2009 No new forms accepted after delivery of first post 2nd July 2012



YTD

358

706

237

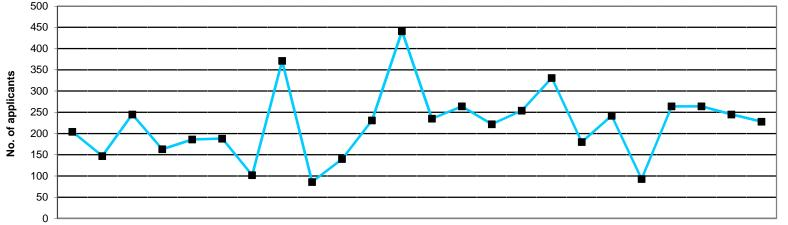
1,301

International applications workflow process at end of each month April 2011 - March 2013 **Registration Department** Health and Care Professions Council

NOTE: Information covers international applications status progress only

Represents the current workload within the International Department as at the end of the month

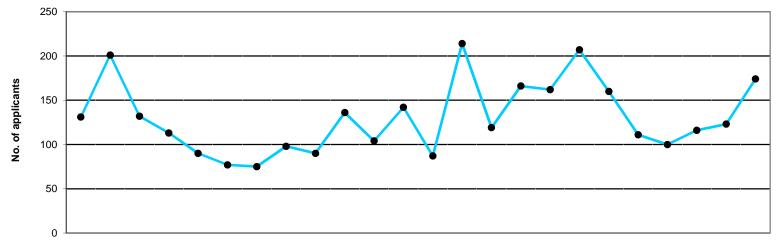
Registration Department



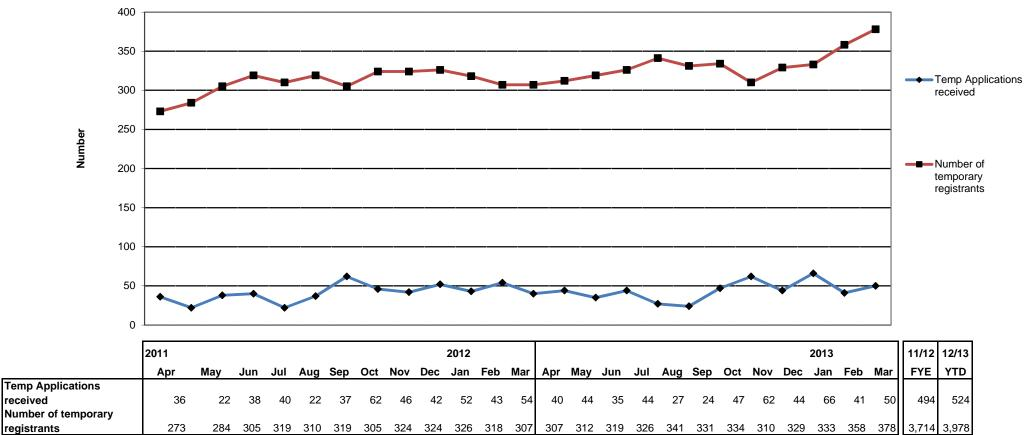
	2011									2012												2013			2008/9	09/10	10/11	11/12	12/13
	Apr	Мау	Jun	Jul	Aug	Sep	Oct	Nov	Dec	Jan	Feb	Mar	Apr	Мау	Jun	Jul	Aug	Sep	Oct	Nov	Dec	Jan	Feb	Mar	FYE	FYE	FYE	FYE	FYE
Arts Therapists	1	0	4	1	1	1	3	6	2	1	2	1	4	2	0	1	2	1	1	0	2	1	0	3	16	12	23	23	17
Bio. Scientists	13	9	18	16	14	16	8	38	3	17	22	23	14	32	26	36	20	14	25	6	11	20	17	16	307	290	273	197	237
Chirops/ Pods	3	3	3	3	3	2	1	4	1	1	4	3	0	2	2	1	4	1	4	0	2	2	3	2	23	34	25	31	23
CI Scientists	6	6	5	5	9	5	0	10	2	4	5	17	8	13	9	14	5	3	4	2	8	4	9	7	50	61	72	74	86
Dietitians	9	11	10	12	9	10	7	25	5	3	17	30	16	25	12	13	16	7	12	3	12	7	7	6	132	137	139	148	136
Hearing aid disps	2	0	0	1	0	2	0	1	0	1	1	2	2	1	1	2	1	0	1	0	0	1	2	1			6	10	12
OTs	21	22	29	10	21	31	13	39	9	22	24	65	17	26	29	29	31	26	41	10	23	32	29	27	404	340	381	306	320
ODPs	1	2	1	1	1	1	0	2	1	0	1	1	0	1	1	1	3	3	3	0	2	1	0	0	8	10	9	12	15
Orthoptists	0	0	0	2	0	1	0	0	1	0	0	0	1	1	0	1	1	0	1	0	0	0	0	0	3	1	5	4	5
Paramedics	3	2	3	6	5	5	4	4	0	3	1	4	5	4	5	5	5	3	8	3	4	4	6	6	46	50	39	40	58
Physiotherapists	71	55	97	49	69	51	26	137	36	42	83	158	97	97	73	72	70	48	70	34	85	97	73	63	774	745	796	874	879
Pract psychs	16	12	20	14	20	18	6	26	8	8	10	30	23	21	17	27	16	13	9	8	32	16	20	17		156	236	188	219
Prosth/Orthotists	2	0	0	1	1	1	1	1	0	0	2	1	0	1	1	1	2	0	2	0	1	1	1	0	9	3	10	10	10
Radiographers	34	15	43	28	22	25	20	55	13	25	41	76	29	27	33	37	27	24	29	9	32	33	30	26	364	312	417	397	336
Social workers*																	113	17	24	10	38	26	33	40					301
SLTs	22	10	12	14	11	19	13	23	5	13	18	30	19	11	13	14	15	20	8	8	12	19	15	14	154	173	166	190	168
Total	204	147	245	163	186	188	102	371	86	140	231	441	235	264	222	254	331	180	242	93	264	264	245	228	2,290	2,324	2,597	2,504	2,822

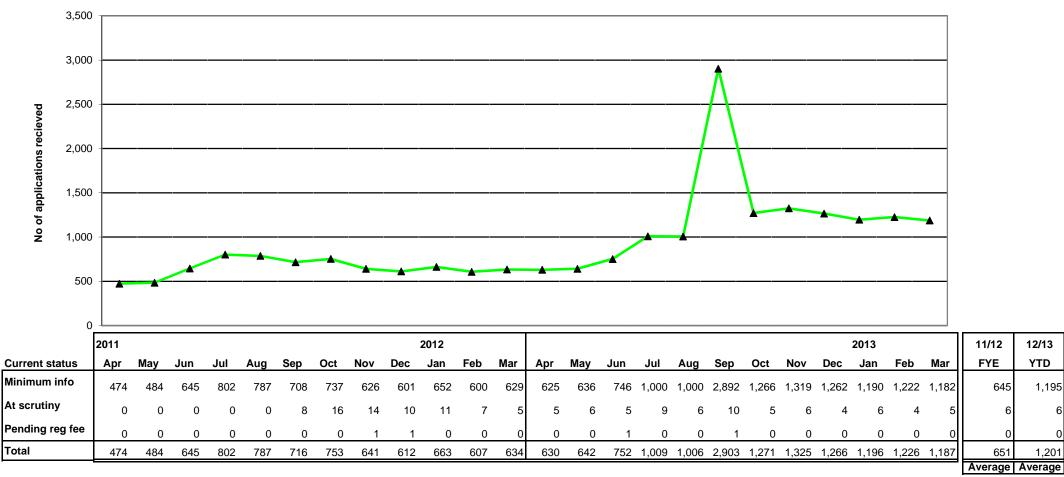
All received applications, including those that may subsequently be returned, rejected or withdrawn.

*Social worker section of register open 1st Aug 2012 (covers England only)



	2011									2012											:	2013			2007/8	2008/9	09/10	10/11	11/12	12/13
	Apr	May	Jun	Jul	Aug	Sep	Oct	Nov	Dec	Jan	Feb	Mar	Apr	May	Jun	Jul	Aug	Sep	Oct	Nov	Dec	Jan	Feb	Mar	FYE	FYE	FYE	FYE	FYE	FYE
Arts therapists	1	0	2	1	1	1	0	0	2	1	0	1	2	2	4	0	0	1	1	0	1	0	0	3	8	6	4	15	10	14
Bio. scientists	19	13	15	7	4	3	1	3	18	8	15	16	10	14	7	9	9	22	18	8	21	9	13	14	231	236	162	202	122	154
Chirops/ pods	6	3	0	0	1	2	2	0	1	1	0	0	2	0	0	0	6	1	1	1	1	0	2	1	39	27	15	17	16	15
CI scientists	4	3	2	0	1	0	1	2	1	1	4	4	3	3	0	3	3	1	6	2	0	5	3	5	30	28	22	26	23	34
Dietitians	5	5	2	12	8	6	11	3	4	8	4	10	2	5	0	23	14	13	7	3	6	8	7	9	94	97	80	88	78	97
Hearing aid disps	0	1	0	0	0	0	0	1	0	2	1	0	0	0	0	0	2	2	0	2	0	1	0	1				4	5	8
OTs	26	22	19	18	9	8	3	25	21	27	17	22	22	29	10	29	14	29	9	38	13	15	22	19	302	283	255	289	217	249
ODPs	0	0	0	0	0	2	0	0	0	0	1	0	0	0	0	0	0	0	0	0	0	0	1	0	5	2	5	3	3	1
Orthoptists	0	1	0	0	0	0	0	0	0	0	1	0	0	0	0	0	0	0	1	0	0	0	0	0	4	3	0	1	2	1
Paramedics	2	2	2	1	0	3	1	1	0	3	3	2	0	5	0	0	1	9	0	1	2	2	2	2	14	22	25	23	20	24
Physiotherapists	17	115	42	43	42	27	23	32	20	43	28	31	11	113	46	55	68	79	65	28	24	39	47	58	567	608	460	500	463	633
Pract psychs	3	1	26	5	6	7	3	8	8	12	9	3	5	7	12	11	8	11	9	6	7	5	5	9			95	127	91	95
Prosth/orthotists	1	0	1	0	0	0	1	1	1	2	0	0	1	0	0	0	0	0	1	0	0	1	3	0	6	3	1	6	7	6
Radiographers	31	28	11	20	16	17	7	13	9	14	5	45	22	26	24	18	25	33	25	8	12	9	4	35	428	336	206	270	216	241
Social workers*																	0	0	0	0	4	12	5	9						30
SLTs	16	7	10	6	2	1	22	9	5	14	16	8	7	10	16	18	12	6	17	14	9	10	9	9	134	105	114	130	116	137
Total	131	201	132	113	90	77	75	98	90	136	104	142	87	214	119	166	162	207	160	111	100	116	123	174	1,862	1,756	1,444	1,701	1,389	1,739





Health and Care Professions Council UK applications workflow process at end of each month April 2011 - March 2013

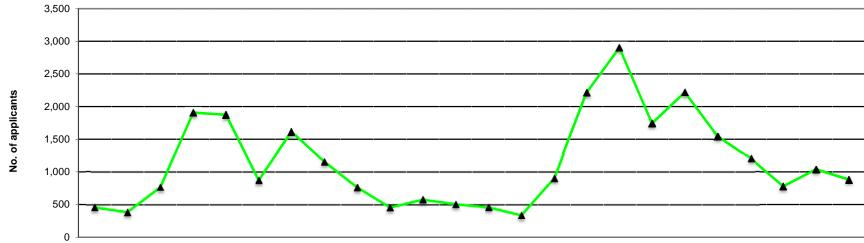
Registration Department

6

NOTE: Information covers UK applications only

Represents the current workload within the UK section as at the end of the month



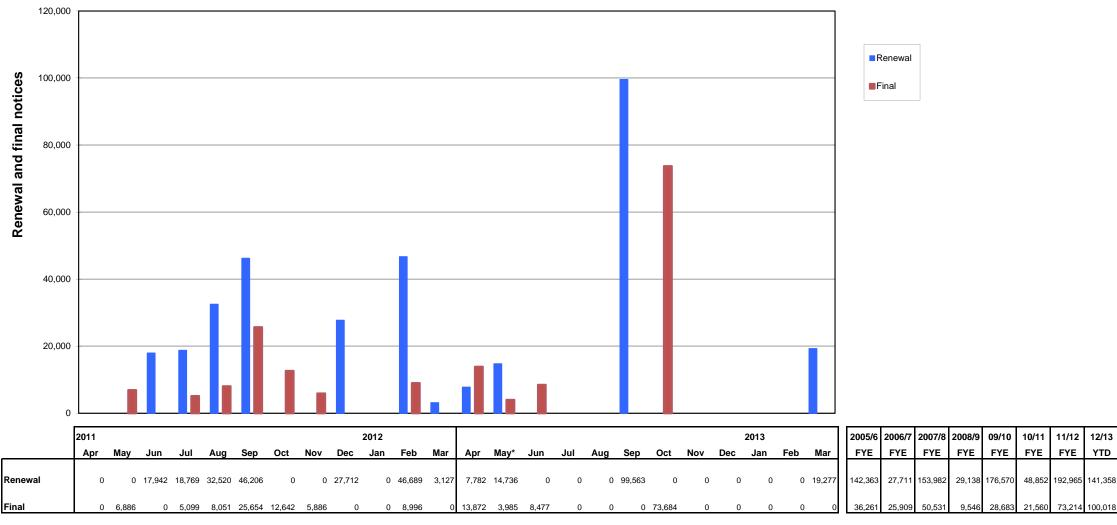


	-																												
	2011								:	2012											:	2013			2008/9	09/10	10/11	11/12	12/13
	Apr	May	Jun	Jul	Aug	Sep	Oct	Nov	Dec	Jan	Feb	Mar	Apr	May	Jun	Jul	Aug	Sep	Oct	Nov	Dec	Jan	Feb	Mar	FYE	FYE	FYE	FYE	YTD
Arts therapists	18	10	9	22	50	23	40	34	12	13	17	9	10	11	8	23	68	29	35	26	20	8	20	13	235	234	257	257	271
Bio. scientists	43	47	61	89	114	57	92	78	61	68	53	41	33	26	31	92	161	60	80	65	60	43	48	47	836	831	894	804	746
Chirops/pods	7	6	22	103	111	38	36	23	4	4	6	2	4	2	72	111	75	40	33	14	11	3	5	6	282	429	427	362	376
CI Scientists	39	26	22	24	31	4	18	27	14	21	27	26	34	18	13	17	24	5	5	23	17	25	17	26	469	218	240	279	224
Dietitians	17	10	47	120	81	29	42	17	6	6	8	19	29	13	40	147	105	24	26	10	4	6	9	31	452	444	453	402	444
Hearing aid disps	7	5	6	25	20	8	22	20	7	6	11	9	10	8	12	50	47	19	25	11	13	6	13	13			1,787	146	227
OTs	59	35	80	240	361	115	226	163	58	70	92	79	57	60	96	284	423	162	212	122	75	63	99	89	1,873	1,763	1,720	1,578	1,742
ODPs	17	29	23	37	130	173	148	48	31	9	11	30	54	14	15	24	183	193	115	18	32	17	11	39	636	508	622	686	715
Orthoptists	0	0	0	10	17	4	6	1	2	0	2	0	0	0	0	15	22	5	8	3	4	0	2	2	106	46	53	42	61
Paramedics	83	91	103	93	199	115	293	179	81	75	131	76	58	42	61	160	261	296	238	127	111	79	146	89	1,402	1,158	1,163	1,519	1,668
Physiotherapists	53	41	132	555	311	121	182	143	57	77	79	75	43	39	212	591	370	133	175	100	59	56	72	87	2,531	2,221	2,026	1,826	1,937
Pract psychs	81	54	77	59	76	59	295	250	89	73	72	73	73	46	70	58	70	118	325	152	105	46	85	54		2,138	2,043	1,258	1,202
Prosth/orthotists	1	2	4	4	7	0	5	7	1	1	0	3	2	3	15	10	8	3	4	1	0	0	2	3	51	37	39	35	51
Radiographers	16	13	156	406	228	72	109	59	20	11	27	23	28	38	219	483	237	96	102	42	26	20	17	35	1,377	1,251	1,221	1,140	1,343
Social workers*																	654	484	735	749	631	380	447	315					4,395
SLTs	20	19	24	120	140	58	101	107	321	25	42	42	25	20	40	151	192	76	99	82	39	27	47	33	834	759	739	1,019	
Total	461	388	766	1,907	1,876	876	1,615	1,156	764	459	578	507	460	340	904	2,216	2,900	1,743	2,217	1,545	1,207	779	1,040	882	11,084			11,353	

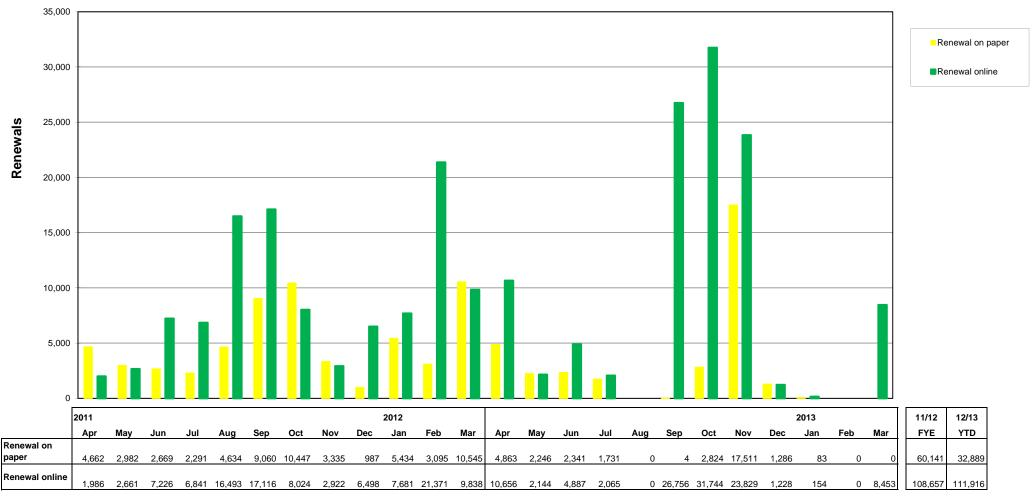
*Social worker section of register opened 1st Aug 2012 (covers England only)

12/13

YTD

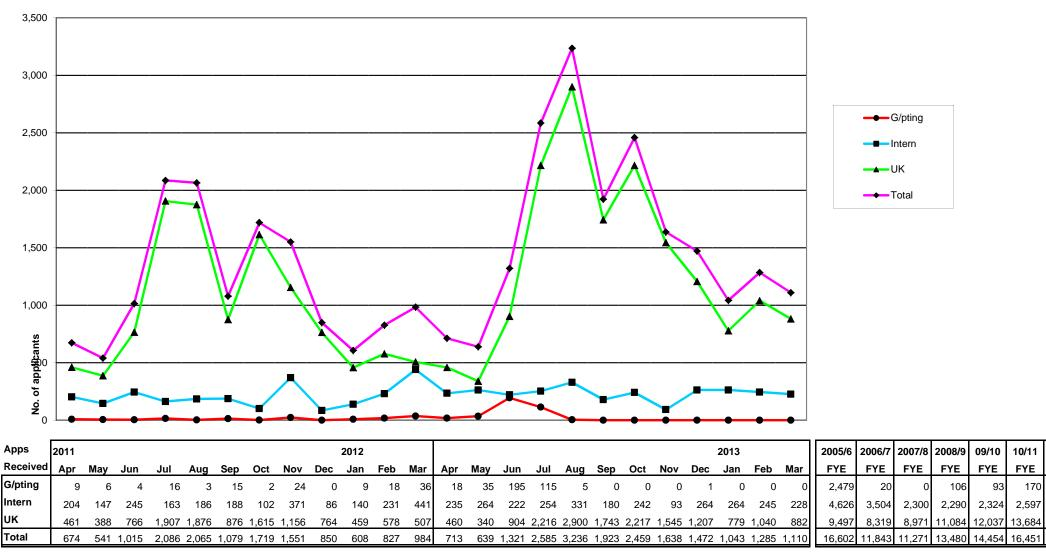


* From May 2012, in order to change registrants' behaviour and encourage more registrants to renew on time, the mailings of renewal notices and final notices were adjusted.



Health and Care Professions Council Renewal Information - on paper and online April 2011 - March 2013

Registration Department



Health and Care Professions Council Application Types Received April 2011 - March 2013

Registration Department

11/12

FYE

142

2,504

11,353

13,999

12/13

FYE

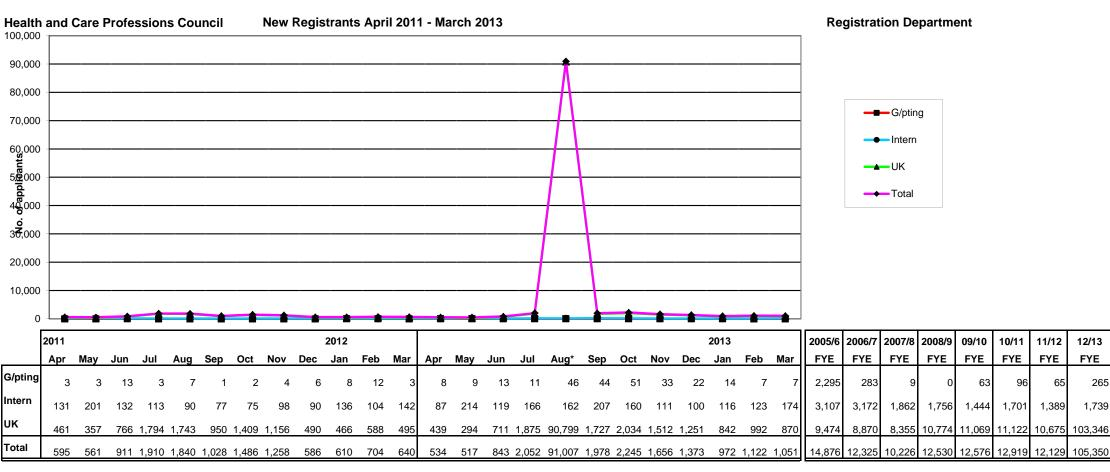
369

2,822

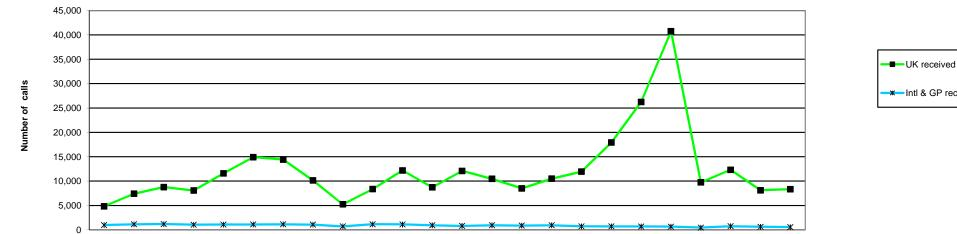
16,233

19,424

NB The data relates to application forms received, not total fees received.



* The inflated figure for UK for August includes the new SW's added on the 1st August 2012



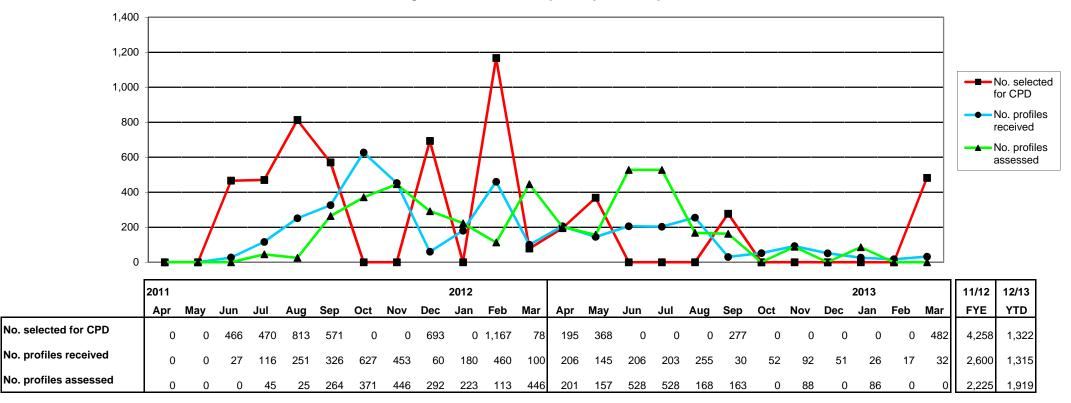
Health and Care Professions Council Registration Telephone Information April 2011 - March 2013

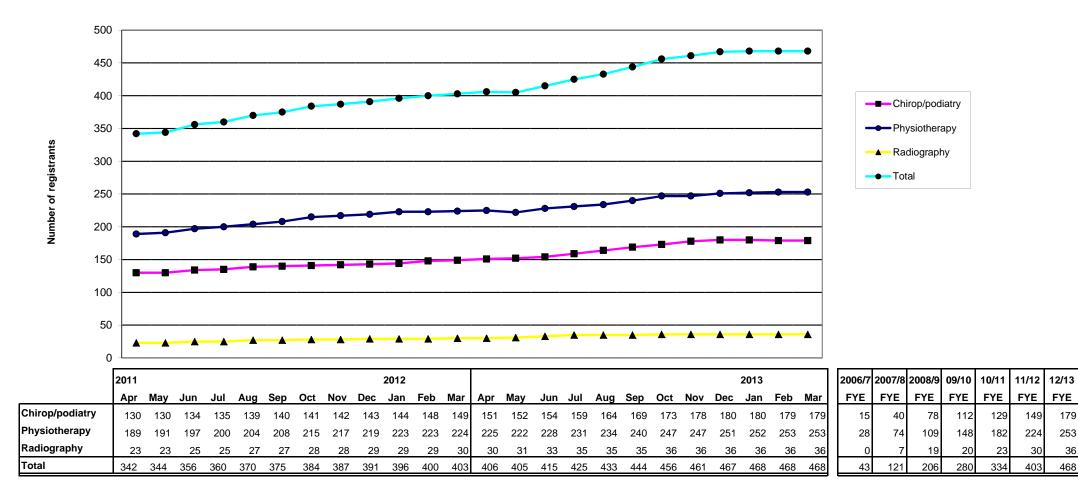
Registration Department

UK received -x-Intl & GP received

	2011								1	2012											2	2013			2005/6	2006/7	2007/8	2008/9	09/10	10/11	11/12	12/13
	Apr	Мау	Jun	Jul	Aug	Sep	Oct	Nov	Dec	Jan	Feb	Mar	Apr	Мау	Jun	Jul	Aug	Sep	Oct	Nov	Dec	Jan	Feb	Mar	FYE	FYE	FYE	FYE	FYE	FYE	FYE	YTD
Intl & GP																																
Intl & GP received	1,002	1,152	1,211	1,068	1,107	1,118	1,157	1,088	722	1,176	1,133	952	833	963	896	954	737	723	707	685	488	766	638	590	40,070	19,612	14,428	12,732	14,348	16,702	12,886	8,980
Answered	968	1,099	1,151	1,020	1,056	1,018	1,064	997	682	1,096	1,076	910	794	877	848	914	675	705	682	662	450	697	587	545	33,467	17,896	13,388	11,397	14,185	15,969	12,137	8,436
Calls answered (%)	97	95	95	96	95	94	92	92	95	93	95	96	95	91	95	96	92	98	96	97	92	91	92	92	84	92	93	90	95	96	94	94
Abandoned	34	53	60	48	51	100	93	91	40	80	57	42	39	86	48	40	62	18	25	23	38	69	51	45	6,627	1,716	1,040	1,335	841	712	749	544
Avg answer time (sec)	20	36	43	38	45	68	78	59	50	58	48	48	52	46	59	42	54	32	35	46	82	82	74	31	25	14	13	36	36	41	49	53
Avg talk time (min)	2.39	3.41	3.22	3.28	3.33	3.23	3.36	3.35	3.36	3.47	3.56	3.56	4.17	4.14	3.49	3.51	3.44	4.12	3.54	3.59	4.00	4.04	4.07	4.08	2.32	2.64	2.79	3,25	3.18	3.41	3.29	3.85
υκ																																
UK received	4,856	7,424	8,799	8,080	11,597	14,930	14,431	10,159	5,260	8,376	12,200	8,735	12,099	10,481	8,533	10,516	11,965	17,941	26,254	40,761	9,757	12,333	8,138	8,369	70,233	72,488	123,967	92,018	119,887	86,890	114,847	177,147
Answered	4,751	7,221	8,582	7,935	11,114	14,020	13,258	9,508	5,176	8,113	11,722	8,418	11,282	9,891	7,999	10,047	11,348	17,274	24,189	29,337	9,041	11,178	7,715	8,033	50,518	67,493	91,923	78,293	111,573	83,218	109,818	157,334
Calls answered (%)	98	97	97	97	96	94	92	93	98	96	96	96	93	94	94	95	95	96	92	72	93	91	95	96	70	93	79	92	95	96	96	92
Abandoned	105	203	217	145	483	910	1,173	651	84	263	478	317	817	590	534	469	617	667	2,065	11,424	716	1,155	423	336	10,719	6,335	32,034	13,725	8,314	3,652	5,029	19,813
Avg answer time (sec)	23	28	29	29	37	54	69	57	23	36	37	34	51	28	55	39	42	34	61	279	63	77	47	64	64	45	102	85	48	36	38	70
Avg talk time (min)	2.58	2.56	2.39	2.42	2.40	2.47	2.24	2.57	2.53	3.03	3.03	3.12	3.10	5.63	3.02	3.01	3.21	3.01	2.58	3.06	3.13	3.20	3.21	3.15	1.78	2.16	2.65	2,58	2.37	2.47	2.61	3.28

Continuing Professional Development process April 2011 - March 2013



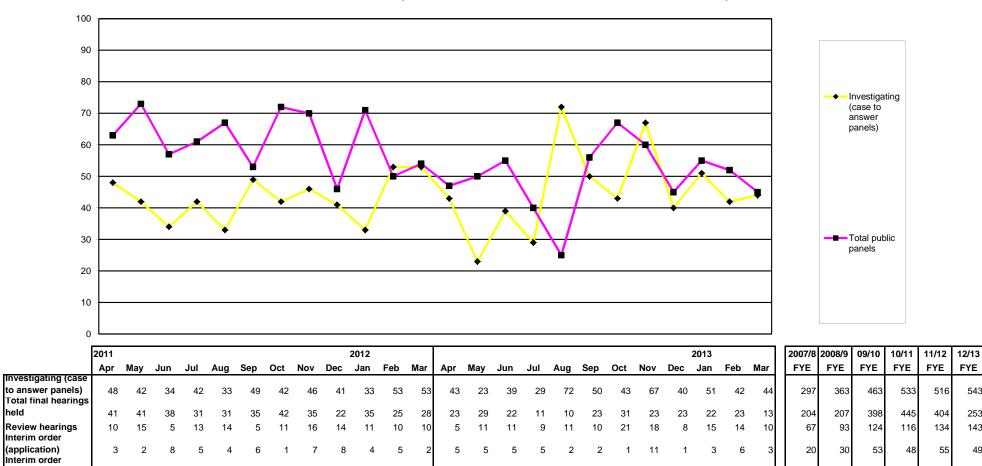


Health and Care Professions Council Number of registrants with supplementary prescribing rights April 2011 - March 2013

Total cases considered April 2011 - March 2013

Fitness to Practise Department

1,140



This table displays how many cases were considered by each type of panel

1,168

1,265

1,253

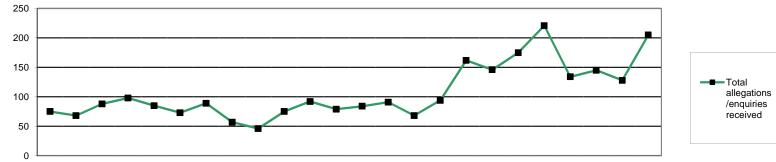
held

(review)

Total panels

Total public panels

Enquiries and Allegations: source April 2011 - March 2013



		2011								2	2012											2	2013			2005/6	2006/7	2007/8	2008/9	09/10	10/11	11/12	12/13
		Apr		Jun	Jul	Aug	Sep	Oct	Nov	Dec	Jan		Mar	Apr										Feb		FYE	FYE	FYE	FYE	FYE	FYE	FYE	FYE
	Total enquiries	45	26	29	48	46	45	49	33	27	45	58	49	64	69	45	76	145	134	162	200	120	130	116	191			109	142	243	275	500	1452
	Article 22(6)/Anon	18	8	16	27	19	23	23	20	10	21	20	21	7	0	2	8	1	4	5	7	5	3	6	8			14	15	15	58	226	56
	Employer	8	5	3	7	9	1	1	2	2	3	15	9	7	18	6	28	41	30	29	46	28	17	16	31			44	50	78	48	65	297
uiry	Other	1	2	1	0	1	3	4	0	1	3	1	1	0	18	4	1	10	3	6	13	5	12	7	5			2	10	14	4	18	84
enquiry	Other Registrant	0	3	2	4	2	9	7	0	0	6	3	6	5	6	5	2	5	18	5	10	13	10	3	11	Not reco	orded	13	19	18	44	42	93
ę	Police	0	1	0	0	0	0	1	1	0	1	1	0	1	1	0	1	2	5	2	0	0	2	2	2			3	4	4	1	5	18
urce	Professional body	0	1	0	0	0	0	0	0	0	0	0	2	2	0	0	0	0	1	2	4	2	4	3	0			1	2	0	0	3	18
Soure	Public	18	6	7	10	15	9	13	10	14	11	18	10	24	15	19	27	65	54	75	90	46	51	50	88			32	42	114	120	141	604
	Self-referral	NA	NA	NA	NA	NA	NA	NA	NA	NA	NA	NA	NA	18	11	9	9	21	19	38	30	21	31	29	46			NA	NA	NA	NA	NA	282
	Total allegations	30	42	59	50	39	28	40	24	19	30	34	30	20	22	23	18	17	12	13	21	14	15	12	14	316	322	315	341	529	484	425	201
	Article 22(6)/Anon	4	10	6	4	5	10	4	4	2	4	1	3	0	0	1	0	0	0	0	0	0	0	1	0	57	23	49	48	92	108	57	2
u	Employer	9	16	36	27	17	13	25	11	12	14	25	19	15	14	8	7	16	10	11	13	13	11	7	13	113	164	127	149	182	169	224	138
Ξ	Other	1	2	3	0	3	0	1	0	1	1	2	1	0	1	0	2	0	0	0	0	0	0	0	0	30	16	22	30	45	14	15	3
alle	Other Registrant	1	0	2	1	3	1	0	2	0	0	1	0	1	0	2	0	0	2	0	0	0	0	1	0	13	7	3	14	21	30	11	6
ę	Police	1	2	5	4	5	1	0	1	0	2	0	1	0	3	0	1	0	0	0	2	1	1	1	0	27	31	32	32	36	24	22	9
Source	Professional body	2	2	0	2	0	0	1	0	1	1	0	0	0	0	0	0	0	0	0	2	0	0	0	1	0	1	6	1	1	3	9	3
Sol	Public	12	10	7	12	6	3	9	6	3	8	5	6	3	3	11	7	0	0	0	2	0	2	2	0	61	77	76	67	152	136	87	30
	Self-referral	NA	NA	NA	NA	NA	NA	NA	NA	NA	NA	NA	NA	1	1	1	1	1	0	2	2	0	1	0	0							0	10
	Barring allegation	0	0	0	0	0	0	0	0	0	1	0	0	0	0	0	0	0	0	0	1	0	0	0	0			N/A			4	1	1
e	Convict/caution	4	5	9	12	9	9	3	3	2	13	10	3	1	0	0	0	0	0	0	1	1	0	1	0	41	41	49	51	68	60	82	4
type	Health	1	5	6	2	0	0	1	1	0	0	4	0	0	0	0	0	0	0	0	0	0	0	0	0	2	1	1	7	5	6	20	0
ion	Incorrect or	0	1	1	1	0	0	2	0	0	0	1	0	0	0	0	0	0	0	0	0	0	0	0	0	33	3	4	6	10	1	6	0
gat	competence	4	5	4	7	1	0	6	0	21	37	45	4	2	2	6	3	0	0	0	1	1	1	0	1	33	44	29	50	91	27	134	17
•	Misconduct	62	51	67	71	29	19	28	20	21	22	29	23	3	11	16	8	4	3	4	7	0	4	5	5	205	228	177	223	354	381	442	70
	Not classified	4	1	1	4	0	0	0	0	1	2	3	0	14	9	1	1	13	9	9	0	0	0	0	0			24	3	0	4	16	62
	Other regulator Total allegations	0	0	0	1	0	0	0	0	0	0	0	0	0	0	0	0	0	0	0	0	0	0	0	0	1	0	2	1	0	1	1	0
	/enquiries																																
	received	75	68	88	98	85	73	89	57	46	75	92	79	84	91	68	94	162	146	175	221	134	145	128	205	314	318	424	483	772	759	925	1,653

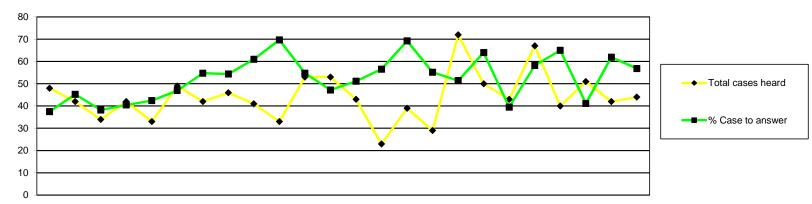
Enquiries and Allegations: Profession & source of complaint April 2012 to March 2013

Fitness to Practise Department

	Article			Other		Professional		
	22(6)/Anon	Employer	Other	registrant	Police	bodies	Public	Self referral
Arts therapists	0	3	2	0	0	0	1	1
Biomedical scientists	3	11	2	13	0	0	0	8
Chiropodists & podiatrists	3	7	2	4	3	1	28	5
Clinical scientists	1	1	1	3	0	0	2	1
Dietitians	1	5	0	0	0	1	3	3
Hearing aid dispensers	2	8	0	1	0	2	11	1
Occupational therapists	4	27	0	7	0	1	19	18
ODPs	2	29	1	1	1	1	3	7
Orthoptists	0	0	0	0	0	0	1	1
Paramedics	26	87	15	17	1	0	18	98
Physiotherapists	0	25	10	4	6	3	56	19
Practitioner psychologists	2	20	23	19	1	1	100	13
Prosthetists & orthotists	1	0	0	0	0	0	0	0
Radiographers	1	25	2	5	5	0	4	13
Social workers	12	176	30	22	10	11	371	101
SLTs	0	11	1	1	0	0	16	4
Total	58	435	89	97	27	21	633	293

Total 2007/8	Total 2008/9	Total 2009/10	Total 2010/11	Total 2011/12	1 otal 2012/13
16	10	5	9	4	7
26	43	39	36	66	37
40	62	76	74	55	53
6	8	4	10	9	9
14	1	12	9	12	13
			44	23	25
45	55	79	63	96	76
38	55	37	39	63	45
3	0	2	0	2	2
94	100	162	188	253	262
85	95	127	104	118	123
N/A	N/A	149	117	139	179
3	6	7	1	2	1
32	34	47	40	58	55
					733
22	14	26	25	25	33
424	483	772	759	925	1,653

Fitness to Practise Department



	2011								:	2012											2	2013			2006/7	2007/8	2008/9	09/10	10/11	11/12	12/13
	Apr	Мау	Jun	Jul	Aug	Sep	Oct	Nov	Dec	Jan	Feb	Mar	Apr	May	Jun	Jul	Aug	Sep	Oct	Nov	Dec	Jan	Feb	Mar	FYE	FYE	FYE	FYE	FYE	FYE	FYE
Total cases heard	48	42	34	42	33	49	42	46	41	33	53	53	43	23	39	29	72	50	43	67	40	51	42	44	178	299	363	499	533	516	543
Referred to CCC (Reg representations)	12	13	10	13	11	16	16	15	17	17	23	13	12	7	16	13	20	19	11	26	13	15	17	12		97	126	194	178	176	181
Referred to CCC (Rep		10	10	10		10	10	10			20	10			10	10	20	10		20	10	10				0.	120	101			101
representations)	3	2	1	2	0	2	2	2	0	0	1	4	1	0	3	0	5	2	1	3	3	2	1	8		25	14	20	22	19	29
Referred to CCC (No																															
representations)	3	2	2	1	2	4	5	6	8	6	3	7	9	6	8	3	11	9	5	10	9	3	8	2		57	60	67	79	49	83
Referred to HC (Reg																									v						
representations)	0	1	0	1	1	1	0	2	0	0	0	0	0	0	0	0	1	2	0	0	1	0	0	1	rde	3	5	6	6	6	5
Referred to HC (Rep representations)	0	1	0	0	0	0	0	0	0	0	0	1	0	0	0	0	0	0	0	0	0	0	0	0	Not recorded	2	0	0	3	2	0
Referred to HC (No	0	1	0	0	0	0	0	0	0	0	0	1	0	0	0	0	0	0	0	0	0	0	0	0	t z	2	0	0	5	2	0
representations)	0	0	0	0	0	0	0	0	0	0	0	0	0	0	0	0	0	0	0	0	0	1	0	2	Ň	1	0	1	5	0	3
Referred to IC (Reg																															
representations)	0	0	0	0	0	0	0	0	0	0	0	0	0	0	0	0	0	0	0	0	0	0	0	0		1	0	1	1	0	0
Referred to IC (Rep																															
representations)	0	0	0	0	0	0	0	0	0	0	0	0	0	0	0	0	0	0	0	0	0	0	0	0		0	0	0	0	0	0
Referred to IC (No		0	~	0			0	0	0	~	0	0	0	~	0	•	0	0	0	~	0	•	~	0		0			0	0	
representations)	0	0	0	0	0	0	0	0	0	0	0	0	0	0	0	0	0	0	0	0	0	0	0	0		0	1	1	0	0	0
Total case to answer	18	19	13	17	14	23	23	25	25	23	29	25	22	13	27	16	37	32	17	39	26	21	26	25	82	186	206	290	306	254	301
% Case to answer	38	45	38	40	42	47	55	54	61	70	55	47	51	57	69	55	51	64	40	58	65	41	62	57		62	57	58	57	49	55
Not referred (Reg representations)	24	17	17	18	16	22	12	17	9	5	20	20	17	7	7	8	26	11	21	24	11	25	7	12	led	78	115	176	195	197	176
Not referred (Rep	~ .			10	10				Ŭ	Ũ	20	20				Ŭ	20		2.	21		20			orc		110	110	100	101	
representations)	1	1	2	0	1	1	5	2	4	1	1	2	2	1	1	3	4	4	3	0	2	1	6	1	recorded	8	13	8	13	21	28
Not referred (No	_	~	~	~	~			~	~	~	~	-	0	~	~	4		0	2	~	0	~		,	Not				40	~~	40
representations)	2	3	2	3	2	2	1	1	2	3	3	5	0	2	2	1	4	0	2	2	0	0	1	4		21	21	14	10	29	18
Total cases not referred	27	21	21	21	19	25	18	20	15	9	23	27	19	10	10	12	34	15	26	26	13	26	14	17		107	149	198	223	246	222
Further Information	3	2	0	4	. 0) 1	1	1	1	1	2	2	2	0	2	1	1	3	0	2	1	4	2	2	14	6	8	10	21	18	20

Fitness to Practise Department

2012/13

FYE

By profession

By profession	No Case to						Г					
	Answer		Case to	answer		Total YTD		2007/2008	2008/2009	2009/10	2010/11	2011/12
		FI	CCC	HC	IC			FYE	FYE	FYE	FYE	FYE
Arts therapists	2	0	1	0	0	3		11	6	4	2	1
Biomedical scientists	5	1	20	0	0	26		14	42	26	37	37
Chiropodists & podiatrists	16	0	10	1	0	27		31	31	53	60	40
Clinical scientists	1	0	2	0	0	3		6	7	3	4	10
Dietitians	7	0	7	0	0	14		9	5	7	13	5
Hearing aid dispensers	1	0	7	1	0	9					13	12
Occupational therapists	24	0	20	0	0	44		29	40	60	48	55
ODPs	6	1	29	1	0	37		24	30	49	32	37
Orthoptists	0	0	1	0	0	1		2	1	0	1	1
Paramedics	40	9	78	1	0	128		62	72	115	113	139
Physiotherapists	33	3	33	0	0	69		56	75	93	86	65
Practitioner psychologists	45	2	17	3	0	67		0	0	38	66	60
Prosthetists & orthotists	0	0	1	0	0	1		4	2	4	4	0
Radiographers	13	0	22	0	0	35		41	32	34	33	39
Social workers	23	3	31	1	0	58						
SLTs	6	1	14	0	0	21		10	20	13	21	15
Total YTD	222	20	293	8	0	543		299	363	499	533	516

By source of allegation

	No Case to Answer		Case to	answer		Total
		FI	CCC	HC	IC	
Article 22(6)/Anon	16	4	50	2	0	72
Employer	68	7	183	5	0	263
Other	6	4	13	1	0	24
Other Registrant	16	0	6	0	0	22
Police	8	2	7	0	0	17
Professional body	1	0	1	0	0	2
Public	88	1	20	0	0	109
Self referral	19	2	13	0	0	34
Total YTD	222	20	293	8	0	543

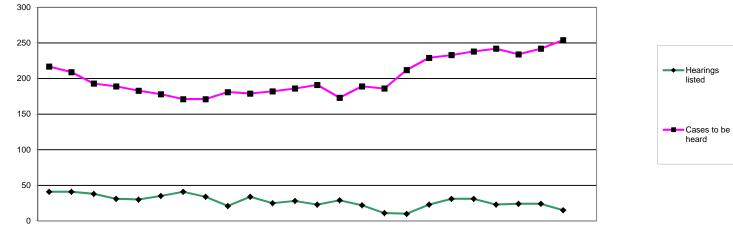
2008/2009 FYE	2009/10 FYE	2010/11 FYE	2011/12 FYE	2012/13 FYE
46	70	94	139	72
176	211	208	204	263
19	15	13	14	24
12	32	37	22	22
30	29	28	21	17
2	2	2	5	2
78	140	151	111	109
				34
363	499	533	516	543

Fitness to Practise Department

						Hearings held					
	Applications	Applications	Applications			2007/8	2008/9	2009/10	2010/11	2011/12	Total 2012/13
	Considered	Granted	Not Granted	Reviewed	Revoked	FYE	FYE	FYE	FYE	FYE	FYE
Arts therapists	0	0	0	0	0	4	4	2	0	0	0
Biomedical scientists	1	1	0	16	0	8	16	8	7	23	17
Chiropodists & podiatrists	4	4	0	7	2	6	5	13	10	10	11
Clinical scientists	0	0	0	0	0	4	0	0	5	9	0
Dietitians	0	0	0	0	0	0	0	0	0	0	0
Hearing aid dispensers	2	1	1	0	0				2	2	2
Occupational therapists	3	3	0	9	0	3	6	9	10	11	12
ODPs	9	8	1	42	2	18	18	20	29	35	51
Orthoptists	0	0	0	0	0	0	0	0	0	0	0
Paramedics	9	9	0	33	2	16	14	46	50	64	42
Physiotherapists	3	3	0	26	2	8	13	20	25	27	29
Practitioner psychologists	2	2	0	9	0			3	11	7	11
Prosthetists & orthotists	0	0	0	0	0	0	0	0	0	0	0
Radiographers	1	1	0	5	0	7	6	12	18	8	6
Social workers	7	5	2	0	0						7
SLTs	2	2	0	4	0	0	3	8	4	1	6
Total	43	39	4	151	8	74	85	141	171	197	194

Fitness to Practise Department

listed



		2011									2012												2013			2005/6	2006/7	2007/8	2008/9	09/10	10/11	11/12	12/13
		Apr	May	Jun	Jul	Aug	Sep	Oct	Nov	Dec	Jan	Feb	Mar	Apr	May	Jun	Jul	Aug	Sep	Oct	Nov	Dec	Jan	Feb	Mar	FYE	FYE	FYE	FYE	FYE	FYE	FYE	FYE
Health	Hearings listed Adjourned / cancelled / postponed	41	41	38	31	30	35	41	34	21	34	25	28	23 3	29 3	22 2	11 0	10 0	23 1	31 6	31 5	23 0	24 1	24 1	15 2	73	119	176	231	351	424	399	266 24
and F	Caution	7	8	6	7	3	8	6	5	4	9	2	4	4	7	6	3	0	6	3	2	1	3	5	1	8	32	28	24	46	71	69	41
e ar	Conditions of practice	3	4	1	2	1	5	1	3	0	3	5	1	0	2	1	0	0	0	2	0	0	6	1	2	5	5	7	10	14	21	29	14
tee	No further action	0	1	0	0	0	1	0	0	0	0	0	0	0	0	0	0	0	0	0	1	0	0	1	0	4	6	4	7	7	3	2	2
Competence : Committee	Not well founded	5	7	10	3	3	7	13	4	2	5	3	4	6	6	5	3	4	1	7	4	6	4	5	3		0	19	36	70	83	66	54
E E	Part heard	13	9	6	11	11	4	8	11	8	9	1	5	2	1	1	1	0	0	0	3	2	1	0	0	22	22	32	35	90	107	96	11
0°0	Referred to other committee	0	0	1	0	0	0	0	1	1	0	0	0	0	0	0	0	0	0	1	1	0	0	0	0	1	0	1	0	2	5	3	2
ct 8	Removed - consent	2	0	3	0	0	0	0	1	0	1	0	0	2	0	0	0	1	0	2	1	3	1	2	0						15	7	12
npc	Struck off	8	5	4	5	5	1	9	1	2	4	4	8	2	5	4	2	1	6	5	4	5	4	4	2	11	26	37	64	65	62	56	44
Conduct	Suspended	1	5	3	3	7	5	3	8	4	3	9	4	4	5	3	2	4	8	5	10	6	4	5	5	19	19	30	23	38	44	55	61
	Cases to be heard	217	209	193	189	183	178	171	171	181	179	182	186	191	173	189	186	212	229	233	238	242	234	242	254	59	59	172	117	233	214	186	254
	Amendeo	0	0	0	0	0	0	0	0	0	0	0	0	0	0	0	0	0	0	0	0	0	0	0	0					1	0	0	0
_	No further action	0	0	0	0	0	0	0	0	0	1	0	0	0	0	0	0	0	0	0	0	0	0	0	0					1	1	1	0
tinç	Not well found	0	0	0	0	0	0	0	0	0	0	0	0	0	0	0	0	0	0	0	0	0	0	0	0					0	1	0	0
stigating	Part heard	0	0	1	0	1	0	0	1	0	0	0	0	0	0	0	0	0	0	1	0	0	0	0	0					0	0	3	1
ves																																	1
2	Removed		0	0	0	0	0	1	0	1	0	0	0	0	0	0	0	0	1	0	0	0	0	0	0					3	1	2	1
	Investigating Committee cases to be heard	2	2	3	3	3	3	2	2	1	2	3	3	3	3	3	3	3	3	3	3	3	3	3	3					1	2	3	3

Final hearings (CCC and HC) representation April 2012 to March 2013

Fitness to Practise Department

Representation

						F	inal Hearings	-CCC								
						Register					Vol					Í
		Conditions	No Further	Not Well	Not	entry					Removal		2009/10	2010/11	2011/12	2012/13
	Caution	of Practice	Action	Founded	restored	amended	Removed	Restored	Struck off	Suspended	(Consent)		FYE	FYE	FYE	FYE
Represented self	11	1	0	6	0	0	0	0	3	9	1	ſ	44	58	50	31
Representative	19	13	1	42	0	0	0	0	8	19	0	[115	201	189	102
None	11	0	0	6	0	0	1	0	33	33	11	[98	117	101	95
Total	41	14	1	54	0	0	1	0	44	61	12	ſ	257	376	340	228

Profession	Represent ed self	Representa tive	None	% of represent ation
Arts therapists	0	0	0	0
Biomedical scientists	3	5	9	47
Chiropodists & podiatrists	1	9	2	83
Clinical scientists	0	3	0	100
Dietitians	1	0	0	100
Hearing aid dispensers	2	1	2	60
Occupational therapists	0	15	12	56
ODPs	4	4	12	40
Orthoptists	0	0	0	0
Paramedics	9	28	33	53
Physiotherapists	4	19	10	70
Practitioner psychologists	1	10	2	85
Prosthetists & orthotists	0	0	1	0
Radiographers	4	8	8	60
Social workers	1	0	0	
SLTs	1	2	4	43

Final hearings: decisions by profession April 2012 to March 2013

Fitness to Practise Department

					Final Hearings					
	Caution	Conditions of Practice	No Further Action	Not Well Founded	NR	Register entry amended	Removed (fraudulent/in correct)	Struck off	Suspended	Vol Removal (Consent)
Arts therapists	0	0	0	0	0	0	0	0	0	0
Biomedical scientists	4	4	0	3	0	0	1	4	1	0
Chiropodists & podiatrists	0	0	0	6	0	0	0	3	2	0
Clinical scientists	0	0	1	1	0	0	0	1	0	0
Dietitians	0	0	0	0	0	0	0	0	1	0
Hearing aid dispensers	0	0	0	2	0	0	0	1	1	1
Occupational therapists	3	3	0	4	0	0	0	4	11	1
ODPs	5	1	0	2	0	0	0	4	7	1
Orthoptists	0	0	0	0	0	0	0	0	0	0
Paramedics	11	1	0	16	0	0	0	16	24	2
Physiotherapists	9	4	0	7	0	0	0	7	4	2
Practitioner psychologists	3	0	0	7	0	0	0	0	3	0
Prosthetists & orthotists	1	0	0	0	0	0	0	0	0	0
Radiographers	5	0	0	6	0	0	0	3	3	3
Social workers	0	0	0	0	0	0	0	0	1	0
SLTs	0	1	0	0	0	0	0	1	3	1
Total 2012/13 YTD	41	14	1	54	0	0	1	44	61	11
Total 2011/12 FYE	69	29	1	68	0	0	2	56	55	7
Total 2009/10 FYE	46	15	3	76	0	1	3	64	40	8
Total 2008/2009 FYE	24	12	4	39	0			67	25	
Total 2007/2008 FYE	30	5	23	24	0			37	35	
Total 2006/2007 FYE	25	5	6	15	1			24	19	
Total 2005/2006 FYE	9	6	3	1	6			9	20	

Review hearings: decisions by profession April 2012 to March 2013

Fitness to Practise Department

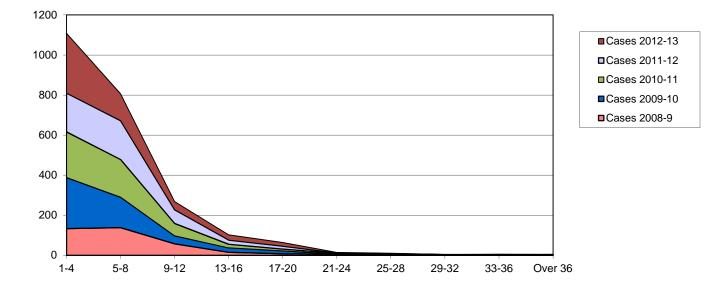
					Re	view Hear	ings				
	Adjourned/Par t Heard	Article 30(7)	Caution	Conditions of practice		Not restored	Restored	Struck off	Suspension	voi Removal (Consent)	Total
Arts therapists	0	0	0	0	2	0	0	0	1	0	3
Biomedical scientists	0	0	0	5	3	0	0	1	7	0	16
Chiropodists & podiatrists	0	0	0	1	0	0	0	3	4	1	9
Clinical scientists	0	0	0	1	0	0	0	0	1	1	3
Dietitians	0	0	0	0	0	0	0	0	2	1	3
Hearing aid dispensers	0	0	0	0	1	0	0	2	1	0	4
Occupational therapists	0	0	0	2	3	0	0	4	7	0	16
ODPs	0	0	0	0	0	0	0	4	4	0	8
Orthoptists	0	0	0	0	0	0	0	0	0	0	0
Paramedics	0	0	1	0	5	0	0	2	8	1	17
Physiotherapists	1	1	1	4	9	0	0	4	7	0	27
Practitioner psychologists	1	0	0	0	4	0	0	1	1	0	7
Prosthetists & orthotists	0	0	0	1	1	0	0	0	0	0	2
Radiographers	0	0	0	5	1	0	0	6	5	0	17
Social workers	0	0	0	0	0	0	0	0	0	0	0
SLTs	0	0	0	0	1	0	0	2	6	0	9
Total 2012/13 YTD	2	1	2	19	30	0	0	29	54	4	141
Total 2011/12 FYE	9	1	0	23	17	0	3	26	49	9	137
Total 2009/10 FYE	0	1	2	11	13	0	2	31	36	2	98
Total 2008/2009 FYE	3	0	2	6	9	0	0	16	51	0	87
Total 2007/2008 FYE	4	0		3	2	0	0	8	25	0	42
Total 2006/2007 FYE						Not available	Э				
Total 2005/2006 FYE						Not available	Э				

Length of Time Allegations April 2011 - March 2013

Fitness to Practise Department

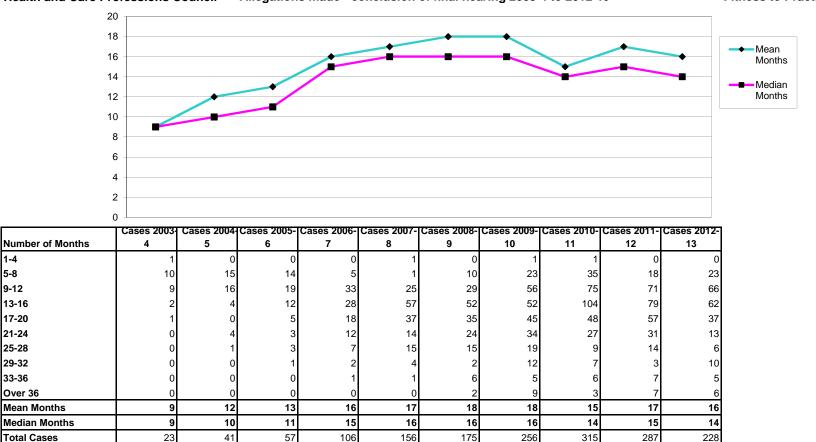
Month of Panel

		2011									2012												2013		
	Months	Apr	Мау	Jun	Jul	Aug	Sep	Oct	Nov	Dec	Jan	Feb	Mar	Apr	Мау	Jun	Jul	Aug	Sep	Oct	Nov	Dec	Jan	Feb	Mar
	0-4	142	164	195	210	217	212	193	186	149	150	139	135	139	143	113	137	120	202	222	149	139	146	151	160
	5-8	76	63	59	58	62	61	83	99	99	99	77	64	53	58	62	66	50	43	30	25	29	26	22	20
	9-12	23	16	27	23	25	23	22	20	26	34	46	46	37	38	27	29	20	20	16	14	14	14	13	15
СР	13-16	7	9	6	10	8	6	11	13	12	15	11	12	13	12	21	21	21	14	12	10	9	6	8	8
	17-20	5	6	6	5	3	5	3	3	5	3	6	8	8	4	2	7	7	10	12	12	13	8	6	4
awaiting	21-24	7	5	4	1	0	0	1	1	0	1	1	1	2	1	3	3	2	3	1	1	1	7	8	10
	25-28	1	1	1	3	4	2	0	0	0	0	0	0	0	1	1	1	2	0	1	1	0	0	0	1
ses	29-32	1	2	1	1	1	1	1	1	1	0	0	0	0	0	0	0	0	1	1	1	1	0	0	0
	over 33	0	0	0	0	0	1	1	1	1	2	1	1	1	1	1	1	1	1	0	0	0	1	1	1
	1-4	86	88	85	82	76	76	82	91	100	108	115	114	106	98	104	89	103	136	119	123	136	112	112	106
	5-8	78	72	59	62	55	59	53	45	43	33	42	54	62	61	68	72	68	64	66	69	59	82	84	93
-	9-12	33	26	28	24	27	27	23	24	20	21	14	9	18	9	12	20	32	24	34	34	33	28	28	31
l final CP)	13-16	12	15	13	11	14	8	8	7	14	14	8	7	4	5	3	2	2	1	6	8	11	9	9	13
	17-20	8	5	3	5	6	5	2	0	1	2	3	2	2	2	1	2	1	1	4	3	2	1	4	6
awaiting g (from lo	21-24	1	3	6	6	5	4	1	2	2	1	1	0	0	0	1	1	1	2	1	0	0	1	1	1
	25-28	0	0	0	0	1	2	4	4	2	1	0	1	1	0	0	0	0	0	1	1	1	1	3	3
ases earin	29-32	1	2	1	0	0	0	0	0	1	1	2	1	1	1	0	0	0	0	1	0	0	0	1	1
	over 33	0	0	1	2	2	0	0	0	0	0	0	1	0	0	1	1	1	1	0	0	0	0	0	0



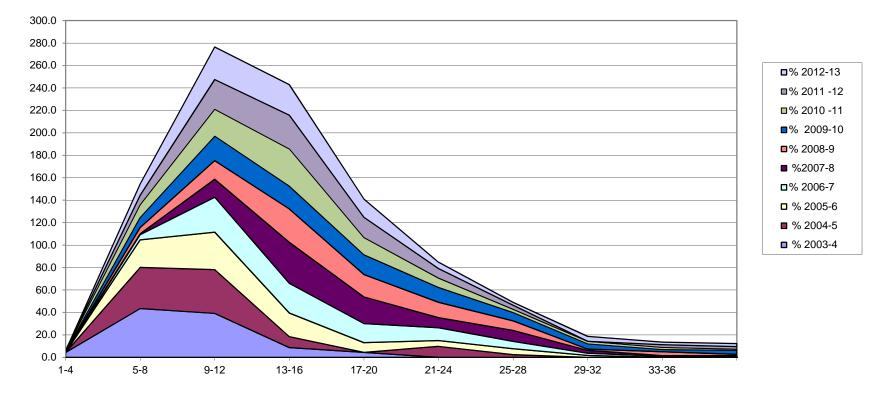
Health & Care Professions Council Length time: Cases Inv Committee (excluding further information) 2003-4 to 2012-' Fitness to Practise

	Cases 2003	Cases 2004	Cases 2005-	Cases 2006-	Cases 2007-	Cases 2008	Cases 2009-	Cases 2010-	Cases 2011	Cases 2012
Number of Months	4	5	6	7	8	9	10	11	12	13
1-4						133	255	228	194	298
5-8						138	152	188	194	134
9-12						57	40	62	68	41
13-16						15	22	18	21	26
17-20						8	14	9	14	19
21-24						5	1	4	2	2
25-28						2	1	2	3	2
29-32						1	1	1	1	C
33-36						3	1	0	0	C
Over 36			Not availbale			1	2	0	1	1
Mean Months						7	6	6	7	6
Median Months						5	4	5	5	4
Total Cases						363	489	512	498	523



ncil Allegations made - conclusion of final hearing 2003-4 to 2012-13

Fitness to Practise Department

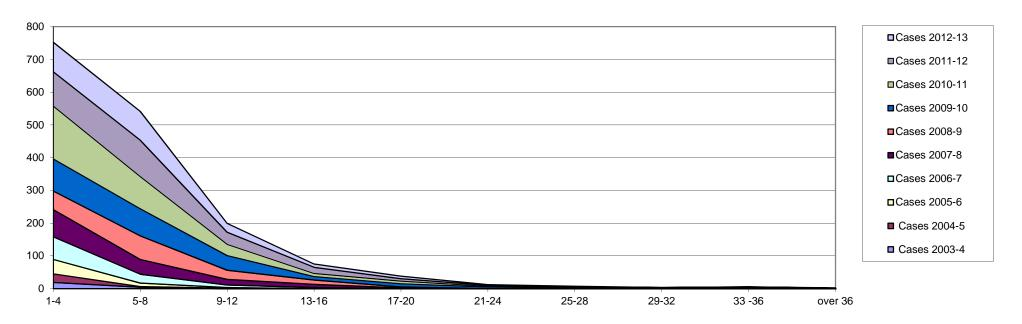


Health and Care Professions Council Allegations made - conclusion of final hearing percentages 2003-4 to 2012-13

Fitness to Practise

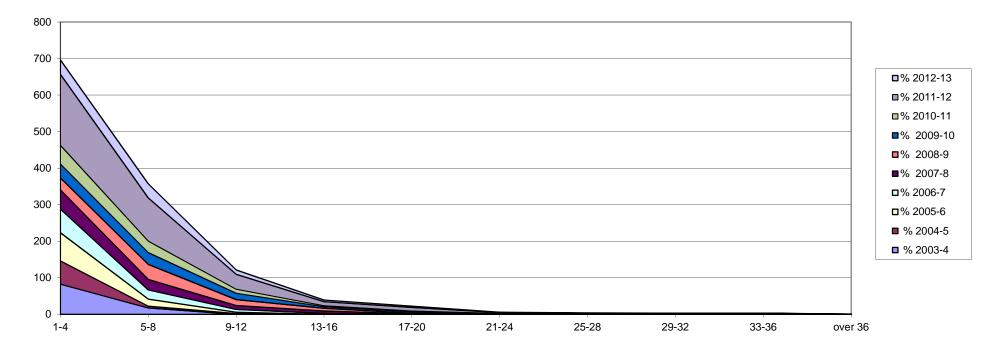
Number of Months	% 2003-4	% 2004-5	% 2005-6	% 2006-7	%2007-8	% 2008-9	% 2009-10	% 2010 -11	% 2011 -12	% 2012-13
1-4	4.3	0.0	0.0	0.0	0.6	0.0	0.4	0.3	0.0	0.0
5-8	43.5	36.6	24.6	4.7	0.6	5.7	9.0	11.1	8.4	10.1
9-12	39.1	39.0	33.3	31.1	16.0	16.6	21.9	23.9	26.5	28.9
13-16	8.7	9.8	21.1	26.4	36.5	29.7	20.3	33.1	30.1	27.2
17-20	4.3	0.0	8.8	17.0	23.7	20.0	17.6	15.3	18.1	16.2
21-24	0	9.8	5.3	11.3	9.0	13.7	13.3	8.3	8.4	5.7
25-28	0	2.4	5.3	6.6	9.6	8.6	7.4	2.9	3.6	2.6
29-32	0	0.0	1.8	1.9	2.6	1.1	4.7	2.2	0.0	4.4
33-36	0	0.0	0.0	0.9	0.6	3.4	2.0	1.9	2.4	2.2
Over 36	0	0.0	0.0	0.9	0.6	1.1	3.5	1.0	2.4	2.6

Allegations made - Investigating Panel (concluded final hearing cases) 2003-4 to 2012-13



Number of Months	Cases 2003-4	Cases 2004-5	Cases 2005-6	Cases 2006-7	Cases 2007-8	Cases 2008-9	Cases 2009-10	Cases 2010-11	Cases 2011-12	Cases 2012-13
1-4	19	26	44	69	83	57	98	161	105	90
5-8	4	2	11	27	45	72	83	98	111	88
9-12	0	1	2	8	17	28	45	34	37	27
13-16	0	0	0	3	10	13	11	9	19	10
17-20	0	0	0	0	2	3	10	8	7	8
21-24	0	0	0	0	0	0	5	2	3	2
25-28	0	1		0	0	0	2	0	2	2
29-32	0	0	0	0	0	0	0	2	1	0
33 -36	0	0	0	0	0	1	2	1	1	0
over 36	0	0	0	0	0	0	0	0	1	1
Mean Months	3	4	3	4.5	6	7	7	6	7	7
Meadian Months	3	3	3	3	4	6	5	4	5	5
Total Cases	23	41	57	107	157	175	256	315	287	228

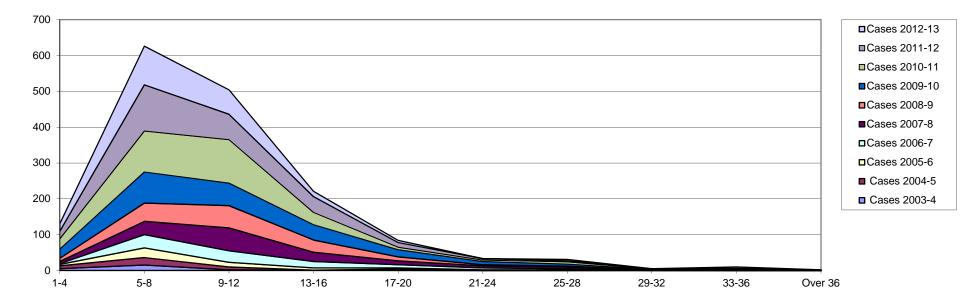
Fitness to Practise



Number of Months	% 2003-4	% 2004-5	% 2005-6	% 2006-7	% 2007-8	% 2008-9	% 2009-10	% 2010-11	% 2011-12	% 2012-13
1-4	83	63	77	64	53	33	38	51	194	39
5-8	17	5	19	25	29	41	32	31	118	39
9-12	0	2	4	7	11	16	18	11	41	12
13-16	0	0	0	3	6	7	4	3	11	4
17-20	0	0	0	0	1	2	4	3	10	4
21-24	0	0	0	0	0	0	2	1	2	1
25-28	0	2	0	0	0	0	1	0	0	1
29-32	0	0	0	0	0	0	0	1	2	0
33-36	0	0	0	0	0	1	1	0	1	0
over 36	0	0	0	0	0	1	0	0	0	0

Investigating Panel - Case Conclusion (concluded final hearing cases) Fit

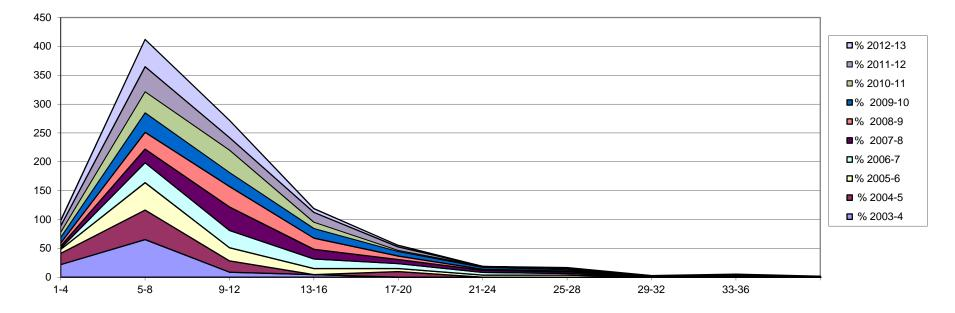
Fitness to Practise



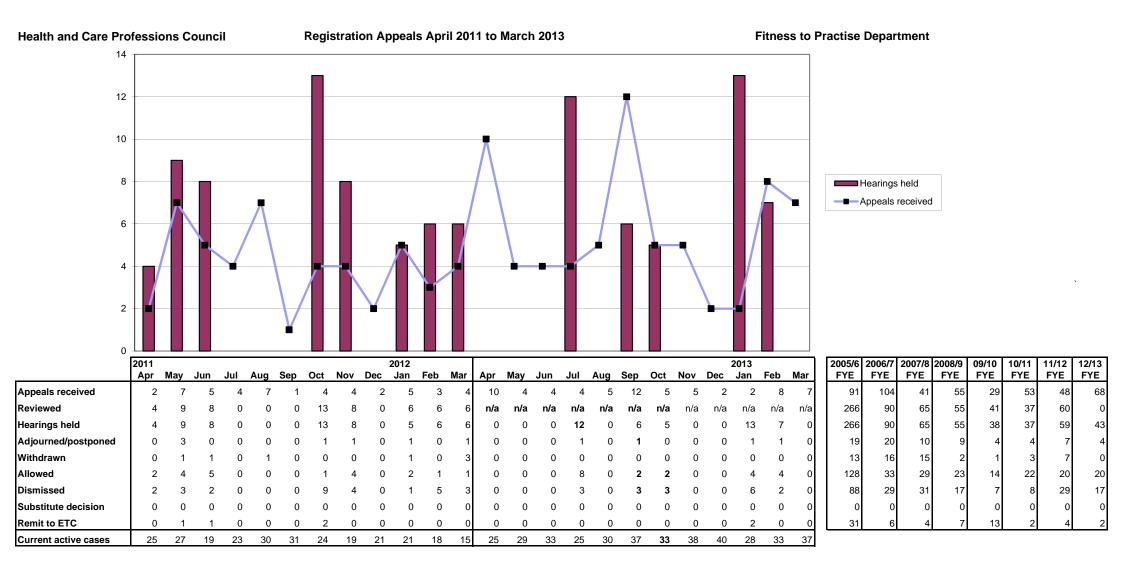
Number of Months	Cases 2003-4	Cases 2004-5	Cases 2005-6	Cases 2006-7	Cases 2007-8	Cases 2008-9	Cases 2009-10	Cases 2010-11	Cases 2011-12	Cases 2012-13
1-4	5	8	4	2	6	9	26	28	21	21
5-8	15	21	27	37	37	51	87	114	129	108
9-12	2	8	13	32	64	62	63	121	71	68
13-16	1	0	6	18	26	34	43	34	44	15
17-20	0	4	3	9	11	11	20	7	13	6
21-24	0	0	2	5	6	3	9	4	4	0
25-28	0	0	2	3	5	2	6	6	3	4
29-32	0	0	0	1	1	0	1	1	0	1
33-36	0	0	0	0	1	2	1	0	2	4
Over 36	0	0	0	0	0	1	0	0	0	1
Mean Months	6	8	10	11.5	12	11	11	9	10	9
Median Months	5	7	8	10	11	10	9	9	8	8
Total Cases	23	41	57	107	157	175	256	315	287	228

Investigating Panel - Case Conclusion percentages

Fitness to Practise Department



Number of Months	% 2003-4	% 2004-5	% 2005-6	% 2006-7	% 2007-8	% 2008-9	% 2009-10	% 2010-11	% 2011-12	% 2012-13
1-4	22	20	7	2	4	5	10	9	11	9
5-8	65	51	47	35	24	29	34	36	43	47
9-12	9	20	23	30	41	35	25	39	22	30
13-16	4	0	11	17	17	19	17	11	17	7
17-20	0	10	5	8	7	6	8	2	6	3
21-24	0	0	4	5	4	2	4	1	0	0
25-28	0	0	4	3	3	1	2	2	0	2
29-32	0	0	0	1	1	0	0	0	0	0
33-36	0	0	0	0	1	1	0	0	1	2
Over 36	0	0	0	0	1	1	0	0	0	0



Open cases 2005/6 2006/7 2007/8 2008/9 Oct May Aug Sep FYE FYE Feb Mar Dec Jan Feb Mar FYE FYE Apr May Jun Jul Aug Sep Nov Dec Jan Apr Jun Jul Oct Nov Public Police HPC Anonymous Professional Other NA Total received

Health and Care Professions Council

Protection of Title April 2011 to March 2013

Fitness to Practise Department

09/10 10/11 11/12

FYE

FYE

FYE

З

12/13

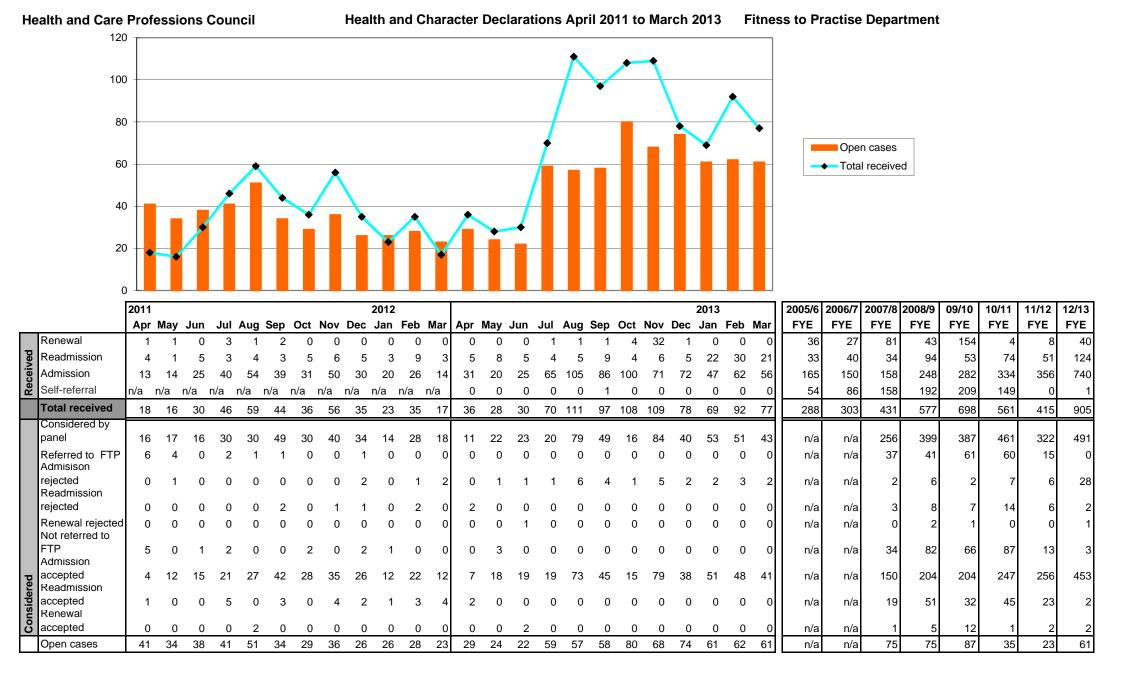
FYE

C

(

Visits

Open cases



Enc 4a - Chief Executive's report