

Management Information Pack

Marc Seale, Chief Executive & Registrar Report to Council meeting 20 May 2010

Chief Executive's Report to Council meeting on 20 May 2010 Contents

<u>Department</u> Chief Executive – Mr M Seale	Page 3
Business Process Improvement – Mr R Dunn	4
Communications – Ms J Ladds	6
Education – Mr O Ammar, Acting Director Of Education	9
Facilities Management – Mr. S Hall	12
Finance – Mr G Butler	13
Fitness to Practise – Ms K Johnson	15
Human Resources – Ms T Haskins	18
Information Technology - Mr G Gaskins	19
Partners Programme – Ms K Neuschafer	21
Policy and Standards – Mr M Guthrie	22
Registration – Mr R Houghton	24
Secretariat - Ms L Hart	26

Chief Executive – Mr Marc Seale

1. Completed Meetings 1 March to 30 April 2010	
Listening Event, Shrewsbury	1 March
Scottish Government	3 March
Society of Radiographers	3 March
General Social Care Council parliamentary reception	3 March
Northern Ireland Office/Queens University Belfast	5 March
Dept of Health Professional Standards Programme	8 March
UK Oversight Board	
British Association of Art Therapists	9 March
Dept of Health Allied Health Professions	11 March
Professional Advisory Board	
Chief Executives Steering Group	11 March
General Teaching Council	12 March
Professor D Colquhoun, UCL	15 March
Dept of Health Legislation Project Board	16 March
Isle of Man Government	19 March
Association of Clinical Scientists	22 March
Society of Chiropodists and Podiatrists	26 March
Ministry of Health, Singapore	26 March
Ontario College of Pharmacists	29 March
European Parliament seminar on patient healthcare	14 April
and safety	
General Pharmaceutical Council	19 April
University of Hertfordshire	21 April
College of Paramedics	22 April
DLA Piper business breakfast	28 April
Dept of Health indemnity policy review meeting	28 April
Chief Executives Steering Group	29 April

General Medical Council (Edinburgh) Regulators Liaison Group Scottish Government Regulation White Paper OISG Society of Clinical Perfusion Scientists General Social Care Council General Dental Council Council of Deans of Health 4 May 5 May 5 May 7 May 24 May 25 May

27 - 28 May

Norwegian Registration Authority for Health

Personnel (Oslo)

2. Scheduled Meetings

Business Process Improvement – Mr Roy Dunn

1. Human Resources

There are no changes. Roy Dunn has completed the IT-Governance (ISO 27001) ISMS Master Implementer Certificate in preparation for the start of this project.

2. Quality Management System (QMS) review meetings and internal audits

The internal audit schedule for 2010-11 is commencing. A cross departmental audit of starters and leavers processes is ongoing and will encompass the initial stages of the enhanced door security roll-out.

3. QMS process updates

We are updating the Secretariat and Registrations processes.

4. BSI Audit

The next BSI audit at HPC to the ISO9001:2008 standard, will be on 8 June 2010.

5. Business continuity

Small changes and additions to processes are being made to keep the Disaster Recovery Plan current. An update relating to on-line file replication will be required when the ISP migration is completed. The contract with ICM for the disaster recovery facilities has been renewed.

6. Information security management

An on-line information security training solution to be used by the whole of HPC has been ordered.

Enhanced internal door security has been rolled-out by the

Facilities Department in response to information security audits last year.

ISO27001 background work has started, and we are looking to start working toward the standard as soon as time and budgets allow in 2010-11.

Initial activity is around determining the criteria for determining acceptable levels of information security risk, and documenting the risks and mitigations in detail that are already in place.

- Records of key management decisions
- Information security policy set, including ISMS policy
- ISMS scope
- Information security procedures
- Controls documentation
 - *Risk assessment methods
 - *Risk assessment reports
 - *Risk treatment plan
- ISMS operating procedures
- Information security metrics
 - *Statement of Applicability
- Document control procedure (reused from QMS ISO 9001?)
- Records control procedure
- Security awareness, training and education records, including test results
- Internal ISMS audit plans and procedures
 *Management review plans and reports
- Corrective action procedure
- Preventive action procedure

An information risk monitoring tool has been obtained to monitor changes long-term, and help in the annual reassessment of our information security risk profile. This is used in connection with the * items above.

7. Information & data management

Quality management system-HPC intranet integration: Post rollout changes have been designed and will be implemented shortly by the developer. Business Process Improvement will now be maintaining the running five year registrations forecast. Low level demographic reports across the active Register have been created.

The contract with the new archive supplier Deepstore Ltd, has been signed and the move of the archive has begun. Bulk shipment of our archive in four dedicated HGV loads is ongoing. The new archive provides greater security of storage in worked-out areas of an operational saltmine.

8. Risk Register

A top ten list of risks will be highlighted and additional levels of detail will be provided on these key items.

Communications – Mrs Jacqueline Ladds

1. Media and campaigns

General releases were issued on the following:

- The HPC launch online renewal service
- The HPC proposes a minor amendment to the standards of proficiency for health psychologists
- The Health Professions Council takes on its fifteenth profession and assumes regulation of high street hearing aid dispensers
- HPC receives legislative approval to regulate private sector hearing aid dispensers

We continue to issue weekly media alerts, respond to journalist queries, liaise with media at hearings and since February 2010, 10 Fitness to Practise press-releases have been issued on registrants that have either been suspended or struck off. Press coverage reports are uploaded to the Council extranet.

Referrers campaign: In November 2009 we commissioned GfK NOP to undertake research into referrers mainly GPs and practice nurses. The research revealed that 38% of GPs and 34% of practice nurses were aware of the HPC with the majority having a reasonable awareness of the HPC. We are using the findings of the research to develop our communications with referrers. We are in the planning stage and are devising an online based campaign.

Public information materials: We continue to promote our public information materials to registrants by sending an A5 flyer with each renewal certificate as well as making copies available at all HPC events and external conferences.

Google adwords campaign: These are continually monitored and some minor refinements to wording have been made.

Joint media campaign: As previously reported we have made initial contact with the Football Association and are considering a campaign to highlight the importance and benefits of using a registered physiotherapist in football.

The Media and Public Relations Manager continues to write, issue articles and work with professional body publications to promote a range of issues particularly registration renewals and CPD.

2. Stakeholder communications

Parliamentary monitoring through Dods continues with followup where appropriate.

The Chief Executive and Stakeholder Communications Manager attended a European Parliament seminar on patient healthcare and safety organised by the Alliance of Liberal and Democrats in Europe (ALDE) on 14 April.

Registration renewal meetings have taken place with the Chartered Society of Physiotherapists (CSP), British Dietetic Association (BDA), Society of Chiropodists and Podiatrists (SoCP) and the British Society of Hearing Aid Audiologists (BSHAA) in order to update them on the work we are doing to promote prompt renewal of registration. We have also been demonstrating the use of the online system for renewal of registration and providing articles for their member publications.

Status

DD: None

3. Web

With the launch of the new registration logo, we have put together a new section for registrants on the homepage, which shows how they can promote their registration, and also gives them the facility to download the logo online. Updates on the website also include new pages and information for Hearing aid dispensers, revalidation and vetting and barring. We have also launched a fully searchable database of our approved programmes with further information on the education providers. The newly designed homepage will allow us to give customised information for specific audiences, and also brings the site in line with new public information material.

Statistics show that the HPC website is being used more then ever, and now receives over 120,000 visits per month with an average of 28,000 page views every day.

4. Publications

The first review of the CPD audit process was published at the end of March. Another new publication – Information for witnesses – was also published at the end of March. This provides support for those invited to give evidence at fitness to practise hearings.

The standards of proficiency for hearing aid dispensers were printed and uploaded to the website in advance of 1 April. The public information materials and exhibition display materials have also been updated to reflect hearing aid dispensers joining the Register.

The bi-monthly e-newsletter – HPC In Focus – was published on Friday 9 April. The internal, employee newsletter – HPC Update – was published on Thursday 15 April.

Current projects include the main corporate annual report, a new report for the Education Department and the forthcoming fitness to practise annual report.

5. Events

Conferences attended have included:

- Welsh Labour Party Conference
- Health and Wellbeing @ Work
- The Care show
- Unison

The HPC was once again show partner at Naidex this year. Naidex is the UK's largest event for homecare, disability and rehabilitation, and a number of the professions we register are among the target audience, including occupational therapists and physiotherapists, as well as members of the public and students. Mark Potter gave a presentation on the outcome of the CPD audits on all three days of the exhibition. These were extremely well attended and the organisers are looking to increase the size of the CPD Seminar Theatre. As well as the presentations, HPC representatives manned a stand throughout the conference which had over 700 visits in total. We are keen to repeat this event next year and will also be participating as show partners at the first ever Naidex South show later this year.

We have also had HPC representatives speak at a number of events including the joint CMGS/ACC meeting for clinical scientists, BPS Annual Conference, CODP Annual Conference and we will have a representative speaker at the BPS Learning Centre event in May.

HPC representatives will be attending the following conferences in May.

- Primary Care
- British Hearing Aid and Audiologists Conference

Listening Events invitations have been sent to registrants in Rugby and Cheltenham. These events take place in May and are almost full to capacity. Venue planning is underway for additional 2010 Listening Events.

We are also booking conferences and exhibitions from June 2010 onwards.

6. Communications work for organisational activities
Hearing aid dispensers: At the beginning of April we undertook
a GP and pharmacy waiting room distribution to coincide with
the opening of the Register for private sector hearing aid
dispensers. We also embarked on a media campaign aimed at
both consumers and health professionals. Anna van der Gaag
was interviewed by a number of national (BBC's) and regional
broadcast radio stations across the UK. Michael Guthrie was
featured in a pre-recorded packaged media item that was
syndicated to 30 independent radio stations across the UK.
Coverage was also secured in professional media as well as

some regional newspapers. We also placed adverts in a number of public facing publications and regional newspapers.

Education – Mr Osama Ammar, Acting Director of Education

1. Approval process

The Department is currently in a period of peak approvals activity. Of the 43 visits scheduled from March 2010 until August 2010, 24 visits have already taken place, reviewing 49 of the 88 programmes.

Following the recent review of the approval process it is anticipated that a paper will be brought in front of the Education and Training Committee at the June 2010 meeting to improve efficiency of operations.

2. Annual monitoring process

The Department is currently preparing for the annual monitoring assessment days on 4 and 25 May and 15 and 17 June. We expect 11 visitors to attend the assessment day on 4 May.

The deadline for the next annual monitoring submission is Monday 31 May 2010. Monthly reminders continue to be sent to ensure submission of documentation from education providers. Following the peak activity in the winter months between December 2009 – March 2010, we expect to see a decline in the submission of annual monitoring declarations as we move into the summer months.

3. Major change process

Major changes have continued to be received and processed by the Department. As expected numbers have increased since the winter period as education providers start to review their programmes in preparation for the coming academic year. Since the last Council meeting on 10 February we have received 30 new major change notifications. Based on figures

from the previous two financial years we would expect to see a peak in the number of submissions during May – July 2010.

4. New professions – Practitioner Psychologists and Hearing Aid Dispensers

The Department has continued to strengthen communications with practitioner psychologists. This has included further amendments to the approved programme list on the education section of the website, clarifying routes onto the Register, and a presentation at the BPS conference on 15 March 2010, which was linked to the counselling domain. There were approximately 25 attendees.

Much of the Department's workload for February and March involved preparation for the opening of the hearing aid dispenser (HAD) section of the Register on 1 April 2010. This work focussed on the following areas:

- Approved programme list (current and historic)
- Operational process plans for programmes (agree and implement)
- Administration work (documents, emails, database, crystal reports, visitor master list)
- Data entry (Database, website, net-regulate)
- Communication (website and correspondence, education seminars)
- Training (visitors, executive, operational handbook)

All tasks with a deadline of 1 April were completed in time for the opening of the section of the Register. The Department has begun to organise a series of HAD presentations and seminars for education providers, which will be held in the third quarter of the 2010-2011 financial year.

5. Communications with education providers and stakeholders

The Department is currently working on the content for the fourth edition of the 'Education Update', which will be completed in time for circulation during week commencing 24 May 2010.

Members of the Department have met the following groups between March 2010 – May 2010;

- Department of Health Modernising Scientific Careers Programme
- Chartered Forensic Psychologists in Belfast
- College of Operating Department Practitioners
- Queensland Medical Radiation Technologists Board
- Scottish Government, NHS Education for Scotland and Scottish Forum for Healthcare Science
- NHS Institute for Innovation & Improvement, Clinical Leadership Competency Framework Project
- School of Health and Emergency Professions at the University of Hertfordshire
- The Hearing Aid Council
- Professional Statutory and Regulatory Bodies (PSRB) forum
- British Psychological Society
- Association of Clinical Scientists
- Academic Registrar's Council, Subjects Allied to Medicine group

- Psychotherapists and Counsellors Professional Liaison Group
- General Medical Council, Education Inter-Regulatory Group

6. Partners

Following the Council's ratification of the proposal to increase the initial partner agreement from two to four years on 11 February 2010, all of the 192 visitors who are subject to reappointment this year will be invited to extend their contracts until 2012. However, it is likely that some may chose not to do so. As a consequence, in 2010-2011, the focus of partner activity will be spilt evenly between recruitment and training.

Recruitment is currently underway for three dietitian visitors vacancies and one podiatry/chiropodist registration assessor vacancy. Applications close on 21 May and short-listing is due to finish in early June, with interviews to take place on 23 and 24 June. The Acting Director of Education and the Acting Education Managers will be actively involved in the recruitment process, along with Gill Pearson, Education and Training Committee member. The roles will be advertised in In Focus and the May editions of Career Choices (Dietetics Today) and Podiatry Now.

Approximately 20 visitors still require refresher training as they have not received training since 2005. Dates for one-day training sessions have been confirmed as 15 October, 22 October and 3 December 2010. Arrangements for the training days will be undertaken by the Partners Department, with input from Education via Brendon Edmonds, Acting Education Manager.

There will be a two-day refresher training session on 7-8 October 2010 for visitors who have not yet attended refresher training.

7. Employees

The Department structure for 2010 is now in place and there will be no more planned changes until Abigail Gorringe returns from maternity leave. However, Victoria Adenugba joined the Department on 26 April 2010 as a temporary administrator to assist with the Education projects for 2010-2011. Victoria reports to Brendon Edmonds, who will be the lead on the majority of the major projects outlined in the 2010-2011 workplan.

Facilities Management – Mr Steven Hall

1. Employees

There are six permanent employees including the Facilities Manager. Services provided include reception, building maintenance, postroom, catering, health & safety, insurance and building project management.

2. Access Control

Access control was started on Friday 9 April and is now in place throughout the building.

3. Copiers

Replacement copiers have been identified and ordered. These will replace the devices currently located in the Fitness to Practise Department and the Mezzanine. The new models will be copier/scanner/fax devices

Finance - Mr Gary Butler

1. General

Since the last Council meeting, the Finance Department has produced the draft year end accounts up to March 2010.

2. Supplier payments

At the end of March, 98% by value of the £430K Creditor payments (March Aged Creditor Listing) were in the 30 days or less category.

3. Fee adjustments and income receipts handling

At the end of March, there was no backlog in registrant direct debit cancellations and amendments against a two-day backlog target. We had two days processing backlog on rejected payments/refunds against a two-day backlog target and no backlog on mid-cycle lapsing of registrants. The banking of registrant cheques is up-to-date and there was no backlog on credit-card reconciliations against a two day backlog target.

4. Income collection cycle

Direct debit collections of registrants' fees (cover approximately 80% of registrants) are processed by the Finance Department, with collections made two months in advance. Occupational therapist and physiotherapist collections occurred in March. Art therapist, biomedical scientist, ODP and practitioner psychologist collections took place in April. Most of the income comprises of renewal fees collected.

5. Funds under management

At the end of March 2010, the Business Reserve account balance was £0.3M, earning an interest rate of 0.055% per annum. £3.6M was invested in the Nat West Special Interest-

bearing Account (SIBA) on a rolling monthly basis, earning 0.48% per annum. The following were invested for 3 months (maturing July 2010) at fixed rates: £0.5M invested in Barclays money market account earning 0.53% and £2.0M in Lloyds TSB money market account earning 1.1%.

The investment portfolio (excluding £149k portfolio cash) at the end of March was valued at £1.93M. The investment portfolio value including, cash & money market instruments was £2.08M. This compares £1.51m at the start of the financial year.

6. Pensions

In March, there were 60 active members in the Friends Provident Scheme. There has not been any additional information relating to the Capita Flexiplan scheme since the last report.

7. Employee training and staffing levels

There are seven full-time permanent employees in the Department with one additional permanent post to be filled. Temporary employees are periodically hired to cover for employees on annual or sick-leave and to help achieve Finance Department service level targets.

8. Sage system support and development

In the budget for 2010/11 there are a few Sage accounting system enhancements which have been identified to be implemented in 2010/11 financial year. This is expected to begin after the financial year end work has been completed.

9. Significant Financial Projects/Issues (next few months)

- The Five-Year plan is currently undergoing a re-draft and will be submitted for review at the next Finance & Resources Committee and the next Council meeting.
- 2011 Fees Project is in review and is dependant on registrant volume assumptions.
- NAO audit of the annual financial accounts commenced on 28 April through to 13 May.
- The insurance broker for HPC and the investment management broker are expected to be reviewed during the year.

Fitness to Practise - Ms Kelly Johnson

1. Final Hearings

In 2009-2010, 255 cases were concluded at final hearings. This is an increase of 31 percent from 2008-2009 where 175 cases were concluded. At the end of March, there were 241 ongoing substantive cases with 113 cases listed for hearing. There was also 46 cases which were ready to be listed for hearing by the scheduling team.

In 2009-2010, the mean and median length of time from receipt of case for it be concluded at final hearing was 18 and 16 months respectively. This is the same as the position in 2008-2009. This figure does however include cases which were listed for hearing previously and which were either part heard or adjourned. The next iteration of the case management system will allow us to take this into account in reporting.

2. Review Hearings

In 2009-2010, 95 review hearings took place. Approximately two thirds of those cases were presented by HPC case managers in their capacity of presenting officers. At the end of March 2010, 102 registrants were subject to a suspension or conditions of practice order. This is an increase of 12 from the same period in 2009. Over the course of the year, 31 registrants were struck off the register following a period of suspension or conditions of practice and 13 registrants were restored to the register in unrestricted practice.

3. Interim Orders

In 2009-2010, 43 interim orders were granted and at the end of March 2010, there were 42 registrants subject to an interim

order. A further 86 orders were reviewed during the same period with six orders revoked.

Applications for interim orders and for reviews of such orders are presented by Case Managers in their capacity as presenting officers.

4. Investigating Committee

772 new allegations or enquiries were received in 2009-2010 which is a 38 percent increase from 2008-2009 when 483 case were received. The number of registrants subject to a complaint in 2009-2010 was 0.38 percent of the Register, an increase from 0.26 percent in 2008-2009. Of those allegations, 149 related to practitioner psychologists (including the numbers that were transferred from the BPS or AEP). If practitioner psychologists were excluded from the percentage of registrants subject to complaint, this number would be 0.32 percent.

At the end of March 2010, there were 391 registrants open allegations or enquiries. 87 of those cases had not yet met the standard of acceptance for allegations.

The case to answer rate for 2009-2010 was 58 percent. The average length of time for a case to be considered by an ICP in 2009-2010 is a mean of six months and a median of four months. This compares favourably to 2008-2009 when the mean and median was seven and five months respectively.

5. Health and Character

698 health and character declarations were received in 2009-2010, an increase of 18% from 2008-2009. At the end of the

year there were 89 open cases, of which circa 70% were self-referrals from registrants.

6. Protection of title

316 complaints about misuse of title were received in 2009-2010 compared to 383 on 2008-2009. At the end of the year there were 51 open cases compared to 103 at the same point in March 2009.

7. Registration Appeals

26 registration appeals were received in 2009-2010. Three new appeals were received in March. All were from practitioner psychologist applicants and two were against grandparenting decisions. We were expecting such appeals to come through and will monitor whether that become a trend or if the numbers increase.

There were registration appeal hearings in Park House in March. Five appeals were considered and two appellants attended. Of the attendees, one appeal was successful but the other was refused. Four further cases were listed for hearing in Belfast in April and in two cases the appellants were due to attend.

8. High Court Appeals

There is currently two outstanding High Court Appeals. One application was made to the High Court in March 2010 for an extension to the interim order that was imposed by a HPC panel. The application was granted.

9. Court of Appeal

We are currently seeking the recovery of our costs in the case of Stanley Muscat which was heard by the Court of Appeal in July 2009.

In one other case a registrant has applied for permission to appeal to the Court of Appeal. We are waiting to see whether permission will be granted.

10. Meetings

Listening Event, Shrewsbury	1 Mar
Listening Event, Swansea	2 Mar
British Waterways	5 Mar
Kingsley Napley	8 Mar
Independent Safeguarding Authority	8 Mar
Fitness to Practise Workshop, Wrexham	8 Mar
Legal Assessor Interviews	9,10,12 Mar
Charter and Deltascheme	10 Mar
Conference with Counsel	18 Mar
OSTEOC Conference	19 Mar
Insurance Brokers	23 Mar
Ministry of Health, Singapore	26 Mar
CHRE Good Practice Seminar	30 Mar

11. Resources

Case Management

Sabrina Adams and Ciara O'Dwyer were appointed to the vacant and newly created lead case manager posts in March 2010. Interviews for Ciara and Sabrina's replacement will took place at the end of April 2010. Two newly created case support

officer posts have been advertised with interviews taking place at the end of April.

Interviews for a newly created post – Investigations Manager – are scheduled to take place in the middle of May 2010. This post will manager the lead case managers and report to the Head of Case Management.

Hearings

Sarah Gourlay joined the Department as new scheduling officer on 1 April 2010. Jonathan Dillon is currently acting up into the position of lead hearings officer whilst recruitment to replace Anaru Smiler takes place.

Partners

Interviews took place for new legal assessors in March 2010 with training scheduled to take place on 13 May 2010. Refresher training for panel chairs took place on 16 April 2010.

Status

DD: None

Human Resources - Ms. Teresa Haskins

1. Employee Resourcing Human Resources

Eva Nordstrom has been appointed to the fixed term post of Partner Administrator. She started her new role on 6 April.

Recruitment is in progress for a fixed term HR Manager to provide maternity cover for Rachel Watson.

Fitness to Practise

Recruitment is in progress for two new Case Support Officer posts, and for two Case Manager posts which are needed to replace Sabrina Adams and Ciara O'Dwyer following their promotion to Lead Case manager positions.

Policy

We are currently advertising the new post of Policy PA/ Team Administrator. This post replaces the Policy Officer post vacated by Sam Mars.

Communications

Recruitment is in progress for the new post of Communications Officer (Stakeholder Communications) created as part of a recent reorganisation of the Communications Department.

2. Other HR Activities

Training

HR has completed a training needs analysis based on learning requirements specified in APDRs, and has now set up a programme of training events in 2010 covering a range of skill areas including Excel, presentation skills, assertiveness skills, time management and project management.

Employee Assistance Programme

The HR Director gave a short presentation on the services provided by the Employee Assistance Programme at the All Employee Meeting on 15 April.

2010 Annual Pay Review

Pay letters have been issued to all employees following approval of the 2010-2011 budget by Council on 25 March and the payroll has been updated.

Review of Pay Policy and Process

The Remuneration Committee on 4 March noted the work done to date on reviewing the pay process and approved further work towards designing a new pay model to be implemented form April 2011. A project plan for this work has been produced and employee briefings are being arranged for May. Consultation with employees will take place in June.

Information Technology - Mr Guy Gaskins

Strategic objective 1: "To drive efficiencies within the organisation by the use of Information Technology and Information Systems."

- Laptop replacement project: Due to delays in the delivery of the laptops, their phased distribution will now start in late April 2010.
- **Starters and Leavers database:** This is now complete.
- IT external hosting transfer project: This is now complete.
- IT network and server review: This is now complete.
- IT upgrade to scanning solution: Implement an upgrade to the Scanning solution of the Registration system to apply software fixes to a number of known errors. Costs and schedule are being agreed with an expectation that it will be completed within May 2010.
- IT virtual environment: Implement a controlled virtual infrastructure to reduce the proliferation of physical servers and reduce the incidents of application conflicts. A shortlist of technology solutions has been drafted and demonstrations are being organised for the shared storage solution (SAN). Virtualisation software has been ordered and server upgrades are being identified to run the software.

Strategic objective 2: "To apply Information Technology within the organisation where it can create business advantage."

Fitness to Practice (FTP) Case Management system project: Solution vendors have been identified and the project submitted within the financial planning cycle for agreement. Negotiation of the contracts is almost complete;

- the project is still on plan. Detailed planning for the implementation phase has started.
- Hearing Aid Council project: This is now complete
- Home working policy development: This was agreed at Council in March and is now complete.
- Education, Approvals and Monitoring service: We have engaged with an external development company to deliver a series of small changes to the Education system. User acceptance testing started on 3 March 2010. Due to entering a peak business period the user acceptance testing has been delayed but is expected to complete by the end of April. No major issues have been identified by the testing to date.
- Desktop applications upgrade: Prepare for the upgrade of the desktop operating system by auditing and replacing applications that are not certified with Windows 7. Information is being gathered to determine the most appropriate Microsoft licensing model to purchase the desktop application licences from.

Strategic objective 3:"To protect the data and services of HPC from malicious damage and unexpected events."

- **Network segmentation project**: This is now complete.
- **Network encryption project**: The new encryption product has been purchased and installed. The tool allows very granular control by user and by personal computer, called Port Control. It can be used to determine who is able to write data to removable media and whether it is required to be encrypted.

Status

DD: None

Draft

Dept/Cmte

Laptop full disk encryption and port control will be deployed this year with the network product being evaluated in a subsequent year.

 Initial configuration is being made and will be rolled out to the IT team before being used in a larger pilot group.
 It is expected that the IT team rollout will have completed by 19 March 2010.

The distribution has been delayed due to a dependency with the laptop replacement project. It is expected to be delivered with the laptops.

- Credit card handling: Support the project to outsource credit card handling to reduce organisation risk of fraud. PCI DSS (Payment Card Industry Data Security Standards) expert advice has been sort to identify potential solutions and industry best practice for handling credit card payments by telephone. Demonstrations and site visits are being organised for prospective solution providers.
- Penetration testing: Conduct quarterly independent penetration tests of our environment to assure adequate security controls. We are waiting until after the next website application release before executing the next round of tests, expected in early May.

Service Availability Online Register and Online Renewal

There has been a service outage for the online Register and the online renewal service on 24 March between 18:14 and 20:29. The 2 hour 15 minute outage was caused by the promotion of the Hearing Aid Dispenser application changes. The cause of the incident is understood and a new

procedure has been put in place to prevent a similar event happening again.

Online Register and Online Renewal

There has been a service outage for the online Register and the online renewal service on:

- 12 April between 05:06 and 08:37 (3 hours 31 minutes);
- 15 April between 00:52 and 08:05 (7 hours 13 minutes);
 and
- 15 April between 17:27 and 18:55 (1 hour 28 minutes),

The outage was due to a critical failure of shared infrastructure at Rackspace, our managed hosting facility. Multiple Rackspace clients were affected when the shared storage resource failed. Root cause analysis has identified an update to the software for the infrastructure which was applied by Rackspace on 15 April at 22:00. No further outages have occurred.

Strategic objective 4: "To meet internal organisation expectations for the capability of the IT function."

Service desk tool project: The new software has been installed and we have applied patches to faults identified during testing. There is one outstanding fault that is preventing release. However, the software has been distributed to a number of users in a pilot; favourable comments have been received. We are still awaiting the resolution of the final fault that will enable the service to be promoted to the production environment.

Partners - Ms Kathryn Neuschafer

1. Recruitment

Eleven legal assessors were recruited from the recent recruitment campaign.

Two clinical scientists – clinical physiology registration assessors were made offers from the recent round of interviews.

Recruitment is currently being undertaken to recruit partners in the dietitian and podiatry professions. There are vacancies for panel member, visitor and registration assessor in dietetics and vacancies for panel member and visitor for podiatry.

2. Training

Fifteen panel chairs attended refresher training on 16 April. We are currently scheduling refresher training for all panel members across 2010-2011.

3. Partner Assessment

There was a good response to the panel member and panel chair self assessment profile submission. Eight partners failed to submit a profile, three opposed completing a self-assessment profile and five partners confirmed their resignation in line with the agreement expiry.

4. Partner Agreement

The Partners Department is currently working with the HPC's solicitor to draft a revised suite of contractual agreements to accommodate the requirements for different partner roles and improve the existing agreement.

5. Partner Resignations

Seven panel members and one registration assessor resigned during March.

6. Partner Department

Eva Nordstrom-Amy has commenced in the role as Partner Administrator to assist with the partner assessment/appraisal processes.

Policy and Standards - Mr Michael Guthrie

1. Meetings undertaken	
Price Waterhouse Coopers re professional	17 March
indemnity insurance	
LASER group (biomedical scientist managers),	19 March
Haywards Heath	
Lactation consultants of Great Britain	29 March
Francesca Holloway, Queensland Medical	8 April
Radiation Technologists Board	
Alliance of UK Regulators in Europe (AURE)	9 April
Scottish Government Health Directorate (by	12 April
teleconference)	
Project Board AHP prescribing	13 April
Unite the union psychotherapists and counsellors	14 April
meeting	
Remote health practitioners	14 April
Royal College of Surgeons	15 April
Association of Educational Psychologists Local	16 April
Reps conference, Leeds	
Paul Long, NHS Institute for Innovation and	19 April
Improvement	
Unison conference, Brighton	19-21 April
Naidex, Birmingham	20-22 April
EMT awayday	23 April
British Psychological Society, Leicester	26 April
Society of Chiropodists and Podiatrists	27 April
Psychological Professions Alliance Group	28 April
(PPAG) meeting	
Play Therapy UK and British Association of Play	29 April
Therapists	
Student talk, Bournemouth	30 April

2. Consultations

Standards of proficiency for health psychologists

A consultation is being held until 12 July 2010 on proposals to make a minor amendment to the standards of proficiency for health psychologists.

3. Closed consultations

Removing the health reference as a requirement for entry to the Register

Responses to the recent consultation are being analysed; we received 74 responses. The consultation analysis is due to be considered by the Education and Training Committee at its meeting in June 2010, and by the Council at its meeting in July 2010.

4. Professional Liaison Groups Psychotherapists and Counsellors

A meeting of the PLG is due to take place on 12 May 2010.

The Director of Policy and Standards and Chair of the Council recently attended a meeting of the 'Psychological Professions Alliance Group', a group comprising of the major professional bodies in the field.

5. Post-registration qualifications

The Executive is currently preparing a consultation document on this subject. The consultation will seek the views of stakeholders on 'criteria' for the use of the Education and Training Committee in determining whether it is appropriate to annotate the Register; and proposals around the feasibility of annotating the Register for podiatric surgeons and neuropsychologists.

The consultation paper is due to be considered by the Education and Training Committee at its meeting in June 2010 and by the Council in July 2010.

As part of this process the Executive has met a number of stakeholders including the British Psychological Society, Society of Chiropodists and Podiatrists and the Royal College of Surgeons.

8. Review of the threshold level of qualification for entry to the Register

At its meeting in March 2010, the Education and Training Committee considered a paper looking at the first standard of the standards of education and training which sets out the level of qualification normally expected for entry to each of the parts of the Register.

The Committee did not make a decision about the best way to proceed with the review and requested further information and analysis from the Executive. The Committee is due to meet again to discuss this topic at its meeting in June 2010. Dependent on the decision of the Committee, further papers may be brought to the Council at a future date.

9. CPD profiles

The Department is continuing to review profiles and liaise with the relevant professional bodies. A number of draft profiles have recently been received and are at various stages of the drafting and approval process, including:

- Practitioner psychologists
- Dietitians
- Clinical scientists (geneticists)

- Hearing aid dispensers
- Art therapists

10. CHRE performance review 2009/10

The annual performance review of the regulators for 2009/2010 is nearing its conclusion. We now await the final CHRE report which we anticipate will be published in June 2010.

The Executive anticipates bringing a paper to the July 2010 Council meeting following publication of the final performance review report. (This date is subject to change dependent on publication timescales.)

11. Generic standards of proficiency

Following the Council's decision at its meeting in March 2010, a consultation paper is being put together for consideration by the Education and Training Committee and the Council in June and July 2010.

Subject to the above, we then anticipate a consultation on proposed new generic standards taking place between July and October 2010.

12. Revalidation

An update about progress in this area is included in a separate report elsewhere in the papers for this meeting.

13. More information

In a separate report, by the Head of Policy and Standards, elsewhere in the papers for this meeting is a copy of the reporting provided monthly at meetings of the Executive Management Team on the Department's work. He will be providing this more regularly to the Council to give a more detailed update about the Department's projects.

Registration - Mr Richard Houghton

1. Operational Performance

- a) Telephone Calls
- i) UK Telephone Calls: During the period from 1 March to 31 March 2010 the team answered a total of 10,797 telephone calls which is 3,621 more than the same period two years ago and represents a 50.5% increase in the number of calls the Department handled.
- **ii) International Telephone Calls**: During the period from 1 March to 31 March 2010 the team answered a total of 1,883 telephone calls which is 734 more than the same period last year and represents a 63.9% increase in the number of calls the Department handled.

b) Application Processing

i) UK Applications: A total of 779 new applications were received during this period and 694 individuals were registered, which is 141 more than the same period last year. Applications took on average ten working days to process which meets our service standard of processing applications within ten working days of receipt.

Applications for readmission took on average nine working days to process which is within our service standard of processing applications within ten working days of receipt.

ii) International Applications: A total of 233 new international applications were received in this period and 129 individuals were registered which is 70 less than the same period last year. Applications were on average being processed within twelve weeks of receipt which meets our service standard of processing applications within three months of receipt of all documents.

iii) Grandparenting Applications: One new grandparenting application was received in this period and 15 individuals were registered.

c) Emails

- i) UK Emails: The team received approximately 100 emails per day and responded to these on average within one day of receipt which is well within our service standard of five working days.
- **ii) International Emails:** The team received approximately 20 emails per day and managed to respond to these on average within two days of receipt which compares favourably with our service standard of five working days response time.
- d) Continuing Professional Development (CPD) Audit We requested CPD profiles from 2.5 per cent of arts therapists during this period and assessment days continued to be held.

e) Registration Renewals

At the start of February 2010, 44,714 renewal forms were sent to physiotherapists. As at 26 April 2010, 38,896 renewal forms had been returned to and processed by the Registration Department.

At the start of March 2010, 2,780 renewal forms were sent to arts therapists. As at 26 April 2010 1,588 renewal forms had been returned to and processed by the registration department.

At the start of April 2010, 7,153 dietitians were invited to renew their registration and registrants have until 30 June 2010 to renew their registration. As at 26 April 2010, 520 renewal forms had been returned to and processed by the Registration Department. As part of the roll-out of the online renewals

service all arts therapists and dietitians together with 11,253 physiotherapists receiving a final renewal notice at the beginning of April were invited to renew their registration online. As at 26 April 2010, 2,381 physiotherapists, 442 arts therapists and 1,332 dietitians had renewed their registration online.

2. Resource

a) Employees

The Department is operating within the budgeted headcount.

Secretariat – Miss Louise Hart

1. Education and Training Committee

On 1 April 2010, the Health Professions Register was opened up to hearing aid dispensers, the first time that regulation of a professional group had been taken over from another statutory regulator.

The Health Professions Council (Education and Training Committee) (Constitution) Rules 2010 provides that the Education and Training Committee has at least one member from each of HPC's regulated professions, together with five lay members. It was therefore necessary to recruit a hearing aid dispenser to the Education and Training Committee to fulfil the registrant requirement. An advertisement for the vacancy was placed into the BSHAA publication in March and on the Hearing Aid Council website. Interviews took place on 28 April with the recommendation of the panel to be submitted to the 20 May meeting of Council for approval.

2. Expenses Policies

At the last meeting of Council, approval was given to the revised expenses policies for Council and Committee members, employees, witnesses and partners. These policies were effective from 1 April 2010 and all members were sent a copy together with updated claim forms which can also be found on the members' extranet.

Should members have any questions relating to the revised policy, do not hesitate to contact Louise Hart.

3. Training

On 9 March, the non-Council Committee members of the Education and Training Committee were invited to Park House to attend induction training. The training included presentations on the fitness to practise process, the decision making role of the Education and Training Committee, the approvals and monitoring process, the new professions process and the work of the Registration Department, including a tour.

4. Dates for the Diary

Following discussion at the last meeting of Council, the February strategy day will be held on Wednesday 9 February 2011, followed by Council on Thursday 10 February.

Following the success of last year's Council dinner held in July of last year, it has been agreed that a dinner should be held in July of this year. The dinner will be held on 6 July and further details will be forwarded in due course.

5. Employees

Natasha Williams, Secretariat team administrator left the HPC on Friday 16 April 2010. In the interim, the role will not be filled. However, any queries relating to invoices or expenses and travel claims should be directed to Secretariat in the usual way.

6. External Meetings

Public policy forum on the Equality Act
Discussion on the role of Audit Committees
with other regulators, held at Architects
Registration Board.

24 March
10 March

Management Information Pack

Marc Seale, Chief Executive & Registrar Report of figures for April 2009 to March 2010 to Council 20 May 2010



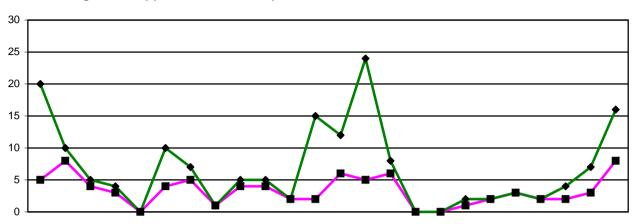


Management Reporting Information to Council Health Professions Council Figures for March 2010

	Figures for March 2010	
Education	Programme approvals and visits	2a
	Programme monitoring	2b
	Major change submissions	2c
Feedback	Feedback	3
Finance	Consolidated Income and Expenditure	4a
	Consolidated Income budgeted & actual	4b
	Consolidated expenditure budgeted & actual	4c
	Consolidated Department Monthly Variances	5
	Consolidated Balance Sheet	6
	Consolidated Cash Flow Actual and Forecast	7
Fitness to Practise	Total Cases Considered	8a
	Enquiries and allegations: source	8b
	Panel Hearings, Decisions	9
	Cases Pending: Investigating Committee	10a
	Cases Pending: Conduct and Competence, Health & Review Hearing	10b
Registration Appeals	Registration Appeals	11
Protection of Title	Protection of Title	12
Health and Character	Health and Character Declarations	13
Human Resources	HR Information	14
Information & IT	IT Infrastructure	15
Office Services	Mail Volume	16
Registration	HPC Number of Registrants by Profession	17
Grandparenting Registrations	Status of grandparent applications at end of each month	18
	New Grandparent Applications Received	19
	Grandparent Registrations	20
International Registrations	Status of international applications at end of each month	21
	New International Applications Received	22
	International Registrations	23
UK Registrations	Status of UK applications at end of each month	24
	New UK Applications Received	25
	Renewal Information	26
Grandparent, International & UK Registrations	Application Types Received	27
	New Registrants	28
	Registration Telephone Information	29
	Number of registrants with supplementary prescribing rights	30

Programme approval and visits April 2008 - March 2010

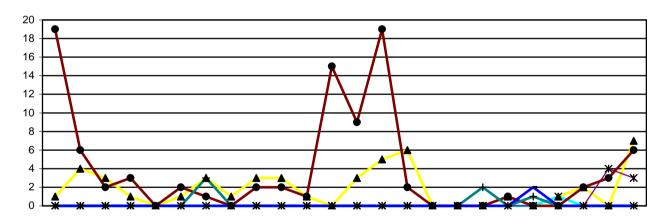
Education Department



-	Number of visits
-	Number of programmes visited

	2008	3								2009												2010		
	Apr	May	Jun	Jul	Aug	Sep	Oct	Nov	Dec	Jan	Feb	Mar	Apr	May	Jun	Jul	Aug	Sep	Oct	Nov	Dec	Jan	Feb	Mar
Overview of approval visits																								
Number of visits	5	8	4	3	0	4	5	1	4	4	2	2	6	5	6	0	0	1	2	3	2	2	3	8
Number of programmes visited	20	10	5	4	0	10	7	1	5	5	2	15	12	24	8	0	0	2	2	3	2	4	7	16

2005/6 FYE	2006/7 FYE	2007/8 FYE	2008/9 FYE	09/10 YTD
0	101	63	42	38
27	117	86	84	80



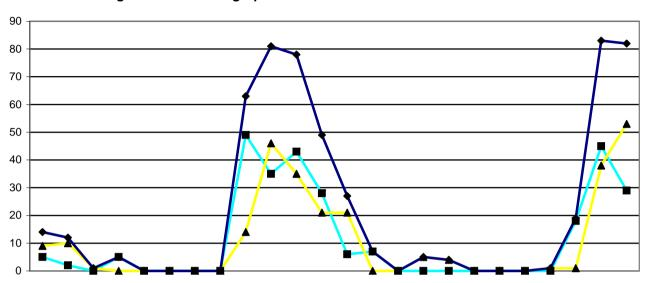
New programme (pre- registration)	
New programme (post- registration)	
─ ★ New profession	
Result of a major chang	е
Result of annual monitoring	
Other	


	2008								:	2009										2010					
	Apr	May	Jun	Jul	Aug	Sep	Oct	Nov	Dec	Jan	Feb	Mar	Apr	May	Jun	Jul	Aug	Sep	Oct	Nov	Dec	Jan	Feb	Mar	
Reason for programme visited																									
New programme (pre-registration)	1	4	3	1	0	1	3	1	3	3	1	0	3	5	6	0	0	0	1	0	1	2	0	7	
New programme (post-registration)	0	0	0	0	0	0	0	0	0	0	0	0	0	0	0	0	0	0	0	0	1	0	0	0	
New profession	0	0	0	0	0	0	0	0	0	0	0	0	0	0	0	0	0	0	0	0	0	0	4	3	
Result of a major change	19	6	2	3	0	2	1	0	2	2	1	15	9	19	2	0	0	0	1	0	0	2	3	6	
Result of annual monitoring	0	0	0	0	0	0	3	0	0	0	0	0	0	0	0	0	0	2	0	1	0	0	0	0	
Other	0	0	0	0	0	0	0	0	0	0	0	0	0	0	0	0	0	0	0	2	0	0	0	0	
Total	20	10	5	4	0	3	7	1	5	5	2	15	12	24	8	0	0	2	2	3	2	4	7	16	

2005/6 FYE	2006/7 FYE	2007/8 FYE	2008/9 FYE	09/10 FYE
0	18	32	21	25
5	29	0	0	1
5	16	0	0	7
5	32	26	53	42
5	1	3	3	3
5	21	0	0	2
25	117	61	77	80

Programme Monitoring April 2008 - March 2010

Education Department



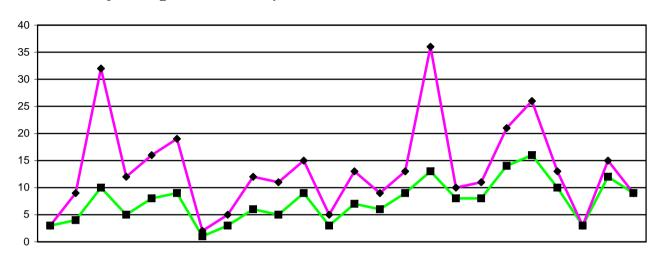


	2008									2009												2010		
	Apr I	May	Jun	Jul	Aug	Sep	Oct	Nov	Dec	Jan	Feb	Mar	Apr I	May .	Jun	Jul A	Aug	Sep	Oct	Nov	Dec	Jan	Feb	Mar
Annual monitoring submissions																								
Declarations	5	2	0	5	0	0	0	0	49	35	43	28	6	7	0	0	0	0	0	0	0	18	45	29
Audit	9	10	1	0	0	0	0	0	14	46	35	21	21	0	0	5	4	0	0	0	1	1	38	53
Total	14	12	1	5	0	0	0	0	63	81	78	49	27	7	0	5	4	0	0	0	1	19	83	82

2005/6	2006/7	2007/8	2008/9	09/10
FYE	FYE	FYE	FYE	FYE
113	94	143	167	105
51	184	135	136	123
164	278	278	303	228

Major change submissions April 2008 - March 2010

Education Department

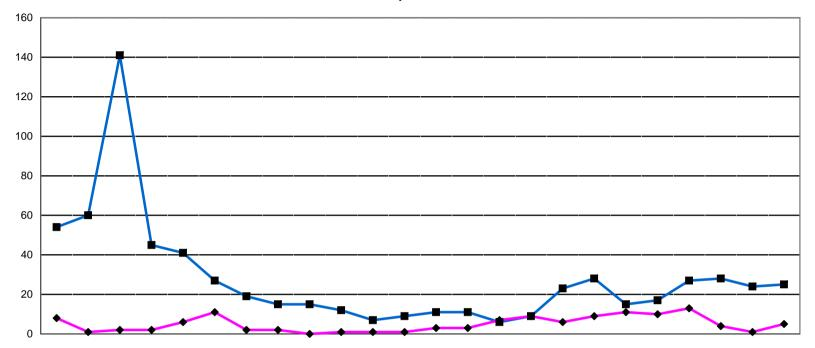



Number of submissions
Number of programmes considered

	2008	}								2009												2010		
	Apr	May	Jun	Jul	Aug	Sep	Oct	Nov	Dec	Jan	Feb	Mar	Apr I	<i>l</i> lay	Jun	Jul	Aug	Sep	Oct	Nov	Dec	Jan	Feb	Mar
Major change submissions																								
Number of submissions	3	4	10	5	8	9	1	3	6	5	9	3	7	6	9	13	8	8	14	16	10	3	12	9
Number of programmes considered	3	9	32	12	16	19	2	5	12	11	15	5	13	9	13	36	10	11	21	26	13	3	15	9

2005/6 FYE	2006/7 FYE	2007/8 FYE	2008/9 FYE	09/10 FYE		
16	51	62	66	115		
25	97	109	141	179		

Feedback April 2008 to March 2010





187

27

37

81

Apr I	May	Jun	11						2009												2010			2003/6	2006/7	2007/8	2000/9	09/10
Application			Jul	Aug	Sep	Oct	Nov	Dec	Jan	Feb	Mar	Apr	May	Jun	Jul	Aug	Sep	Oct	Nov	Dec	Jan	Feb	Mar	FYE	FYE	FYE	FYE	FYE
process 5	7	1	4	3	1	0	0	2	4	2	0	0	0	0	0	0	0	0	0	0	0	1	3	39	23	28	29	4
Registration																												
process 44	47	130	34	34	20	13	11	9	7	5	7	9	6	4	5	17	25	11	13	17	24	15	17	169	88	122	361	163
External comms 0	1	0	1	1	0	1	0	0	0	0	0	0	0	0	1	0	0	0	0	0	0	0	0	24	6	6	4	1
Responsiveness 0 Partner	0	0	0	0	0	0	0	0	0	0	0	0	0	0	0	1	1	0	0	0	0	0	0	6	2	0	0	2
management 1	0	0	0	0	1	0	0	0	1	0	1	2	1	0	1	0	0	0	0	0	0	0	0	0	4	2	4	4
Rules/legislation 0	2	0	0	0	1	0	0	0	0	0	0	0	1	1	1	1	0	0	0	0	1	0	0	17	11	10	3	5
Other 4	3	10	6	3	4	5	4	4	0	0	1	0	3	1	1	4	2	4	4	10	3	8	5	7	16	18	44	45
Total complaints 54	60	141	45	41	27	19	15	15	12	7	9	11	11	6	9	23	28	15	17	27	28	24	25	262	262	186	445	224

6 11

2

2

Positive feedback

3

9 11

10 13

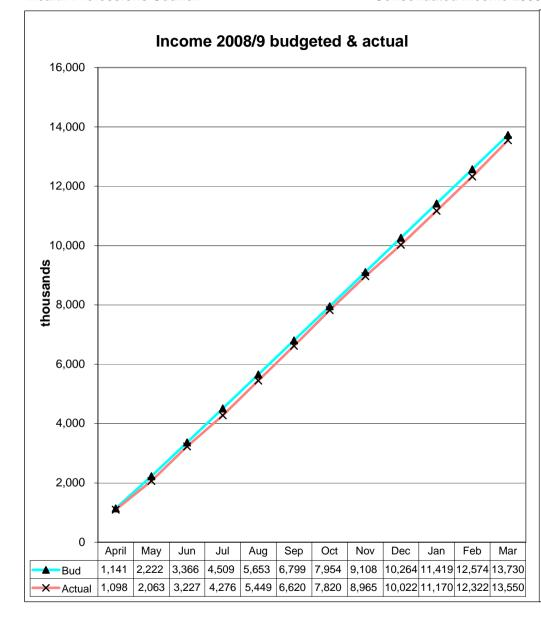
3

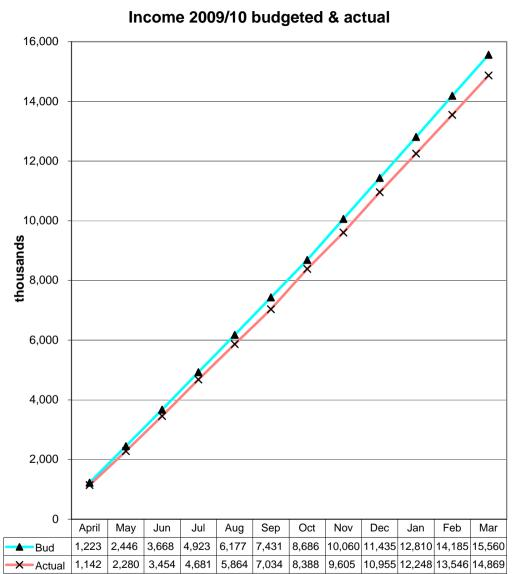
	2009									2010		
	April	May	Jun	Jul	Aug	Sep	Oct	Nov	Dec	Jan	Feb	Mar
	£000	£000	£000	£000	£000	£000	£000	£000	£000	£000	£000	£000
INCOME												
Registration Income	1,142	1,138	1,176	1,227	1,180	1,173	1,351	1,218	1,350	1,293	1,299	1,321
Cheque/credit card write off	0	0	(3)	0	0	0	1	0	0	(0)	(0)	7
TOTAL INCOME*	1,142	1,138	1,173	1,227	1,180	1,173	1,351	1,218	1,350	1,293	1,299	1,328
EXPENDITURE												
Chief Executive	20	21	27	28	21	31	26	24	23	47	41	45
Council & Committees	(34)	96	8	37	3	24	45	92	32	1	23	(211
Communications	28	108	101	101	139	84	150	93	131	28	56	95
Depreciation	38	26	36	34	38	(11)	28	29	33	30	47	47
Education	59	77	56	40	41	47	60	51	45	64	55	78
Facilities Manangement	53	70	55	65	75	108	65	61	62	73	75	73
Finance	(25)	114	95	47	38	61	57	51	59	40	49	55
Fitness to Practise	140	717	440	453	509	595	502	437	602	560	562	676
Human Resources & Partners	48	83	39	96	32	48	71	33	79	84	83	59
IT Department	(50)	174	110	3	68	57	83	61	87	78	87	14
Operations Office	29	38	33	33	45	43	33	30	46	22	44	56
Policy & Standards	25	13	15	17	23	28	37	23	6	18	14	29
President	2	5	5	7	0	6	6	5	5	5	6	8
Major Projects	(54)	42	59	15	6	(8)	92	4	33	30	51	26
Registration	49	119	140	134	198	128	268	146	152	143	152	230
Secretariat	16	23	28	30	16	28	22	13	23	15	20	31
TOTAL EXPENDITURE	345	1,727	1,247	1,141	1,252	1,267	1,544	1,154	1,418	1,237	1,366	1,311
OPERATING SURPLUS/(DEFICIT)	797	(589)	(74)	86	(72)	(94)	(193)	64	(68)	56	(67)	17

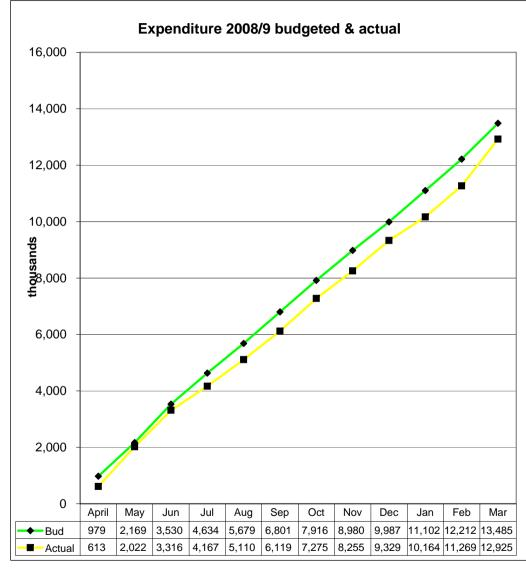
1	Total to	Budget		Annual
	YTD	YTD	Variance	Budget
	£000	£000	£000	£000
	2000	2000	2000	2000
	14,869	15,560	(691)	15,559
	5	0	5	0
	14,873	15,560	(686)	15,559
	353	322	(31)	322
)	116	448	332	448
	1,114	1,076	(38)	1,076
	376	453	76	453
	674	766	93	766
	836	912	76	912
	640	635	(5)	636
	6,193	5,582	(611)	5,582
	755	743	(12)	743
	772	944	173	944
	452	451	(1)	451
	248	417	169	417
	60	49	(10)	49
	298	420	122	420
	1,859	2,024	165	2,024
	265	304	40	304
1	15,011	15,547	537	15,547
				<u> </u>
	(137)	13	(150)	12

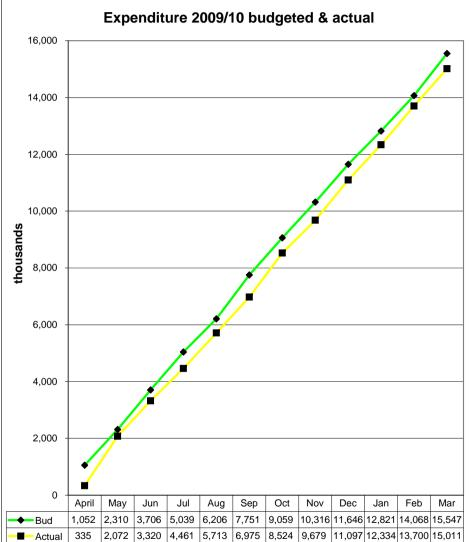
Note: No accurals have been posted for April

^{*} Total Income is excluding investment income









	2009								;	2010		
	April	May	Jun	Jul	Aug	Sep	Oct	Nov	Dec	Jan	Feb	Mar
	£000	£000	£000	£000	£000	£000	£000	£000	£000	£000	£000	£000
EXPENDITURE												
Chief Executive	7	6	(1)	(1)	6	(4)	1	3	4	(20)	(14)	(18)
Council & Committees	59	(65)	17	46	2	24	27	(54)	(12)	14	16	258
Communications	4	(52)	1	(8)	(98)	89	(82)	(4)	36	4	(18)	89
Depreciation	(38)	49	1	4	(0)	49	10	9	4	7	(10)	(9)
Education	6	(10)	21	13	6	5	(1)	9	17	4	21	(0)
Facilities Manangement	67	(3)	15	18	(0)	(23)	7	10	8	(3)	(14)	(7)
Finance	74	(63)	(44)	4	13	(7)	(5)	17	(6)	13	3	(4)
Fitness to Practise	293	(287)	43	(8)	(50)	(67)	(52)	14	(107)	(109)	(110)	(169)
Human Resources & Partners	(1)	39	95	(38)	0	23	0	4	(42)	(40)	(46)	(7)
IT Department	110	(113)	(41)	76	7	36	(9)	30	(3)	12	(12)	80
Operations Office	3	(3)	4	9	(9)	8	3	4	(13)	9	(8)	(7)
Policy & Standards	(1)	17	13	9	9	36	(4)	1	19	9	52	9
Chair	2	(1)	(0)	(3)	4	(2)	(2)	(1)	(1)	(1)	(2)	(4)
Major Projects	62	(27)	22	31	51	50	(54)	24	(17)	1	(18)	(2)
Registration	65	28	5	33	(20)	63	(84)	24	21	31	32	(35)
Secretariat	6	4	(4)	(5)	7	(2)	8	12	3	6	9	(5)
TOTAL BUDGET VARIANCE	717	(480)	148	180	(72)	278	(237)	103	(88)	(62)	(119)	168
TOTAL MONTHLY BUDGET	1,052	1,258	1,396	1,320	1,180	1,545	1,307	1,257	1,330	1,175	1,247	1,479
TOTAL EXPENDITURE	345	1,727	1,247	1,141	1,252	1,267	1,544	1,154	1,418	1,237	1,366	1,311

Total to	Budget	Total
Mar	Mar	Expenditure
£000	£000	£000
(31)	322	353
332	448	116
(38)	1,076	1,114
76	453	376
93	766	674
76	912	836
(5)	635	640
(611)	5,582	6,193
(12)	743	755
173	944	772
(1)	451	452
169	417	248
(10)	49	60
122	420	298
165	2,024	1,859
40	304	265
537	15,547	15,011
		15,547
		15,011

^{*} Total Income is excluding investment income

	Actual	2009			
	Mar 09	April	May	Jun	Jul
	£000	£000	£000	£000	£000
Non-current Assets					
Property, Plant and Machinery	2,810	2,770	2,797	2,894	2,899
Intangible assets	784	727	808	817	871
TOTAL FIXED ASSETS	3,594	3,497	3,605	3,711	3,770
CURRENT ASSETS					
Other current assets	354	432	387	370	365
Financial assets	1,347	1,450	1,502	1,533	1,616
Bank & Cash	5,342	4,559	3,951	2,993	3,237
	7,043	6,441	5,840	4,896	5,218
CURRENT LIABILITIES					
Trade and other payables	(945)	(403)	(671)	(513)	(477
Other Liabilites	(1,670)	(677)	(1,282)	(1,317)	(1,184
Deferred income	(7,106)	(7,058)	(6,229)	(5,599)	(5,976
	(9,721)	(8,138)	(8,182)	(7,429)	(7,637
Total assets less liabilites	916	1,800	1,263	1,178	1,351
Represented by:					
Revaluation Reserve	214	214	214	214	214
Income and expenditure account	702	662	1,049	964	1,137
	916	876	1,263	1,178	1,351

2009								;	2010			Budget
April	May	Jun	Jul	Aug	Sep	Oct	Nov	Dec	Jan	Feb	Mar	Mar 10
£000	£000	£000	£000	£000	£000	£000	£000	£000	£000	£000	£000	£000
2,770	2,797	2,894	2,899	3,077	3,218	3,214	3,207	3,270	3,263	3,256	2,567	6,179
727	808	817	871	877	951	899	948	912	939	932	964	1,329
3,497	3,605	3,711	3,770	3,954	4,169	4,113	4,155	4,182	4,202	4,188	3,531	7,508
432	387	370	365	323	298	270	210	174	187	187	207	182
1,450	1,502	1,533	1,616	1,735	1,807	1,783	1,804	1,807	1,681	1,833	1,926	1,329
4,559	3,951	2,993	3,237	3,075	4,846	5,414	5,130	4,316	4,630	4,264	5,649	5,052
6,441	5,840	4,896	5,218	5,133	6,951	7,467	7,144	6,297	6,498	6,284	7,782	6,563
(403)	(671)	(513)	(477)	(534)	(506)	(608)	(309)	(135)	(185)	(270)	(429)	(936)
(677)	(1,282)	(1,317)	(1,184)	(1,212)	(1,342)	(1,261)	(1,280)	(1,462)	(1,276)	(1,252)	(1,123)	(1,787)
(7,058)	(6,229)	(5,599)	(5,976)	(5,943)	(7,519)	(8,176)	(8,083)	(7,315)	(7,720)	(7,329)	(8,814)	(8,759)
(8,138)	(8,182)	(7,429)	(7,637)	(7,689)	(9,367)	(10,045)	(9,672)	(8,912)	(9,181)	(8,851)	(10,366)	(11,482)
1,800	1,263	1,178	1,351	1,398	1,753	1,535	1,627	1,567	1,519	1,621	947	2,589
214	214	214	214	214	214	214	214	214	214	214	214	652
662	1,049	964	1,137	1,184	1,539	1,321	1,413	1,353	1,305	1,407	733	1,937
876	1,263	1,178	1,351	1,398	1,753	1,535	1,627	1,567	1,519	1,621	947	2,589

^{*} Balance sheet includes investment income

Total

£000

14,867 86 207 1,709 360

17,236

15,011 (375)

> 1,062 (146)

15,552

1,163

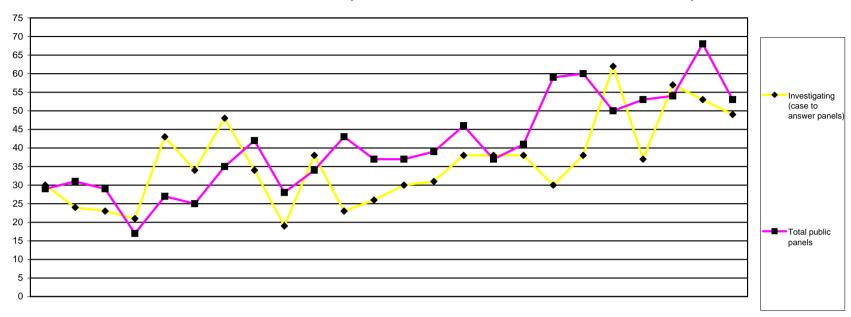
213

1,376

	Actual
	Mar 09
	£000
Opening Balance	4,434
	,,,,,,,,,,,,,,,,,,,,,,,,,,,,,,,,,,,,,,,
Registration Income	1183
Investment Income	17
Investment Sales	5
Deferred Income Movements	942
Department of Health funding	0
Miscellaneous Income	0
Total Cash Receipts	2,147
Expenditure	1621
Depreciation	-33
Asset disposal / writeoff	0
Aged Cred / Accrual Movements	(907)
Debtor Movements	89
Payments to Creditors	770
Control Former diture	472
Capital Expenditure Capital write-off	472
Investment Purchases	_
investment Furchases	(2) 0
	0
Other Payments	470
Closing Balance	5,341

2009									2010		
April	May	Jun	Jul	Aug	Sep	Oct	Nov	Dec	Jan	Feb	Mar
£000	£000	£000	£000	£000	£000	£000	£000	£000	£000	£000	£000
5.044	4.550	0.054	0.000	0.044	0.074	4.040	E 44E	F 400	4.040	4.040	4.004
5,341	4,556	3,951	2,993	3,241	3,074	4,846	5,415	5,130	4,316	4,642	4,264
1,142	1,136	1,176	1,227	1,181	1,173	1,351	1,218	1,350	1,293	1,299	1,321
0	7	9	3	18	12	3	10	8	2	3	11
23	24	29	5	0	34	8	11	0	33	0	40
48	(924)	(630)	378	(34)	1,576	657	(94)	(767)	849	(834)	1,484
0	0	0	0	0	360	0	0	0	0	0	0
0	0	0	0	0	0	0	0	0	0	0	7
1,213	243	584	1,613	1,165	3,155	2,019	1,145	591	2,177	468	2,863
1,210	240		1,010	1,100	0,100	2,010	1,140		2,177	400	2,000
353	1,718	1,235	1,156	1,252	1,267	1,544	1,154	1,418	1,237	1,330	1,347
(33)	(32)	(36)	(35)	(38)	11	(28)	(27)	(33)	(30)	(47)	(47)
0	0	0	0	0	0	0	0	0	0	0	0
1,535	(873)	135	157	(84)	(103)	(20)	279	(8)	136	(25)	(67)
75	(42)	(16)	(5)	(43)	(24)	(29)	(60)	(36)	458	(444)	20
1,930	771	1,318	1,273	1,087	1,151	1,467	1,346	1,341	1,801	814	1,253
46	30	141	92	223	203	(28)	72	60	50	27	247
0	0	0	0	0	0	0	0	0	0	0	0
22	47	83	0	22	29	11	12	4	0	5	(22)
68	77	224	92	245	232	(17)	84	64	50	32	225
4,556	3,951	2,993	3,241	3,074	4,846	5,415	5,130	4,316	4,642	4,264	5,649

^{*} Cash flow includes investment income

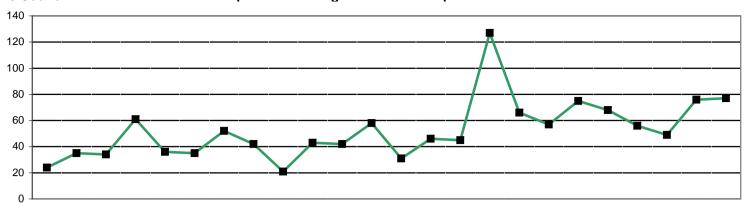


		2008									2009												2010			2007/8	2008/9	09/10
		Apr	May	Jun	Jul	Aug	Sep	Oct	Nov	Dec	Jan	Feb	Mar	Apr	May	Jun	Jul	Aug	Sep	Oct	Nov	Dec	Jan	Feb	Mar	FYE	FYE	FYE
	Investigating (case to answer panels)	30	24	23	21	43	34	48	34	19	38	23	26	30	31	38	38	38	30	38	62	37	57	53	49	297	363	501
	Investigating (incorrect entry)	1	0	0	0	0	0	0	0	0	0	0	0	1	1	0	0	0	0	0	0	0	0	1	1	19	1	4
	Conduct & Competence	17	15	13	8	11	14	17	16	24	25	20	23	20	19	27	26	24	37	36	28	31	34	33	35	176	203	350
	Health	0	0	0	0	0	1	0	0	0	0	2	0	1	0	0	0	0	0	1	0	0	3	1	0	9	3	6
١,,	Review cases	7	9	11	7	7	6	12	11	0	7	6	10	3	9	8	2	9	9	10	14	8	9	10	5	67	93	96
-	Interim order (application)	1	2	2	1	5	1	3	4	3	1	4	3	7	2	3	2	3	4	2	2	7	4	5	3	20	30	44
Public	Interim order (review)	3	5	3	1	11	3	3	11	1	1	11	1	5	8	8	7	5	9	11	6	7	4	18	9	52	54	97
	Total public panels	29	31	29	17	27	25	35	42	28	34	43	37	37	39	46	37	41	59	60	50	53	54	68	53	343	384	597
	Total panels	59	55	52	38	77	59	83	76	47	72	66	63	67	70	84	75	79	89	98	112	90	111	121	102	640	747	1098

This table displays how many cases were considered by each type of panel

Health Professions Council Enquiries and Allegations: source April 2008 - March 2010

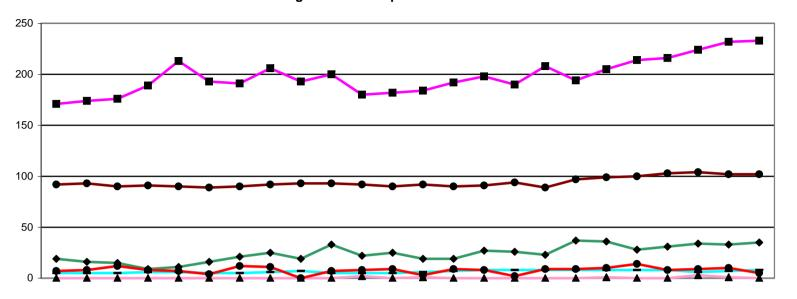
Fitness to Practise Department




─ Total
allegations
/enquiries
received

		2008									2009												2010		\neg
		Apr	May	Jun	Jul	Aug	Sep	Oct	Nov	Dec	Jan	Feb	Mar	Apr	May	Jun	Jul	Aug	Sep	Oct	Nov	Dec		Feb	Mar
	Total enquiries	6	13	7	12	7	16	11	9	9	14	18	20	5	19	17	45	19	22	24	19	15	15	14	29
	Employer	3	3	1	3	2	4	3	6	3	3	9	10	3	9	8	10	8	10	15	5	4	2	3	1
Jir.	Public	3	8	3	5	1	7	1	2	3	3	4	2	0	8	4	30	6	10	4	4	9	11	7	21
enquiry	Police	0	0	0	2	1	0	0	0	0	0	0	1	0	0	2	0	0	0	0	0	1	0	0	1
οę	Professional body	0	1	1	0	0	0	0	0	0	0	0	0	0	0	0	0	0	0	0	0	0	0	0	0
Source	Registrant	0	0	1	1	2	1	4	1	2	0	0	7	1	1	1	2	1	1	2	6	1	0	0	2
Sot	Other	0	0	1	0	1	1	1	0	1	4	1	0	0	0	0	2	2	1	1	3	0	1	3	1
	Article 22(6)/Anon	0	1	0	1	0	3	2	0	0	4	4	0	1	1	2	1	2	0	2	1	0	1	1	3
	Total allegations	18	22	27	49	29	19	41	33	12	29	24	38	26	27	28	82	47	35	51	49	41	34	62	48
٦,	Employer	8	15	18	17	12	8	18	14	4	12	12	11	12	21	12	26	13	10	18	11	11	15	20	13
allegation	Public	4	2	3	5	10	2	7	11	0	7	5	11	3	1	7	33	16	8	14	15	15	8	18	15
alle	Police	3	3	2	6	1	5	3	3	2	0	3	1	3	2	2	4	4	4	2	2	2	5	3	3
οę	Professional body	0	0	0	0	0	1	0	0	0	0	0	0	0	0	0	0	0	1	0	0	0	0	0	0
onrce	Registrant	1	2	2	3	3	1	2	1	2	6	2	5	4	1	1	3	3	4	5	6	2	2	5	9
So	Other	1	0	2	2	3	1	2	1	0	1	0	1	1	0	1	6	1	2	3	2	2	0	1	2
	Article 22(6)/Anon	1	0	0	16	0	1	9	3	4	3	2	9	3	2	5	10	10	6	9	13	9	4	15	6
	Misconduct	12	17	21	34	16	11	25	20	4	25	16	22	14	16	13	53	32	23	41	33	28	23	43	36
Φ	Lack of competence	2	2	2	8	10	1	4	6	2	0	4	9	6	4	10	15	8	7	7	7	5	6	10	6
type	Conviction/caution	4	3	3	4	1	7	10	7	3	0	4	5	5	6	4	12	4	5	3	7	5	5	6	6
Allegation	Health	0	0	1	0	1	0	1	0	1	3	0	0	1	0	0	1	1	0	0	1	1	0	0	0
ega	Other regulator	0	0	0	0	0	0	0	0	1	0	0	0	0	0	0	0	0	0	0	0	0	0	0	0
₹	Incorrect or fraudulent																								
	entry Not classified	0	0	0 0	0 3	1	0	1	0	1	1	0	2 0	0 0	1	1	1	2	0	0	1	2	0	2	0
	Total allegations	1	U	U	3	U	U	U	U	U	U	U	U	U	U	U	U	U	U	U	U	U	U	U	
	/enquiries received	24	35	34	61	36	35	52	42	21	43	42	58	31	46	45	127	66	57	75	68	56	49	76	77
	•																								

2005/6	2006/7	2007/8	2008/9	09/10
FYE	FYE	FYE	FYE	FYE
		109	142	243
		44	50	78
		32	42	114
Not re	corded	3	4	4
110110	oo. uou	1	2	C
		13	19	18
		2	10	14
		14	15	15
316	322	315	341	530
113	164	127	149	182
61	77	76	67	153
27	31	32	32	36
0	1	6	1	1
30	16	22	30	45
13	7	3	14	21
57	23	49	48	92
205	228	177	223	355
33	44	29	50	91
41	41	49	51	68
2	1	1	7	5
1	0	2	1	C
33	3	4 24	6 3	10 0
314	318	424	483	773





Page 9 part 1 Panel Hearings Decisions: Conduct and Competence Cases

		2008									2009		1										2010		
		Apr	May	Jun	Jul	Aug	Sep	Oct	Nov	Dec	Jan	Feb	Mar	Apr	May	Jun	Jul	Aug	Sep	Oct	Nov	Dec	Jan	Feb	Mar
	C&C cases listed	19	16	15	9	11	16	21	25	19	33	22	25	19	19	27	26	23	37	36	28	31	34	33	35
	Struck off	4	1	5	4	4	3	5	9	5	11	7	6	0	4	9	3	10	10	5	8	1	3	3	8
Committee	Suspended Conditions of	1	3	1	1	3	2	2	1	2	2	1	4	4	2	1	4	1	6	5	7	4	3	0	1
E E	practice	0	0	0	0	1	0	3	0	3	1	1	1	1	2	0	1	0	2	1	3	1	0	3	0
	Caution	4	1	2	0	2	2	1	2	4	2	1	3	6	2	3	8	4	0	3	1	6	6	1	6
ompetence	No further action	0	3	0	0	1	1	0	2	0	0	0	0	0	0	1	0	0	1	0	0	0	0	0	0
Comp	Not well founded Adjourned/part	4	5	3	1	0	6	3	3	2	2	4	3	4	4	3	5	3	7	9	2	10	8	10	9
act &	heard	4	2	2	2	0	0	2	1	3	7	6	6	3	5	10	5	5	7	10	5	9	8	12	10
Conduct	Cancelled	2	1	0	1	0	1	5	1	0	7	1	2	0	0	0	0	0	4	1	1	0	5	1	0
	Referred to Health	0	0	0	0	0	0	0	0	0	0	0	0	0	0	0	0	0	0	1	0	0	1	0	0
	Removed - consent CC cases to be						Not av	ailable	!					1	0	0	0	0	0	1	1	0	0	3	1
	heard	171	174	176	189	213	193	191	206	193	200	180	182	184	192	198	190	208	194	205	214	216	224	232	233

2005/6	2006/7	2007/8	2008/9	09/10
FYE	FYE	FYE	FYE	FYE
73	119	176	231	348
11	26	37	64	64
19	19	30	23	38
5	5	7	10	14
8	32	28	24	46
4	6	4	7	2
	0	19	36	74
22	22	32	35	89
	0	24	21	12
1	0	1	0	2
				7
59	59	172	117	233

Page 9 cont part 2 Panel Hearings Decisions: Health and Investigating Hearings

Fitness to Practise Department

		2008									2009												2010			1 [2005/6	2006/7	2007/8	2008/9	09/10
		Apr	May	Jun	Jul	Aug	Sep	Oct	Nov	Dec	Jan	Feb	Mar	Apr	May	Jun	Jul	Aug	Sep	Oct	Nov	Dec	Jan	Feb	Mar		FYE	FYE	FYE	FYE	FYE
	Health cases listed	0	O	0	0	0	0	0	0	0	0	2	0	1	0	0	0	0	0	1	0	0	3	1	0		8	7	9	2	6
	Suspended Conditions of	0	C	0	0	0	0	0	0	0	0	1	0	1	0	0	0	0	0	0	0	0	1	0	0		2	2	5	1	2
	practice	0	C	0	0	0	0	0	0	0	0	1	0	0	0	0	0	0	0	0	0	0	1	0	0		3	1	0	1	1
nittee	Caution No further action	0	C	0	0	0	0	0	0	0	0	0	0	0	0	0	0	0	0	0	0	0	0	0	0		0	0	0	0	0
Somn	No further action	0	O	0	0	0	0	0	0	0	0	0	0	0	0	0	0	0	0	0	0	0	0	0	0		0	1	0	0	0
alth (Not well founded Adjourned/part heard	0	C	0	0	0	1	0	0	0	0	0	0	0	0	0	0	0	0	1	0	0	1	1	0				1	1	3
울	heard	0	C	0	0	0	0	0	0	0	0	0	0	0	0	0	0	0	0	0	0	0	0	0	0		Not rec	orded	1	0	0
	Cancelled	0	O	0	0	0	0	0	0	0	0	0	0	0	0	0	0	0	0	0	0	0	0	0	0				2	0	0
	Referred to C&C Hith cases to be	0	C	0	0	0	0	0	0	0	0	0	0	0	0	0	0	0	0	0	0	0	0	0	0				0	0	0
	heard	5	5	5 5	6	6	5	5	6	7	5	5	5	6	7	8	8	8	8	8	8	8	6	7	8		7	7	4	5	8
	Removed	•												1	1	0	0	0	0	0	0	0	0	0	1						3
	Amended	1												0	0	0	0	0	0	0	0	0	0	1	0						1
	Not well found	ı												0	0	0	0	0	0	0	0	0	0	0	0						0
estigating	No further action Adjourned/part													1	0	0	0	0	0	0	0	0	0	0	0						1
stiga	heard													0	0	0	0	0	0	0	0	0	0	0	0						0
_	Investigating Committee cases to													0	0	0	0	0	0	0	0	0	0	0	1						1

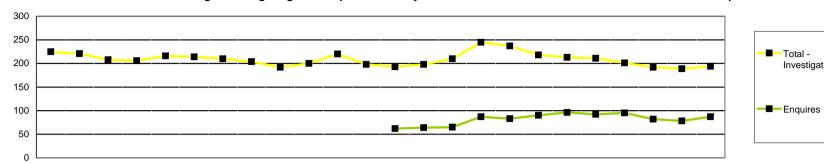
		2008									2009												2010		
		Apr	May	Jun	Jul	Aug	Sep	Oct	Nov	Dec	Jan	Feb	Mar	Apr	May	Jun	Jul	Aug	Sep	Oct	Nov	Dec	Jan	Feb	Mar
	Review cases listed	7	8	12	8	7	4	12	11	0	7	8	9	3	9	8	2	9	9	10	14	8	9	10	5
	Struck off	0	0	0	0	1	0	5	2	0	1	4	4	2	5	3	1	1	1	2	7	3	3		
	Suspension		ŭ	ŭ	ŭ	•	Ū	ŭ	_	ŭ	•	•	•												
	continued	4	7	5	4	5	3	5	7	0	5	2	4	1	3	4	0	4	3	4	4	2	3	3	4
	Conditions																								
	continued	1	1	0	1	0	0	0	0	0	0	0	0	0	0	1	0	0	3	0	0	2	0	1	0
	Suspension revoked	0	0	0	0	0	1	0	2	0	1	0	1	0	0	0	0	3	0	2	1	0	1	1	0
Hearings	Suspension revoked conditions imposed	0	0	0	2	1	0	0	0	0	0	0	0	0	0	0	0	0	1	1	0	1	1	0	0
I ≥	Suspension revoked																								
Review	caution imposed	1	0	0	0	0	0	0	0	0	0	0	0	0	0	0	0	0	0	0	0	0	0	0	1
and HC R	Conditions revoked	0	0	0	0	0	0	1	0	0	0	1	0	0	1	0	0	1	1	0	1	0	0	1	0
CCC ar	Conditions revoked suspension imposed	0	0	0	0	0	0	1	0	0	0	0	0	0	0	0	0	0	0	0	1	0	0	0	0
	Conditions revoked																								
	caution imposed	0	0	0	0	0	0	0	0	0	0	0	0	0	0	0	1	0	0	0	0	0	0	0	0
	Vol Removal													_		_		_				_	_		
	(Consent)													0	0	0	0	0	0	1	0	0	0	1	0
	Adjourned/part heard	4	0	0	4	0	0	0	0	0	0	4	0	0	0	0	0	0	0	0	Λ	Λ	Λ	0	Λ
	Cancelled	'	U	U	ı	U	U	U	U	U	U	ı	U	0	0	0	0	0	0	0	0	0	1	0	0
	Review cases to be													U	U	U	U	J	U	U	U	U	'	J	U
	Heard	92	93	90	91	90	89	90	92	93	93	92	90	92	90	91	94	89	97	99	100	103	104	102	102

2005/6				09/10
FYE	FYE	FYE	FYE	FYE
	41	67 10	67 17	96 31
		37	51	35
		2	3	7
		2	5	8
7		1	3	4
Not recorded		0	1	1
orded		5	2	5
		5	1	1
		1	0	1
				2
		3	3	0 1
	69	90	90	102

Cases Pending: Investigating Panel April 2008 - May 2010

Fitness to Practise Department

Investigating

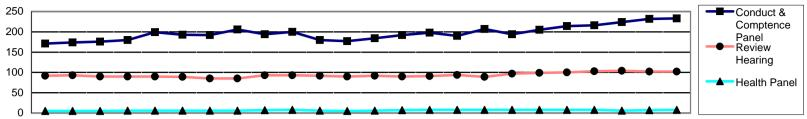


	2008									2009											2	2010			2005/6	2006/7	2007/8	2008/9	09/10
	Apr	May	Jun	Jul	Aug	Sep	Oct	Nov	Dec	Jan	Feb	Mar	Apr	May	Jun	Jul	Aug	Sep	Oct	Nov	Dec	Jan	Feb	Mar	FYE	FYE	FYE	FYE	FYE
Enquires																													
Arts therapists													0	0	0	0	1	0	1	0	0	0	0	0					0
Biomedical scientists													2	2	3	2	5	8	9	9	7	5	4	6					6
Chiropodists & podiatrists													4	4	2	5	4	6	7	5	6	4	4	5					5
Clinical scientists													1	1	1	1	1	0	1	0	0	0	0	0					0
Dietitians													6	6	5	5	1	2	2	2	2	2	2	2					2
Occupational therapists													10	15	15	10	11	8	11	9	11	8	8	14					14
ODPs					N	lot ava	ilable						12	8	8	8	7	8	5	5	4	3	3	0					0
Orthoptists													0	0	0	0	0	0	0	0	0	0	0	1					1
Paramedics													11	13	13	15	15	18	16	16	14	12	13	13					13
Physiotherapists													12	11	12	9	7	11	18	17	19	16	15	14					14
Practitioner psychologists*													N/A	N/A	0	26	24	20	15	16	16	22	19	22					22
Prosthetists & orthotists													1	0	1	0	0	0	0	0	0	0	0	0					0
Radiographers													2	3	3	3	2	4	6	7	7	5	7	6					6
SLTs													1	1	2	3	5	5	5	6	9	5	3	4					4
Total - Enquiries													62	64	65	87	83	90	96	92	95	82	78	87					87
Investigating Panel																													
Arts therapists	1	3	6	8	7	6	2	0	0	0	0	1	1	1	1	3	2	4	3	2	2	1	1	1	2	3	1	1	1
Biomedical scientists	11	12	16	26	27	27	20	17	16	17	13	14	11	10	10	12	10	11	13	11	15	12	16	21	5	10	13		
Chiropodists & podiatrists	17	17	19	27	28	29	34	36	34	28	26	27	25	26	28	28	29	25	24	26	25	25	28	27	24	26	18	27	27
Clinical scientists	2	3	2	3	4	5	4	4	4	4	4	4	4	4	3	3	3	4	4	4	3	4	6	5	3	4	3	4	5
Dietitians	4	2	3	3	2	1	0	0	0	0	0	0	1	1	2	3	7	5	5	1	1	1	4	7	1	3	4	0	7
Occupational therapists	28	23	25	23	26	21	27	30	29	26	27	29	33	33	29	34	33	40	38	29	29	30	28	25	14	19	22	29	
ODPs	16	18	20	23	25	22	24	24	23	24	22	26	27	29	20	16	14	13	11	15	16	20	20	20	14	15	18	26	20
Orthoptists	1	1	1	1	0	0	0	0	0	0	0	0	0	0	0	0	0	0	0	0	0	0	0	1	0	1	1	0	1
Paramedics	36	42	43	40	38	41	42	40	34	37	38	35	37	44	50	65	63	57	68	67	69	65	65	68	19	47	40	35	68
Physiotherapists	40	44	43	52	50	40	37	35	37	33	33	39	46	47	45	43	46	49	52	56	52	51	51	47	50	55	43	39	47
Practitioner psychologists*															0	19	30	36	43	44	52	45	55	53					53
Prosthetists & orthotists	2	2	3	2	2	2	2	1	1	1	2	2	2	2	2	2	2	4	4	3	2	2	2	4	2	3	2	2	4
Radiographers	19	16	15	22	17	15	13	17	16	17	18	12	13	14	13	15	16	13	14	15	14	10	12	15	18	32	17	12	15
SLTs	16	15	14	15	11	9	8	7	7	5	6	5	4	5	6	6	8	10	7	6	9	12	14	10	6	10	16	5	10
Total - Investigating	193	198	210	245	237	218	213	211	201	192	189	194	204	216	209	249	263	271	286	279	289	278	302	304	158	228	198	194	304

^{*} Practitioner psychologists section of register opened 1st July 2009

Health Professions Council Cases Pending: Conduct and Competence, Health April 2008 - March 2010

Fitness to Practise Department



0																_		_											
	2008									2009												2010			2005/6		2007/8		09/10
	Apr	May	Jun	Jul	Aug	Sep	Oct	Nov	Dec	Jan	Feb	Mar	Apr	May	Jun	Jul	Aug	Sep	Oct	Nov	Dec	Jan	Feb	Mar	FYE	FYE	FYE	FYE	FYE
Conduct & Comptence Panel																													
Arts therapists	8	8	8	8	9	9	5	6	7	7	7	11	12	13	6	6	7	3	4	2	2	3	3	2	0	1	8	11	2
Biomedical scientists	9	9	10	12	12	13	15	16	14	18	17	12	15	16	16	13	14	11	11	11	12	12	13	14	7	9	7	12	14
Chiropodists & podiatrists	9	11	11	11	13	14	11	14	16	17	17	15	16	15	17	18	18	17	18	18	20	22	22	22	13	12	12	15	22
Clinical scientists	5	5	6	6	7	7	7	6	6	6	4	4	4	4	3	3	3	3	3	3	3	3	2	3	1	0	3	4	3
Dietitians	4	4	3	3	3	4	5	5	4	4	2	2	2	2	2	2	2	3	3	3	2	1	1	1	3	1	4	2	1
Occupational therapists	17	17	16	19	18	19	17	18	17	21	22	25	26	27	26	27	27	22	28	30	27	25	24	25	12	19	19	25	25
ODPs	19	20	19	18	19	16	16	15	16	20	19	15	19	22	25	25	23	22	20	17	18	18	20	19	8	9	18	15	19
Orthoptists	0	0	0	0	1	1	1	1	1	1	1	1	1	1	1	0	1	0	0	0	0	0	0	0	0	0	0	1	0
Paramedics	44	43	42	46	47	42	45	49	46	43	40	40	40	40	43	46	47	48	50	57	58	62	67	63	29	40	45	40	63
Physiotherapists	28	29	34	31	35	34	34	38	35	35	28	30	29	30	34	27	32	30	29	29	32	34	39	40	14	16	28	30	40
Practitioner psychologists*																0	10	7	7	9	11	13	14	15					15
Prosthetists & orthotists	0	0	0	0	0	0	0	1	1	1	1	1	1	1	1	1	1	1	1	2	2	2	1	2	4	0	0	1	2
Radiographers	24	22	20	19	26	24	24	24	18	17	14	13	11	14	16	16	17	22	24	25	23	23	20	17	7	14	23	13	17
SLTs	4	6	7	7	9	10	12	13	13	10	8	8	8	7	8	6	5	5	7	8	6	6	6	10	7	3	4	8	10
Total - Conduct & Comptence	171	174	176	180	199	193	192	206	194	200	180	177	184	192	198	190	207	194	205	214	216	224	232	233	105	124	171	177	233
Health Panel																													
Arts therapists	0	0	0	0	0	0	0	0	0	0	0	0	0	0	0	0	0	0	0	0	0	0	0	0	0	0	0	_	0
Biomedical scientists	0	0	0	1	1	1	1	2	2	2	2	1	1	1	1	1	1	1	0	0	0	0	0	0	2	1	0		0
Chiropodists & podiatrists	0	0	0	0	0	0	0	0	0	0	0	0	1	1	1	1	1	1	1	1	1 0	0	0	0		0	0	_	0
Clinical scientists Dietitians	0	0	0	0	0	0	0	0	0	0	0	0	0	0	0	0	0	0	0	0	0	0	0	0		0	0	_	0
Occupational therapists	1	1	1	1	1	1	1	1	1	1	1	1	1	0	0	0	0	1	1	1	1	2	2	3	0	2	0	_	3
ODPs	0	0	0	0	0	0	0	0	0	1	0	0	0	2	2	2	2	2	3	3	3	3	4	4	1	2	0	0	4
Orthoptists	1	1	1	1	1	1	0	0	0	0	0	0	0	0	0	0	0	0	0	0	0	0	0	0	0	0	1	0	0
Paramedics	0	0	0	0	0	0	0	0	0	0	0	0	0	0	1	1	1	1	0	0	0	0	0	0	0	1	0	0	0
Physiotherapists	0	0	0	0	0	0	1	1	1	1	1	1	1	1	1	1	1	1	2	2	2	1	1	1	2	0	0	1	1
Practitioner psychologists*																0	0	0	0	0	0	0	0	0					0
Prosthetists & orthotists	0	0	0	0	0	0	0	0	0	0	0	0	0	0	0	0	0	0	0	0	0	0	0	0	0	0	0	0	0
Radiographers	2	2	2	2	2	2	2	1	2	2	1	1	1	1	1	1	1	0	0	0	0	0	0	0	1	0	2	1	0
SLTs	1	1	1	1	1	1	1	1	1	1	1	1	1	1	1	1	1	1	1	1	1	0	0	0	0	0	1	1	0
Total - Health	5	5	5	6	6	6	6	6	7	8	6	5	6	7	8	8	8	8	8	8	8	6	7	8	8	6	4	5	8

Page 10b cont Cases Pending: Review Hearings April 2008 - March 2010

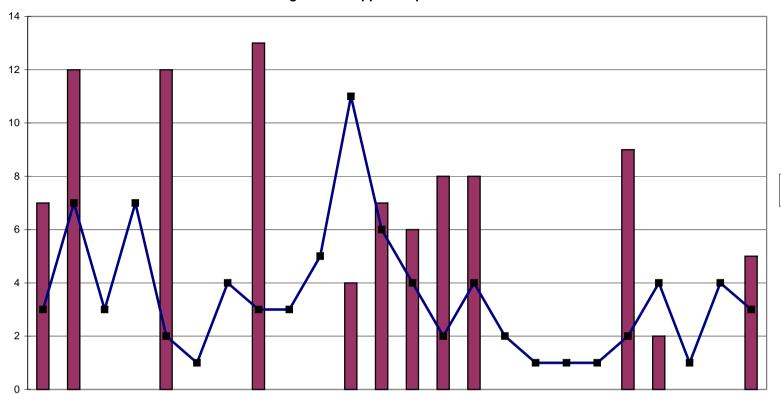
	2008									2009												2010			2005/6	2006/7	2007/8	2008/9	09/10
	Apr	May	Jun	Jul	Aug	Sep	Oct	Nov	Dec	Jan	Feb	Mar	Apr	May	Jun	Jul	Aug	Sep	Oct	Nov	Dec	Jan	Feb	Mar	FYE	FYE	FYE	FYE	FYE
Review Hearing																													
Arts therapists	0	0	0	0	0	0	0	0	0	0	0	0	0	0	0	0	0	0	0	0	0	0	0	0	0	0	0	0	0
Biomedical scientists	5	5	5	5	5	5	5	5	5	5	4	4	4	3	4	5	5	6	6	8	9	10	10	10	5	6	5	4	10
Chiropodists & podiatrists	5	5	4	4	4	4	3	3	3	4	4	5	5	6	6	5	5	5	5	5	5	4	4	4	3	5	5	5	4
Clinical scientists	2	2	2	2	2	2	2	2	2	2	2	2	2	2	2	2	2	2	2	1	1	1	1	1	1	2	2	2	1
Dietitians	2	2	3	3	3	3	3	3	3	3	3	3	3	3	3	3	3	3	2	1	1	1	1	1	2	4	2	3	1
Occupational therapists	20	21	19	19	18	19	19	19	19	17	17	16	16	15	16	17	16	17	16	16	16	16	15	16	5	10	20	16	16
ODPs	3	3	3	3	4	4	4	5	4	4	4	6	7	8	8	7	6	6	6	7	7	7	6	6	1	2	3	6	6
Orthoptists	0	0	0	0	0	0	0	0	0	0	0	0	0	0	0	0	0	0	1	1	1	1	1	1	0	0	0	0	1
Paramedics	15	15	14	13	14	14	10	10	12	12	12	12	13	11	11	11	9	11	13	12	13	14	12	12	4	9	15	12	12
Physiotherapists	30	30	29	29	29	26	27	25	28	29	28	27	27	27	24	27	26	25	25	26	24	25	26	26	18	23	30	27	26
Practitioner psychologists*																0	0	3	3	3	3	3	4	4					4
Prosthetists & orthotists	1	1	1	1	1	1	1	1	1	1	1	1	1	1	1	1	1	1	1	1	1	0	1	1	0	1	1	1	1
Radiographers	4	4	5	6	5	5	6	7	11	11	11	10	10	10	12	12	12	14	14	14	16	15	15	14	2	3	3	10	14
SLTs	5	5	5	5	5	6	5	5	5	5	6	4	4	4	4	4	4	4	5	5	6	7	6	6	3	4	4	4	6
Total - Review hearing	92	93	90	90	90	89	85	85	93	93	92	90	92	90	91	94	89	97	99	100	103	104	102	102	44	69	90	90	102

^{*} Practitioner psychologists section of register opened 1st July 2009

Registration Appeals April 2008 - March 2010

Fitness to Practise Department

Hearings held
Appeals received

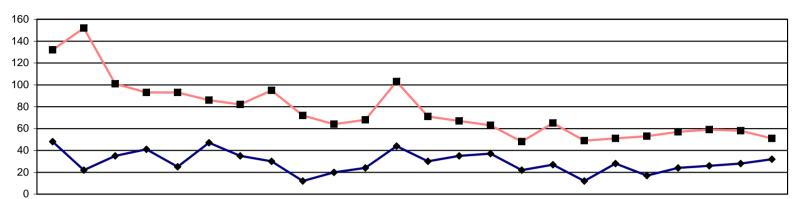


	2008									2009												2010		
	Apr	May	Jun	Jul	Aug	Sep	Oct	Nov	Dec	Jan	Feb	Mar	Apr	May	Jun	Jul	Aug	Sep	Oct	Nov	Dec	Jan	Feb	Mar
Appeals received	3	7	3	7	2	1	4	3	3	5	11	6	4	2	4	2	1	1	1	2	4	1	4	3
Reviewed	7	12	0	0	12	0	0	13	0	0	4	7	8	9	8	0	0	0	0	9	2	0	0	5
Hearings held	7	12	0	0	12	0	0	13	0	0	4	7	6	8	8	0	0	0	0	9	2	0	0	5
Adjourned/postponed	1	3	0	0	3	0	0	0	0	0	2	0	2	1	0	0	0	0	0	0	0	0	0	1
Withdrawn	0	1	0	0	0	1	0	0	0	0	0	0	0	0	0	0	0	0	0	0	0	0	1	0
Allowed	4	2	0	0	5	0	0	6	0	0	2	4	1	5	1	0	0	0	0	4	1	0	0	2
Dismissed	2	4	0	0	2	0	0	5	0	0	2	2	0	1	3	0	0	0	0	1	1	0	0	1
Substitute decision	0	0	0	0	0	0	0	0	0	0	0	0	0	0	1	0	0	0	0	2	0	0	0	0
Remit to ETC	0	2	0	0	2	0	0	2	0	0	0	1	5	2	3	0	0	0	0	2	0	0	0	1
Current active cases	20	20	23	24	19	19	23	13	16	21	28	29	22	16	7	9	11	12	13	6	8	9	12	11

- 1					
	2005/6	2006/7	2007/8	2008/9	09/10
	FYE	FYE	FYE	FYE	FYE
	91	104	41	55	29
	266	90	65	55	41
	266	90	65	55	38
	19	20	10	9	4
	13	16	15	2	1
	128	33	29	23	14
	88	29	31	17	7
	0	0	0	0	3
	31	6	4	7	13

Protection of Title April 2008 - March 2010

Fitness to Practise Department





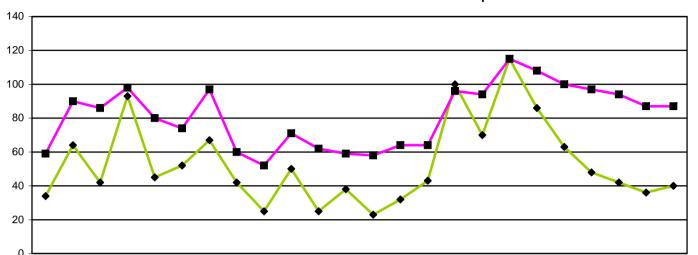
	2008									2009												2010		
	Apr	May	Jun	Jul	Aug	Sep	Oct	Nov	Dec	Jan	Feb	Mar	Apr	May	Jun	Jul	Aug	Sep	Oct	Nov	Dec	Jan	Feb	Mar
Public	10	1	4	15	9	4	0	2	2	2	1	6	0	1	13	3	2	2	4	1	1	2	1	2
Police	5	5	3	4	0	8	4	7	2	3	1	2	3	2	4	3	4	3	1	5	6	3	1	3
HPC	0	0	0	0	0	0	0	1	0	0	1	1	0	0	0	0	0	0	0	0	0	0	1	1
Anonymous	5	2	4	6	2	6	9	0	0	3	4	6	2	2	4	1	4	2	4	1	0	7	2	2
Professional	28	14	24	16	14	29	22	20	8	12	17	29	25	29	16	15	16	5	19	10	17	14	23	24
Total received	48	22	35	41	25	47	35	30	12	20	24	44	30	35	37	22	27	12	28	17	24	26	28	32
Visits	0	0	0	0	0	0	0	0	1	0	0	0	0	1	1	0	1	0	0	0	0	0	0	0
Open cases	132	152	101	93	93	86	82	95	72	64	68	103	71	67	63	48	65	49	51	53	57	59	58	51

2005/6	2006/7	2007/8	2008/9	09/10
FYE	FYE	FYE	FYE	FYE
53	21	42	56	32
31	38	27	44	38
10	10	6	3	2
50	78	38	47	31
225	137	103	233	213
369	284	216	383	316
			3	3

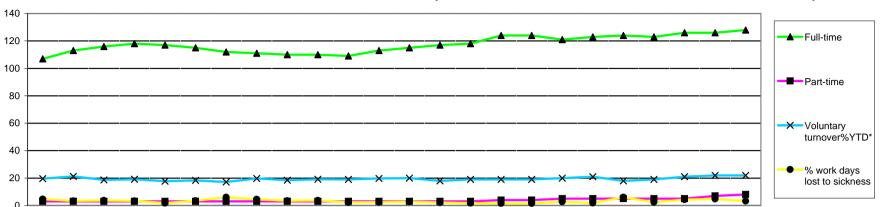
Health and Character Declarations April 2008 - March 2010

Fitness to Practise Department

Total received
Open cases



		2008									2009											:	2010			2005/6	2006/7	2007/8	2008/9	09/10
		Apr	May	Jun	Jul	Aug	Sep	Oct	Nov	Dec	Jan	Feb	Mar	Apr	May	Jun	Jul	Aug	Sep	Oct	Nov	Dec	Jan	Feb	Mar	FYE	FYE	FYE	FYE	FYE
	Renewal	4	14	9	8	2	0	4	2	0	0	0	0	0	1	11	9	14	54	30	21	11	2	1	0	36	27	81	43	154
Ved	Readmission	7	14	15	6	5	8	5	7	9	6	3	9	2	5	3	6	5	5	5	7	5	3	2	5	33	40	34	94	53
cei	Admission	7	12	8	46	25	30	42	15	10	27	10	16	10	10	15	60	37	36	33	20	21	19	8	13	165	150	158	248	282
Re	Self referral	16	24	10	33	13	14	16	18	6	17	12	13	11	16	14	25	14	20	18	15	11	18	25	22	54	86	158	192	209
	Total received	34	64	42	93	45	52	67	42	25	50	25	38	23	32	43	100	70	115	86	63	48	42	36	40	288	303	431	577	698
	Considered by																													
	panel	18	34	24	39	40	49	38	55	23	21	35	23	16	21	23	37	52	30	43	48	32	30	32	23	n/a	n/a	256	399	387
	Referred to FTP	0	15	2	2	1	5	4	2	3	1	4	2	2	2	5	6	6	1	8	10	4	4	7	6	n/a	n/a	37	41	61
	Admisison rejected Readmission	0	0	0	0	1	1	0	1	1	0	2	0	0	1	0	0	0	0	0	1	0	0	0	0	n/a	n/a	2	6	2
	rejected	0	0	0	1	0	1	0	1	3	0	1	1	0	3	0	0	0	0	0	1	0	2	1	0	n/a	n/a	3	8	7
	Renewal rejected	0	0	0	0	0	1	1	0	0	0	0	0	0	0	0	0	0	0	0	1	0	0	0	0	n/a	n/a	0	2	1
	Not referred to FTP	5	9	4	7	9	5	12	8	4	5	6	8	2	6	5	5	3	4	7	6	2	8	12	7	n/a	n/a	34	82	67
_	Admission accepted	10	4	7	25	26	31	19	36	11	10	18	7	10	7	12	24	37	22	24	18	21	11	12	7	n/a	n/a	150	204	205
red	Readmission																													
side	accepted	3	6	10	2	2	5	2	7	1	5	3	5	2	2	2	2	6	2	1	7	3	3	0	2	n/a	n/a	19	51	32
Son	Renewal accepted	0	0	1	2	1	0	0	0	0	0	1	0	0	0	1	0	0	1	3	4	0	2	0	1	n/a	n/a	1	5	12
	Closed before panel													6	6	16	28	10	15	11	4	5	14	11	17					143
	Open cases	59	90	86	98	80	74	97	60	52	71	62	59	58	64	64	96	94	115	108	100	97	94	87	87	n/a	n/a	75	75	87

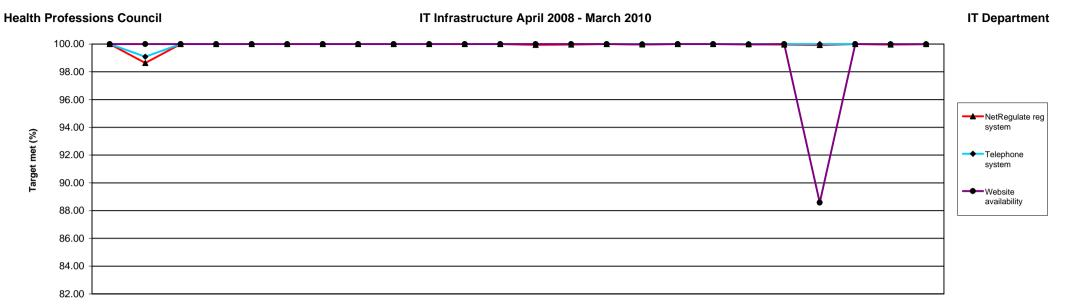


	2008									2009												2010			2005/6	2006/7	2007/8	2008/9	09/10
	Apr	May	Jun	Jul	Aug	Sep	Oct	Nov	Dec	Jan	Feb	Mar	Apr	May	Jun	Jul	Aug	Sep	Oct	Nov	Dec	Jan	Feb	Mar	FYE	FYE	FYE	FYE	FYE
EMPLOYEES																													
Budgeted employees	124	124	124	124	124	124	124	124	124	124	124	124	132	132	132	132	132	132	132	132	132	132	132	132				124	132
Total employees	110	116	119	121	120	118	115	114	113	113	112	116	118	120	121	128	128	126	128	129	128	131	133	136	78	79	107	116	136
Full-time	107	113	116	118	117	115	112	111	110	110	109	113	115	117	118	124	124	121	123	124	123	126	126	128	73	75	104	113	128
Part-time	3	3	3	3	3	3	3	3	3	3	3	3	3	3	3	4	4	5	5	5	5	5	7	8	5	4	3	3	8
FTE	109	115	118	120	119	117	114	113	112	112	111	112	117	119	120	126	126	124	126	127	126	129	131	134	76	77	106	115	134
Permanent	106	110	113	116	116	114	111	111	110	110	109	113	115	116	117	122	123	123	123	126	125	128	129	131	74	78	101	113	131
Starters (permanent)	6	7	4	3	0	0	1	0	4	1	5	5	4	5	1	5	2	1	3	3	2	5	4	2	6	46	42	36	37
Leavers (permanent)	3	3	1	1	2	2	1	6	0	1	1	1	1	1	2	0	3	2	3	2	2	3	2	1	3	20	17	22	22
Voluntary turnover%YTD*	20	21	19	19	18	18	17	20	18	19	19	20	20	18	19	19	19	20	21	18	19	21	22	22	*	30	26	19	20
Overall turnover% YTD*	19	20	18	20	18	19	18	21	21	21	21	22	20	18	19	19	19	20	21	18	19	21	22	22				20	20
Fixed-Term Contracts	4	6	8	5	4	4	4	4	3	3	3	4	4	4	4	6	5	3	4	3	3	3	3	5	4	1	5	4	5
Starters (fixed-term)	0	3	2	0	0	0	0	0	0	0	1	1	0	0	0	3	1	1	1	0	0	0	1	1		1	13	7	8
Leavers (fixed-term)	1	0	0	1	0	0	0	0	1	0	0	0	0	0	0	1	0	1	0	1	0	0	0	0		1	8	3	3
Agency days	199	253	69	27	44	58	59	66	75	75	112	112	77	33	34	30	55	118	200	147	154	95	187	255	95	2590	2742	1,149	1,385
% work days lost to sickness	5	3	4	3	2	3	6	5	4	4	2	2	3	2	2	1	2	3	2	6	2	4	5	3	*	4	3	4	3
Average sick-days YTD	9	8	8	8	7	7	7	8	8	8	7	7	7	7	7	6	6	6	6	6	6	7	7	7				8	7
Sick-days	88	67	76	71	36	70	119	88	68	71	46	48	65	50	46	44	40	79	53	163	59	113	128	103	846	795	777	847	943
O.H. Refs	2	1	2	1	4	3	2	3	1	3	4	1	1	0	0	1	1	1	0	2	0	0	1	3	0	18	19	27	10

^{*} Voluntary Turnover: This figure records voluntary resignations only and excludes leavers due to expiries of fixed term contracts, redundancies, dismissals, & compulsory retirements. Prior to April 2009 only expiries of fixed term contracts were excluded

^{*} Overall Turnover: this figure records turnover for all leavers, collected from April 2008 onwards

FTE:



	2008									2009												2010		
	Apr	May	Jun	Jul	Aug	Sep	Oct	Nov	Dec	Jan	Feb	Mar	Apr	May	Jun	Jul	Aug	Sep	Oct	Nov	Dec	Jan	Feb	Mar
NetRegulate reg system	100.00	98.64	100.00	100.00	100.00	100.00	100.00	100.00	100.00	100.00	100.00	100.00	99.94	99.96	100.00	99.98	100.00	100.00	99.99	99.97	99.93	100.00	99.97	100.00
Telephone system	100.00	99.09	100.00	100.00	100.00	100.00	100.00	100.00	100.00	100.00	100.00	100.00	100.00	100.00	100.00	100.00	100.00	100.00	100.00	100.00	100.00	100.00	100.00	100.00
Website availability	100.00	100.00	100.00	100.00	100.00	100.00	100.00	100.00	100.00	100.00	100.00	100.00	100.00	100.00	100.00	99.98	100.00	100.00	99.98	100.00	88.58	100.00	99.99	99.99

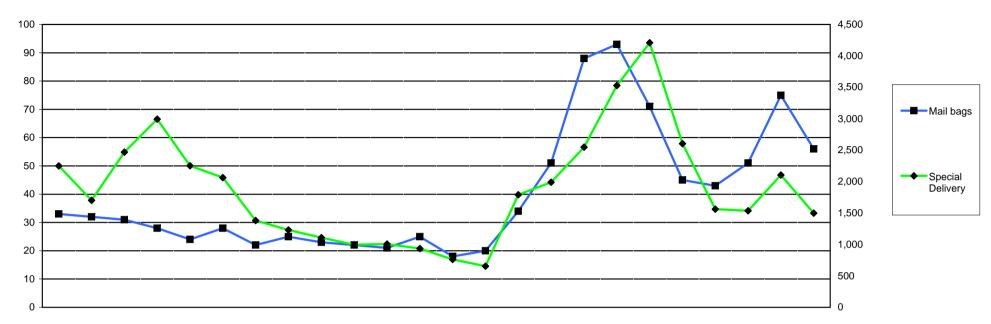
2005/6 FYE	2006/7 FYE	2007/8 FYE	2008/9 FYE	09/10 FYE
99.90	99.99	99.87	99.89	99.98
99.90	99.99	99,83	99.92	100.00
100.00	99.99	100.00	100.00	99.04

Performance targets	Uptime
Telephone system	98.45
NetRegulate reg system	97.85
Website availability	98.30



Mail Volume April 2008 - March 2010

Office Services

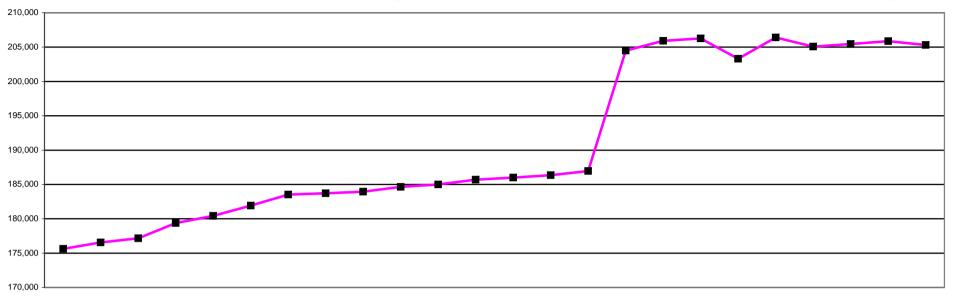


	2008									2009												2010		
	Apr	May	Jun	Jul	Aug	Sep	Oct	Nov	Dec	Jan	Feb	Mar	Apr	May	Jun	Jul	Aug	Sep	Oct	Nov	Dec	Jan	Feb	Mar
Mail bags	33	32	31	28	24	28	22	25	23	22	21	25	18	20	34	51	88	93	71	45	43	51	75	56
Special Delivery	2,250	1,701	2,468	2,994	2,252	2,063	1,380	1,230	1,108	997	1,006	934	762	656	1,791	1,989	2,547	3,530	4,209	2,604	1,561	1,536	2,104	1,498

	2005/6	2006/7	2007/8	2008/9	09/10
	FYE	FYE	FYE	FYE	FYE
6	654	341	429	314	645
3	13,641	10,469	19,076	20,383	24,787

HPC Number of Registrants by Profession April 2008 - March 2010

Registration Department



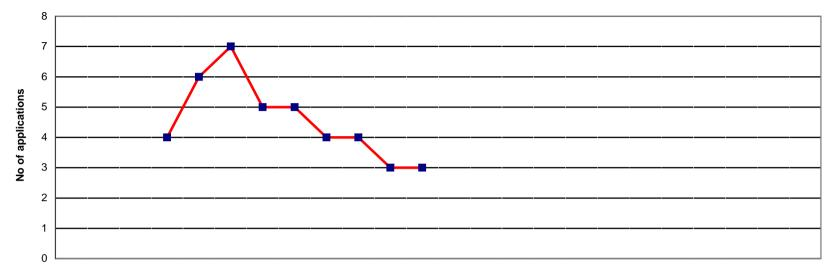
	2008									2009											- 2	2010			2006/7	2007/8	2008/9	09/10
	Apr	May	Jun	Jul	Aug	Sep	Oct	Nov	Dec	Jan	Feb	Mar	Apr	May	Jun	Jul	Aug	Sep	Oct	Nov	Dec	Jan	Feb	Mar	FYE	FYE	FYE	FYE
AS	2,523	2,239	2,316	2,386	2,403	2,448	2,480	2,491	2,514	2,543	2,560	2,576	2,592	2,602	2,621	2,636	2,659	2,690	2,718	2,740	2,755	2,768	2,779	2,785	2,332	2,509	2,576	2,785
BS	21,648	21,703	21,736	21,855	21,925	22,028	22,120	22,146	22,231	22,285	22,307	22,381	22,413	22,418	22,484	22,546	22,546	22,569	22,516	22,533	21,703	21,786	21,836	21,894	22,510	21,560	22,381	21,894
СН	12,948	12,879	12,850	12,111	12,302	12,441	12,519	12,518	12,533	12,554	12,568	12,581	12,595	12,596	12,609	12,723	12,812	12,837	12,875	12,894	12,899	12,876	12,885	12,897	12,657	13,055	12,581	12,897
cs	4,231	4,249	4,263	4,294	4,299	4,311	4,332	4,319	4,331	4,349	4,382	4,405	4,434	4,453	4,467	4,456	4,454	4,434	4,326	4,351	4,372	4,394	4,408	4,444	4,241	4,183	4,405	4,444
DT	6,634	6,636	6,139	6,390	6,428	6,500	6,582	6,591	6,614	6,629	6,651	6,700	6,722	6,735	6,777	6,920	6,995	7,035	7,097	7,122	7,126	7,137	7,146	7,160	6,267	6,663	6,700	7,160
ОТ	28,219	28,291	28,410	28,859	29,073	29,331	29,701	29,766	29,878	29,955	30,045	30,122	30,166	30,245	30,321	30,567	30,914	30,954	27,524	29,805	30,016	30,127	30,205	30,351	28,756	28,107	30,122	30,351
ODP	9,462	9,487	9,492	9,535	9,459	9,650	9,772	9,768	9,441	9,521	9,551	9,587	9,633	9,636	9,645	9,665	9,687	9,791	9,938	9,969	10,012	10,048	10,063	10,085	8,801	9,458	9,587	10,085
OR	1,239	1,242	1,249	1,266	1,268	1,278	1,276	1,278	1,280	1,280	1,280	1,278	1,276	1,275	1,270	1,277	1,283	1,237	1,250	1,257	1,263	1,263	1,262	1,260	1,291	1,239	1,278	1,260
PA	13,878	14,010	14,106	14,224	14,315	14,423	14,562	14,589	14,713	14,874	14,904	15,019	15,075	15,154	15,186	15,281	15,338	15,072	15,300	15,444	15,537	15,589	15,683	15,766	13,183	13,703	15,019	15,766
PH	38,758	39,644	40,122	41,134	41,430	41,730	42,095	42,164	42,279	42,437	42,534	42,676	42,669	42,840	42,997	43,700	44,176	44,387	44,551	44,690	44,777	44,734	44,791	44,651	40,587	42,490	42,676	44,651
PYL*																15,536	15,553	15,600	15,794	16,071	15,038	15,244	15,379	15,583			,	15,583
РО	838	839	839	842	842	842	869	867	872	874	877	877	877	874	876	873	872	870	846	854	860	865	867	869	855	832	877	869
RA	23,816	23,884	24,182	24,806	24,907	25,053	25,173	25,174	25,198	25,229	25,222	25,318	25,357	25,338	25,494	26,001	26,217	26,323	26,466	26,471	26,465	26,319	26,260	25,195	24,278	23,541	25,318	25,195
SL	11,426	11,445	11,468	11,669	11,776	11,877	12,038	12,050	12,052	12,107	12,127	12,169	12,195	12,186	12,203	12,304	12,403	12,458	12,099	12,216	12,258	12,298	12,315	12,371	11,472	11,375	12,169	12,371
Total	175,620 1	176,548	177,172	179,371	180,427	181,912	183,519	183,721	183,936	184,637	185,008	185,689	186,004	186,352	86,950	204,485	205,909	206,257	203,300	206,417	205,081	205,448	205,879	205,311	177,230	178,715	185,689	205,311

NOTE: Information captured last day of each calendar month

^{*} Practitioner psychologists section of register opened 1st July 2009

Health Professions Council Status of grandparent applications at end of each month April 2008 - March 2010

Registration Department



	2009									2010												2011			09/10
	Apr	May	Jun	Jul*	Aug	Sep	Oct	Nov	Dec	Jan	Feb	Mar	Apr	May	Jun	Jul	Aug	Sep	Oct	Nov	Dec	Jan	Feb	Mar	FYE
Minimum info				3	4	4	3	3	3	3	3	3													3
At scrutiny				1	2	3	2	2	1	1	0	0													1
Pending reg fee				0	0	0	0	0	0	0	0	0													0
Total				4	6	7	5	5	4	4	3	3													5
	-																								AVERAGE

 $\label{eq:NOTE:normation} \mbox{NOTE: Information covers grandparenting applications status progress only}$

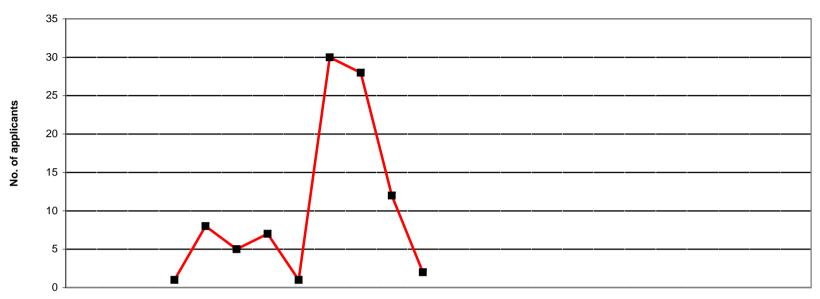
Represents the current workload within the grandparenting section as at the end of the month

NB the practitioner psychologists section of register opened 1st July 2009



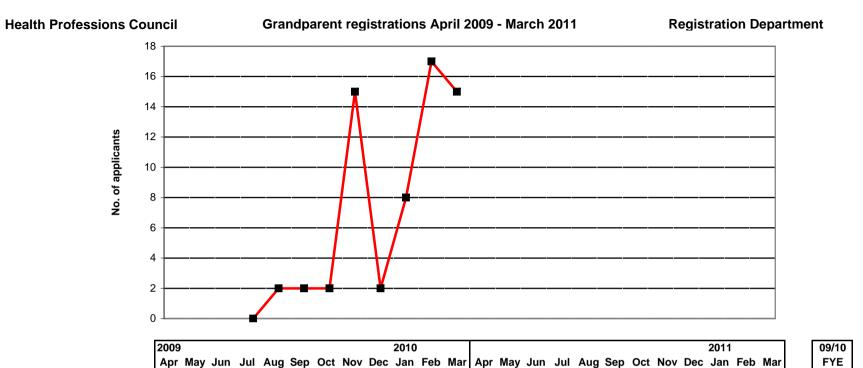
New Grandparent Applications Received April 2009 - March 2011

Registration Department



	2009									2010												2011			09/10
	Apr	May	Jun	Jul	Aug	Sep	Oct	Nov	Dec	Jan	Feb	Mar	Apr	May	Jun	Jul	Aug	Sep	Oct	Nov	Dec	Jan	Feb	Mar	FYE
Practitioner psychologists *				1	8	5	7	1	30	28	12	2													94
Total				1	8	5	7	1	30	28	12	2													94

^{*} Practitioner psychologists section of register opened 1st July 2009



8 17 15

2 8 17 15

2 15

0 2 2 2 15

Practitioner psychologists *

Total

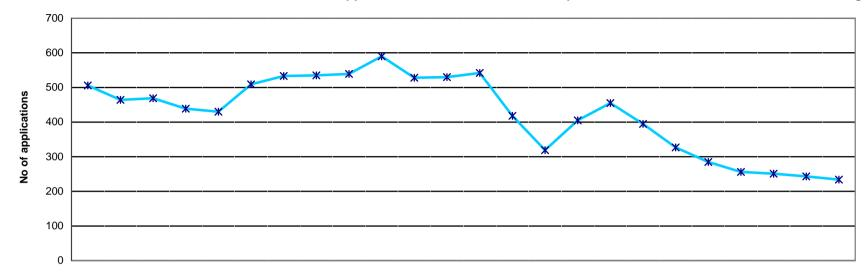
63

63

^{*} Practitioner psychologists section of register opened 1st July 2009

Health Professions Council Status of international applications at end of each month April 2008 - March 2010

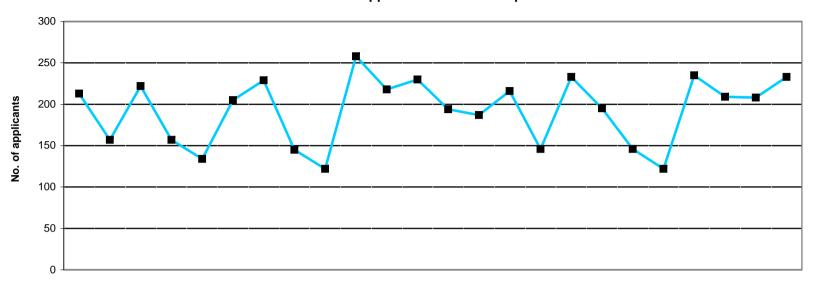
Registration Department



	2008									2009												2010			2005/6	2006/7	2007/8	2008/9	09/10
	Apr	May	Jun	Jul	Aug	Sep	Oct	Nov	Dec	Jan	Feb	Mar	Apr	May	Jun	Jul	Aug	Sep	Oct	Nov	Dec	Jan	Feb	Mar	FYE	FYE	FYE	FYE	FYE
Minimum info	29	36	35	41	41	31	44	45	49	67	68	69	71	72	71	89	83	85	85	84	85	86	86	85	1,588	353	6	46	82
At scrutiny	356	306	306	274	271	330	333	330	329	334	320	350	308	232	174	208	272	202	160	148	140	126	123	116	909	816	458	320	184
Pending reg fee	121	122	128	124	118	148	156	160	161	189	140	111	163	114	74	108	100	108	82	53	31	39	34	33	411	329	178	140	78
Total	506	464	469	439	430	509	533	535	539	590	528	530	542	418	319	405	455	395	327	285	256	251	243	234	2,908	1,498	642	506	344
	•																							-		A'	VERAG	βE	

NOTE: Information covers international applications status progress only

Represents the current workload within the International Department as at the end of the month



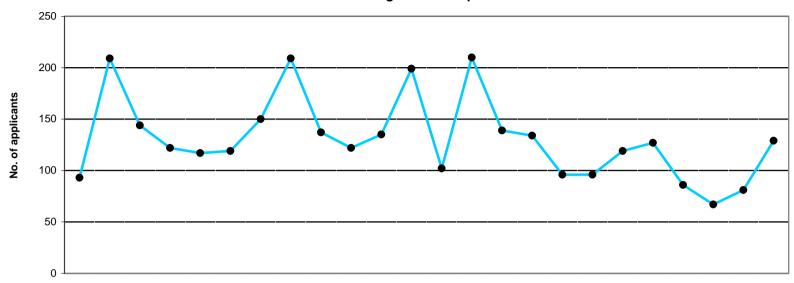
	2008								:	2009												2010			2005/6	2006/7	2007/8	2008/9	09/10
	Apr	May	Jun	Jul	Aug	Sep	Oct	Nov	Dec	Jan	Feb	Mar	Apr	May	Jun	Jul	Aug	Sep	Oct	Nov	Dec	Jan	Feb	Mar	FYE	FYE	FYE	FYE	FYE
Arts Therapists	4	0	0	3	2	2	0	2	0	0	2	1	1	1	1	0	0	0	2	0	2	1	0	4	14	15	14	16	12
Bio. Scientists	22	19	34	28	19	30	27	4	28	35	32	29	27	22	28	19	25	35	22	9	29	18	25	31	756	496	323	307	290
Chirops/ Pods	2	4	3	4	1	2	1	0	0	1	3	2	1	1	4	4	3	5	0	1	4	7	1	3	40	51	41	23	34
CI Scientists	7	6	5	7	2	3	4	1	2	8	0	5	5	6	5	5	4	5	4	4	5	8	6	4	65	62	59	50	61
Dietitians	10	6	18	9	8	12	9	9	3	19	19	10	20	17	14	12	13	7	5	7	10	10	9	13	192	149	119	132	137
OTs	29	25	28	12	23	31	45	47	28	53	37	46	30	27	24	19	44	33	19	21	40	30	29	24	774	464	330	404	340
ODPs	0	2	0	1	0	2	2	0	0	0	0	1	3	0	1	1	2	0	0	0	0	1	1	1	29	25	6	8	10
Orthoptists	2	0	0	0	0	0	0	0	0	0	1	0	0	1	0	0	0	0	0	0	0	0	0	0	5	7	5	3	1
Paramedics	3	0	4	1	3	4	8	0	1	8	9	5	2	6	7	2	3	2	3	4	3	4	8	6	17	39	23	46	50
Physiotherapists	85	52	73	62	53	86	73	47	28	76	70	69	69	71	74	48	83	50	46	35	63	73	59	74	1,665	1,131	791	774	745
Pract Psychs																2	11	13	13	16	28	22	21	30					156
Prosth/Orthotists	1	1	0	0	1	0	3	0	0	1	2	0	0	1	1	0	0	0	0	0	0	0	1	0	10	9	6	9	3
Radiographers	34	32	49	21	19	25	34	19	25	33	25	48	25	25	37	29	26	26	23	20	28	23	26	24	810	903	444	364	312
SLTs	14	10	8	9	3	8	23	16	7	24	18	14	11	9	20	5	19	19	9	5	23	12	22	19	249	153	139	154	173
Total	213	157	222	157	134	205	229	145	122	258	218	230	194	187	216	146	233	195	146	122	235	209	208	233	4,626	3,504	2,300	2,290	2,324

All received applications, including those that may subsequently be returned, rejected or withdrawn.

^{*} Practitioner psychologists section of register opened 1st July 2009

International Registrations April 2008 - March 2010

Registration Department



2008									2009												2010		
Apr	May	Jun	Jul	Aug	Sep	Oct	Nov	Dec	Jan	Feb	Mar	Apr	May	Jun	Jul	Aug	Sep	Oct	Nov	Dec	Jan	Feb	Mar
0	0	2	0	0	1	2	0	0	0	0	1	0	0	0	0	0	1	1	0	0	1	1	0
19	16	15	17	21	22	16	22	16	28	14	30	8	18	20	14	11	12	14	9	30	5	6	15
1	0	3	4	5	1	4	3	1	2	3	1	1	4	3	1	0	1	3	4	0	1	1	3
1	4	2	1	6	1	4	2	2	0	3	1	0	0	2	0	6	2	1	0	0	2	2	0
2	1	2	17	7	9	16	7	3	3	14	16	7	6	5	16	9	5	4	6	2	5	9	6
23	28	17	24	19	8	8	41	24	28	28	35	32	29	14	32	16	9	9	42	18	21	17	16
0	1	0	0	0	0	0	1	0	0	0	0	0	2	1	0	0	1	0	1	0	0	0	0
0	0	1	0	0	0	1	0	0	0	0	1	0	0	0	0	0	0	0	0	0	0	0	0
0	0	2	1	1	1	0	5	5	1	3	3	2	1	6	0	0	10	0	1	1	2	0	2
8	134	61	31	32	45	51	74	51	28	50	43	12	113	46	39	38	37	43	34	20	14	29	35
															0	1	0	5	5	5	5	8	8
0	0	0	1	0	0	0	1	0	0	0	1	0	0	1	0	0	0	0	0	0	0	0	0
31	15	33	22	19	26	33	42	29	25	7	54	31	28	26	21	11	16	16	12	6	6	4	29
8	10	6	4	7	5	15	11	6	7	13	13	9	9	15	11	4	2	23	13	4	5	4	15
93	209	144	122	117	119	150	209	137	122	135	199	102	210	139	134	96	96	119	127	86	67	81	129
	Apr 0 19 1 1 2 23 0 0 8 0 31 8	Apr May 0 0 19 16 1 0 2 1 23 28 0 1 0 0 8 134 0 0 31 15 8 10	Apr May Jun 0 0 2 19 16 15 1 0 3 1 4 2 2 1 2 23 28 17 0 1 0 0 0 1 0 0 2 8 134 61 0 0 0 31 15 33 8 10 6	Apr May Jun Jul 0 0 2 0 19 16 15 17 1 0 3 4 1 4 2 1 2 1 2 17 23 28 17 24 0 1 0 0 0 0 1 0 0 0 2 1 8 134 61 31 0 0 0 1 31 15 33 22 8 10 6 4	Apr May Jun Jul Aug 0 0 2 0 0 19 16 15 17 21 1 0 3 4 5 1 4 2 1 6 2 1 2 17 7 23 28 17 24 19 0 1 0 0 0 0 0 1 0 0 0 0 2 1 1 8 134 61 31 32 0 0 0 1 0 31 15 33 22 19 8 10 6 4 7	Apr May Jun Jul Aug Sep 0 0 2 0 0 1 19 16 15 17 21 22 1 0 3 4 5 1 1 4 2 1 6 1 2 1 2 17 7 9 23 28 17 24 19 8 0 1 0 0 0 0 0 0 1 0 0 0 0 0 2 1 1 1 8 134 61 31 32 45 0 0 0 1 0 0 31 15 33 22 19 26 8 10 6 4 7 5	Apr May Jun Jul Aug Sep Oct 0 0 2 0 0 1 2 19 16 15 17 21 22 16 1 0 3 4 5 1 4 1 4 2 1 6 1 4 2 1 2 17 7 9 16 23 28 17 24 19 8 8 0 1 0 0 0 0 0 0 0 1 0 0 0 0 1 0 0 2 1 1 1 0 0 8 134 61 31 32 45 51	Apr May Jun Jul Aug Sep Oct Nov 0 0 2 0 0 1 2 0 19 16 15 17 21 22 16 22 1 0 3 4 5 1 4 3 1 4 2 1 6 1 4 2 2 1 2 17 7 9 16 7 23 28 17 24 19 8 8 41 0 1 0 0 0 0 1 0 0 0 1 0 0 0 1 0 5 8 134 61 31 32 45 51 74 0 0 0 1 0 0 0 1 1 1 0 0 0	Apr May Jun Jul Aug Sep Oct Nov Dec 0 0 2 0 0 1 2 0 0 19 16 15 17 21 22 16 22 16 1 0 3 4 5 1 4 3 1 1 4 2 1 6 1 4 2 2 2 1 2 17 7 9 16 7 3 23 28 17 24 19 8 8 41 24 0 1 0 0 0 0 1 0 0 0 0 1 0 0 0 1 0 0 0 0 2 1 1 1 0 5 5 8 134 61 31 32	Apr May Jun Jul Aug Sep Oct Nov Dec Jan 0 0 2 0 0 1 2 0 0 0 19 16 15 17 21 22 16 22 16 28 1 0 3 4 5 1 4 3 1 2 1 4 2 1 6 1 4 2 2 0 2 1 2 17 7 9 16 7 3 3 23 28 17 24 19 8 8 41 24 28 0 1 0 0 0 0 1 0 0 0 0 0 1 0 0 1 0 0 0 0 0 0 0 0 0 0 0	Apr May Jun Jul Aug Sep Oct Nov Dec Jan Feb 0 0 2 0 0 1 2 0 0 0 0 19 16 15 17 21 22 16 22 16 28 14 1 0 3 4 5 1 4 3 1 2 3 1 4 2 1 6 1 4 2 2 0 3 2 1 2 17 7 9 16 7 3 3 14 23 28 17 24 19 8 8 41 24 28 28 0 1 0 0 0 0 1 0 0 0 0 0 1 1 1 0 0 5 5 1<	Apr May Jun Jul Aug Sep Oct Nov Dec Jan Feb Mar 0 0 2 0 0 1 2 0 0 0 0 1 19 16 15 17 21 22 16 22 16 28 14 30 1 0 3 4 5 1 4 3 1 2 3 1 1 4 2 1 6 1 4 2 2 0 3 1 16 2 1 2 17 7 9 16 7 3 3 14 16 23 28 17 24 19 8 8 41 24 28 28 35 0 1 0 0 0 0 1 0 0 0 0 0	Apr May Jun Jul Aug Sep Oct Nov Dec Jan Feb Mar Apr 0 0 2 0 0 1 2 0 0 0 0 1 0 19 16 15 17 21 22 16 22 16 28 14 30 8 1 0 3 4 5 1 4 3 1 2 3 1 1 1 4 2 1 6 1 4 2 2 0 3 1 0 2 1 2 17 7 9 16 7 3 3 14 16 7 23 28 17 24 19 8 8 41 24 28 28 35 32 0 1 0 0 0 0	Apr May Jun Jul Aug Sep Oct Nov Dec Jan Feb Mar Apr May 0 0 2 0 0 1 2 0 0 0 0 1 0 0 19 16 15 17 21 22 16 22 16 28 14 30 8 18 1 0 3 4 5 1 4 3 1 2 3 1 1 4 1 4 2 1 6 1 4 2 2 0 3 1 0 0 2 1 2 17 7 9 16 7 3 3 14 16 7 6 23 28 17 24 19 8 8 41 24 28 28 35 32 29	Apr May Jun Jun Aug Sep Oct Nov Dec Jun Feb Mar Apr May Jun 0 0 2 0 0 1 2 0 0 0 1 0 0 0 19 16 15 17 21 22 16 22 16 28 14 30 8 18 20 1 0 3 4 5 1 4 3 1 2 3 1 1 4 3 1 4 2 1 6 1 4 2 2 0 3 1 0 0 2 2 1 2 17 7 9 16 7 3 3 14 16 7 6 5 23 28 17 24 19 8 8 41 24	Apr May Jun Aug Sep Oct Nov Dec Jan Feb Mar Apr May Jun Jul 0 0 2 0 0 1 2 0 0 0 0 1 0 <t< th=""><th>Apr May Jun Jul Sep Oct Nov Dec Jun Feb Mar Apr May Jun Jul Aug 0 0 2 0 0 1 2 0 0 0 1 0</th><th>Apr May Jun Jul Aug Sep Oct Nov Dec Jan Feb Mar Apr May Jun Jul Aug Sep 0 0 2 0 0 1 2 0 0 0 1 0 0 0 0 0 1 19 16 15 17 21 22 16 22 16 28 14 30 8 18 20 14 11 12 1 0 3 4 5 1 4 3 1 2 3 1 1 4 3 1 0 0 2 0 6 2 2 1 2 17 7 9 16 7 3 3 14 16 7 6 5 16 9 5 23 28 17 24 19 8<!--</th--><th>Apr May Jun Jun Aug Sep Oct Nov Dec Jan Feb Mar Apr May Jun Jul Aug Sep Oct 0</th><th>Apr May Jun Jul Aug Sep Oct Nov Dec Jan Feb Mar Apr May Jul Aug Sep Oct Nov 0 0 2 0 0 1 2 0</th><th>Apr May Jul Aug Sep Oct Nov Dec Jul Feb Mar Apr May Jul Aug Sep Oct Nov Dec 0 0 2 0 0 1 2 16 22 16 22 16 28 14 30 8 18 20 14 11 12 14 9 30 1 0 3 4 5 1 4 3 1 2 3 1 1 4 3 1 2 3 1 1 4 3 1 1 4 3 1 1 4 3 1 1 4 3 1 1 4 3 1 1 4 3 1 1 4 3 1 1 4 3 1 4 6 2 1 1 0 0 0</th><th>Apr May Jul Aug Sep Oct Nov Dec Jan Feb May Jun Jul Aug Sep Oct Nov Dec Jan 0 0 2 0 0 1 2 0</th><th>Apr May Jun Jul Aug Sep Oct Nov Dec Jun Apr Apr Jun Jun Aug Sep Oct Nov Dec Jan Feb 0 0 2 0 0 1 2 0 0 0 0 0 0 0 1 1 0 0 1 1 0 0 1 1 0 0 1 1 0 0 1 0 0 0 1 1 1 1 1 1 0 0 1 1 0 0 1 1 0 0 1 1</th></th></t<>	Apr May Jun Jul Sep Oct Nov Dec Jun Feb Mar Apr May Jun Jul Aug 0 0 2 0 0 1 2 0 0 0 1 0	Apr May Jun Jul Aug Sep Oct Nov Dec Jan Feb Mar Apr May Jun Jul Aug Sep 0 0 2 0 0 1 2 0 0 0 1 0 0 0 0 0 1 19 16 15 17 21 22 16 22 16 28 14 30 8 18 20 14 11 12 1 0 3 4 5 1 4 3 1 2 3 1 1 4 3 1 0 0 2 0 6 2 2 1 2 17 7 9 16 7 3 3 14 16 7 6 5 16 9 5 23 28 17 24 19 8 </th <th>Apr May Jun Jun Aug Sep Oct Nov Dec Jan Feb Mar Apr May Jun Jul Aug Sep Oct 0</th> <th>Apr May Jun Jul Aug Sep Oct Nov Dec Jan Feb Mar Apr May Jul Aug Sep Oct Nov 0 0 2 0 0 1 2 0</th> <th>Apr May Jul Aug Sep Oct Nov Dec Jul Feb Mar Apr May Jul Aug Sep Oct Nov Dec 0 0 2 0 0 1 2 16 22 16 22 16 28 14 30 8 18 20 14 11 12 14 9 30 1 0 3 4 5 1 4 3 1 2 3 1 1 4 3 1 2 3 1 1 4 3 1 1 4 3 1 1 4 3 1 1 4 3 1 1 4 3 1 1 4 3 1 1 4 3 1 1 4 3 1 4 6 2 1 1 0 0 0</th> <th>Apr May Jul Aug Sep Oct Nov Dec Jan Feb May Jun Jul Aug Sep Oct Nov Dec Jan 0 0 2 0 0 1 2 0</th> <th>Apr May Jun Jul Aug Sep Oct Nov Dec Jun Apr Apr Jun Jun Aug Sep Oct Nov Dec Jan Feb 0 0 2 0 0 1 2 0 0 0 0 0 0 0 1 1 0 0 1 1 0 0 1 1 0 0 1 1 0 0 1 0 0 0 1 1 1 1 1 1 0 0 1 1 0 0 1 1 0 0 1 1</th>	Apr May Jun Jun Aug Sep Oct Nov Dec Jan Feb Mar Apr May Jun Jul Aug Sep Oct 0	Apr May Jun Jul Aug Sep Oct Nov Dec Jan Feb Mar Apr May Jul Aug Sep Oct Nov 0 0 2 0 0 1 2 0	Apr May Jul Aug Sep Oct Nov Dec Jul Feb Mar Apr May Jul Aug Sep Oct Nov Dec 0 0 2 0 0 1 2 16 22 16 22 16 28 14 30 8 18 20 14 11 12 14 9 30 1 0 3 4 5 1 4 3 1 2 3 1 1 4 3 1 2 3 1 1 4 3 1 1 4 3 1 1 4 3 1 1 4 3 1 1 4 3 1 1 4 3 1 1 4 3 1 1 4 3 1 4 6 2 1 1 0 0 0	Apr May Jul Aug Sep Oct Nov Dec Jan Feb May Jun Jul Aug Sep Oct Nov Dec Jan 0 0 2 0 0 1 2 0	Apr May Jun Jul Aug Sep Oct Nov Dec Jun Apr Apr Jun Jun Aug Sep Oct Nov Dec Jan Feb 0 0 2 0 0 1 2 0 0 0 0 0 0 0 1 1 0 0 1 1 0 0 1 1 0 0 1 1 0 0 1 0 0 0 1 1 1 1 1 1 0 0 1 1 0 0 1 1 0 0 1 1

2005/6 FYE	2006/7 FYE	2007/8 FYE	2008/9 FYE	09/10 FYE
3	6	8	6	4
417	439	231	236	162
26	35	30	28	22
25	37	39	27	15
93	138	94	97	80
615	509	302	283	255
6	7	5	2	5
3	3	4	3	0
6	16	14	22	25
1,193	985	567	608	460
				37
6	4	6	3	1
496	820	428	336	206
218	173	134	105	114
3,107	3,172	1,862	1,756	1,386

^{*} Practitioner psychologists section of register opened 1st July 2009

Status of UK applications at end of each month April 2008 - March 2010

Registration Department

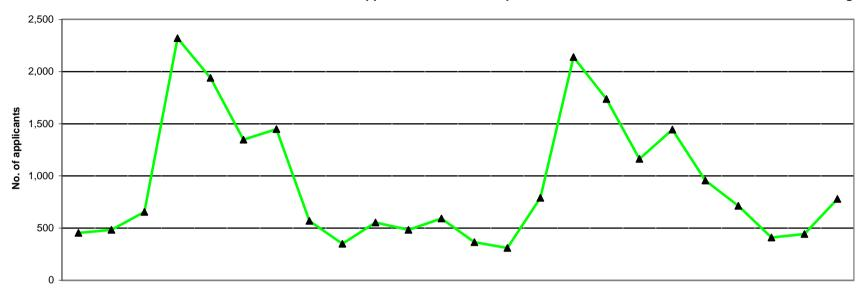


	2008									2009												2010		
	Apr	May	Jun	Jul	Aug	Sep	Oct	Nov	Dec	Jan	Feb	Mar	Apr	May	Jun	Jul	Aug	Sep	Oct	Nov	Dec	Jan	Feb	Mar
Minimum info	379	401	666	938	871	731	649	635	635	623	558	493	471	152	70	475	487	202	156	145	145	144	141	139
At scrutiny	18	29	52	40	62	38	25	22	22	19	22	24	17	35	15	50	2	1	1	1	1	1	1	1
Pending reg fee	3	2	2	2	1	3	1	1	1	2	2	2	4	1	1	1	2	2	1	1	1	1	1	1
Total	400	432	720	980	934	772	675	658	658	644	582	519	492	188	86	526	491	205	158	147	147	146	143	141

2005/6	2006/7	2007/8	2008/9	09/10
FYE	FYE	FYE	FYE	FYE
477	279	302	632	227
33	84	51	31	11
2	28	6	2	1
512	391	359	665	239
	Α	VERAC	E .	

NOTE: Information covers UK applications only


Represents the current workload within the UK section as at the end of the month



																											I		
	2008									2009											:	2010			2005/6	2006/7	2007/8	2008/9	09/10
	Apr	May	Jun	Jul	Aug	Sep	Oct	Nov	Dec	Jan	Feb	Mar	Apr	May	Jun	Jul	Aug	Sep	Oct	Nov	Dec	Jan	Feb	Mar	FYE	FYE	FYE	FYE	FYE
Arts therapists	24	14	8	20	26	31	29	13	16	27	15	12	22	14	23	22	35	24	26	23	14	10	6	15	234	184	170	235	234
Bio. scientists	50	57	42	66	117	110	121	71	47	63	27	65	45	44	45	93	106	85	94	88	78	56	46	51	912	690	689	836	831
Chirops/pods	37	27	20	25	19	15	22	16	14	27	32	28	33	4	32	144	89	39	28	19	8	6	10	17	155	145	167	282	429
CI Scientists	5	1	36	153	111	55	57	13	6	13	10	9	6	22	20	12	18	13	16	16	19	19	18	39	399	341	415	469	218
Dietitians	31	13	65	115	52	28	69	14	11	8	12	34	16	8	54	151	60	36	51	13	15	6	2	32	367	331	359	452	444
OTs	72	65	3	297	380	302	317	105	59	62	107	104	55	41	90	318	356	243	231	145	73	46	54	111	1,544	1,327	1,321	1,873	1,763
ODPs	39	21	7	35	92	179	117	26	31	47	22	20	34	16	9	16	61	120	121	37	35	19	12	28	754	668	804	636	508
Orthoptists	0	2	53	24	8	5	8	2	1	2	1	0	0	0	1	12	11	6	9	4	3	0	0	0	34	41	41	106	46
Paramedics	88	193	109	108	150	119	171	137	72	163	92	115	64	89	87	110	83	84	202	120	78	50	91	100	1,247	807	931	1,517	1,158
Physiotherapists	62	58	135	748	534	268	265	99	56	97	92	117	50	35	189	670	469	200	204	80	76	57	64	127	2,051	2,120	2,276	2,531	2,221
Pract Psychs*																15,564	68	92	250	317	256	98	111	160					16,916
Prosth/orthotists	0	3	5	0	0	1	26	6	3	1	5	1	1	1	1	1	3	1	12	8	3	4	1	1	46	32	35	51	37
Radiographers	25	9	155	618	249	104	108	18	10	21	32	28	11	26	212	480	217	98	100	24	17	8	7	51	1,008	1,051	1,108	1,377	1,251
SLTs	21	21	18	111	202	130	139	49	24	23	36	60	28	10	27	111	162	122	100	62	38	31	21	47	746	582	655	834	759
Total	454	484	656	2,320	1,940	1,347	1,449	569	350	554	483	593	365	310	790	2,140	1,738	1,163	1,444	956	713	410	443	779	9,497	8,319	8,971	11,199	26,815

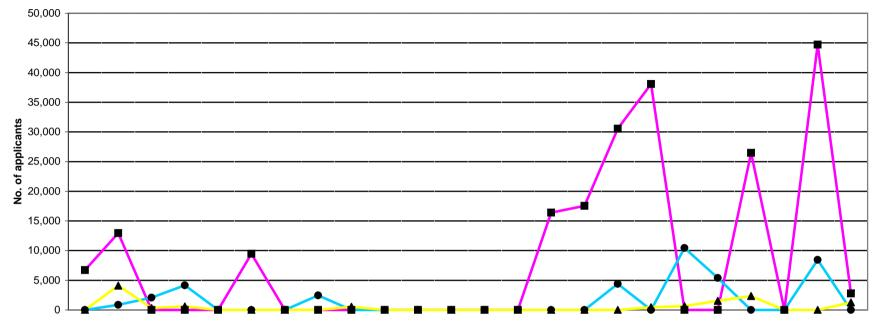
^{*} Practitioner psychologists section of register opened 1st July 2009 number in July represents transfer from BPS register

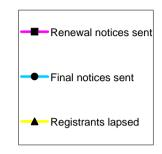
March 2010 figures for May Council Page 25



Renewal Information April 2008 - March 2010

Registration Department





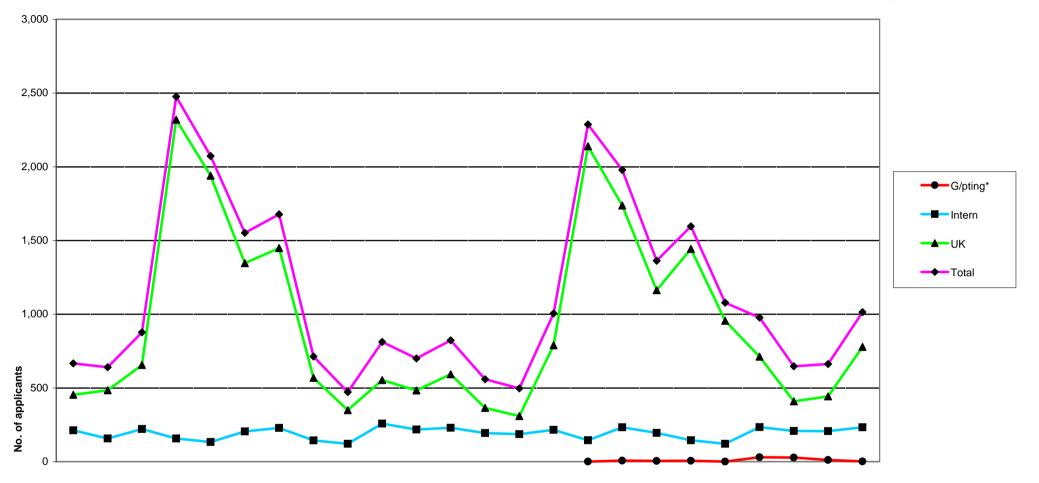
	2008									2009												2010		
	Apr	May	Jun	Jul	Aug	Sep	Oct	Nov	Dec	Jan	Feb	Mar	Apr	May	Jun	Jul	Aug	Sep	Oct	Nov	Dec	Jan	Feb	Mar
Renewal notices sent	6,718	12,956	0	0	0	9,464	0	0	0	0	0	0	0	0	16,409	17,552	30,548	38,086	0	0	26,481	0	44,714	2,780
Final notices sent	0	860	2,070	4,157	0	0	0	2,459	0	0	0	0	0	0	0	0	4,391	0	10,456	5,396	0	0	8,440	0
Total	6,718	13,816	2,070	4,157	0	9,464	0	2,459	0	0	0	0	0	0	16,409	17,552	34,939	38,086	10,456	5,396	26,481	0	53,154	2,780
Registrants lapsed	0	4,101	325	583	0	0	0	0	541	0	0	0	0	0	0	0	0	462	645	1,534	2,355	0	0	1,263

2005/6 FYE	2006/7 FYE	2007/8 FYE	2008/9 FYE	09/10 FYE
142,363	27,711	153,982	29,138	176,570
36,261	25,909	50,531	9,546	28,683
178,624	53,620	204,513	38,684	205,253

8,885

9,448

5,550

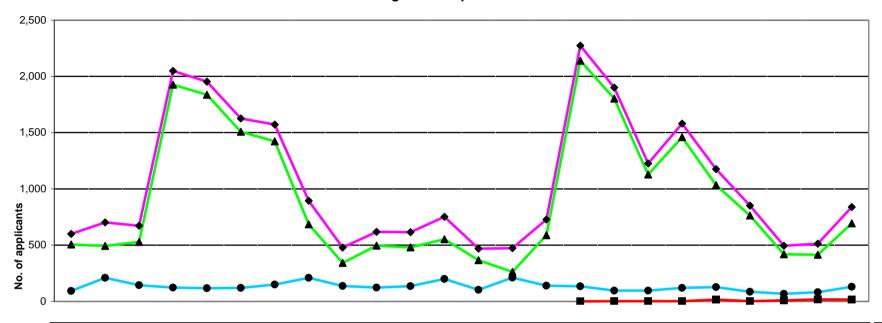



Apps	2008									2009												2010		
Received	Apr	May	Jun	Jul	Aug	Sep	Oct	Nov	Dec	Jan	Feb	Mar	Apr	May	Jun	Jul *	Aug	Sep	Oct	Nov	Dec	Jan	Feb	Mar
G/pting*																1	8	5	7	1	30	28	12	2
Intern	213	157	222	157	134	205	229	145	122	258	218	230	194	187	216	146	233	195	146	122	235	209	208	233
UK	454	484	656	2,320	1,940	1,347	1,449	569	350	554	483	593	365	310	790	2,140	1,738	1,163	1,444	956	713	410	443	779
Total	667	641	878	2,477	2,074	1,552	1,678	714	472	812	701	823	559	497	1,006	2,287	1,979	1,363	1,597	1,079	978	647	663	1,014

2005/6	2006/7	2007/8	2008/9	09/10
FYE	FYE	FYE	FYE	FYE
2,479	20	0	0	94
4,626	3,504	2,300	2,290	2,324
9,497	8,319	8,971	11,199	11,251
16,602	11,843	11,271	13,489	13,669

NB The data relates to application forms received, not total fees received.

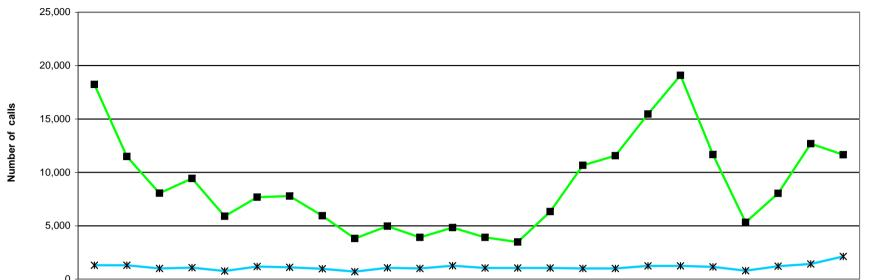
^{*} No grandparenting applications until practitioner psychologists section of register opened 1st July 2009





	2008								:	2009												2010			2005/6	2006/7	2007/8	2008/9	09/10
	Apr	May	Jun	Jul	Aug	Sep	Oct	Nov	Dec	Jan	Feb	Mar	Apr	May	Jun	Jul *	Aug	Sep	Oct	Nov	Dec	Jan	Feb	Mar	FYE	FYE	FYE	FYE	FYE
G/pting*																0	2	2	2	15	2	8	17	15	2,295	283	9	0	63
Intern	93	209	144	122	117	119	150	209	137	122	135	199	102	210	139	134	96	96	119	127	86	67	81	129	3,107	3,172	1,862	1,756	1,386
UK	506	493	528	1,926	1,837	1,507	1,422	685	341	496	480	553	366	262	588	2,140	1,802	1,128	1,459	1,034	763	419	414	694	9,474	8,870	8,355	10,774	11,069
Total	599	702	672	2,048	1,954	1,626	1,572	894	478	618	615	752	468	472	727	2,274	1,900	1,226	1,580	1,176	851	494	512	838	14,876	12,325	10,226	12,530	12,518

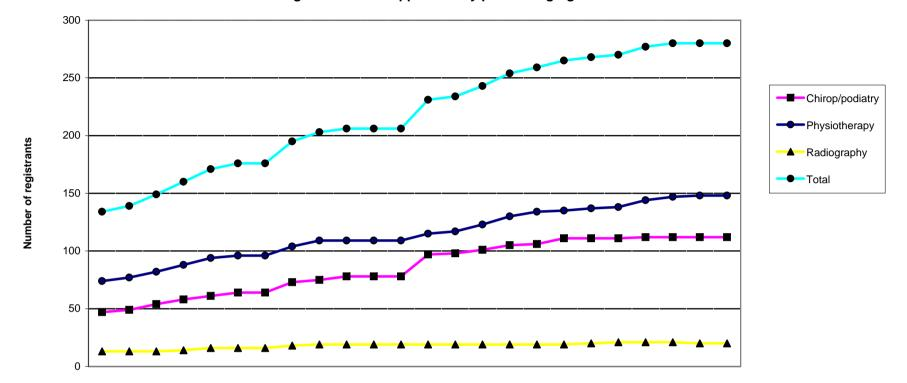
^{*} No grandparenting registrations until practitioner psychologists section of register opened 1st July 2009



─ ■UK received
-X-Intl & GP received

	2008									2009												2010			2005/6	2006/7	2007/8	2008/9	09/10
	Apr	May	Jun	Jul	Aug	Sep	Oct	Nov	Dec	Jan	Feb	Mar	Apr	May	Jun	Jul	Aug	Sep	Oct	Nov	Dec	Jan	Feb	Mar	FYE	FYE	FYE	FYE	FYE
Intl & GP																													
Intl & GP received	1,306	1,298	999	1,078	762	1,180	1,117	971	706	1,058	1,000	1,257	1,054	1,046	1,044	999	1,010	1,249	1,240	1,148	798	1,211	1,419	2,130	40,070	19,612	14,428	12,732	14,348
Answered	1,068	1,046	948	1,047	725	1,018	1,010	884	599	979	924	1,149	1,009	982	1,699	981	995	1,197	1,163	1,052	746	1,157	1,321	1,883	33,467	17,896	13,388	11,397	14,185
Calls answered (%)	82	81	95	97	95	86	90	91	85	93	92	91	96	94	98	98	99	96	94	92	94	96	93	88	84	92	93	90	95
Adandoned	238	252	51	31	37	162	107	87	107	79	76	108	45	64	23	18	15	52	77	96	52	54	98	247	6,627	1,716	1,040	1,335	841
Avg answer time (sec)	15	46	33	26	28	47	54	53	36	40	22	29	24	21	15	18	20	34	44	54	42	34	52	75	25	14	13	36	36
Avg talk time (min)	3.22	3.26	3.25	3.03	3.10	3.21	3.39	3.20	3.27	3.37	3.24	3.43	3.14	3.11	3.16	3.17	3.14	3.06	3.18	3.19	3.23	3.27	3.35	3.17	2.32	2.64	2.79	3.25	3.18
uĸ																													ı
UK received	18,235	11,490	8,058	9,432	5,892	7,680	7,788	5,938	3,806	4,959	3,918	4,822	3,912	3,476	6,334	10,658	11,570	15,463	19,097	11,668	5,329	8,034	12,693	11,653	70,233	72,488	123,967	92,018	######
Answered	8,322	9,297	7,765	9,001	5,662	7,517	7,596	5,796	3,780	4,902	3,889	4,766	3,896	3,457	6,308	10,478	11,301	14,283	16,034	10,171	5,108	7,789	11,951	10,797	50,518	67,493	91,923	78,293	######
Calls answered (%)	46	81	96	95	96	98	98	98	99	99	99	99	99	99	99	99	98	92	84	87	96	97	94	93	70	93	79	92	95
Adandoned	9,913	2,193	293	431	230	163	192	142	26	57	29	56	16	19	26	180	269	1,180	3,063	1,497	221	245	742	856	10,719	6,335	32,034	13,725	8,314
Avg answer time (sec)	520	179	52	70	57	18	28	25	17	21	15	18	14	14	12	21	26	61	118	137	35	32	48	60	64	45	102	85	48
Avg talk time (min)	3.28	3.16	2.47	2.34	2.52	2.42	2,40	2.40	2.50	2.39	2.41	2.48	2.43	2.49	2.25	2.18	2.26	2.27	2.35	2.48	2.43	2.37	2.41	2.53	1.78	2.16	2.65	2.58	2.37

Number of registrants with supplementary prescribing rights 2008-10



	2008									2009												2010		ĺ
	Apr	May	Jun	Jul	Aug	Sep	Oct	Nov	Dec	Jan	Feb	Mar	Apr	May	Jun	Jul	Aug	Sep	Oct	Nov	Dec	Jan	Feb	Mar
Chirop/podiatry	47	49	54	58	61	64	64	73	75	78	78	78	97	98	101	105	106	111	111	111	112	112	112	112
Physiotherapy	74	77	82	88	94	96	96	104	109	109	109	109	115	117	123	130	134	135	137	138	144	147	148	148
Radiography	13	13	13	14	16	16	16	18	19	19	19	19	19	19	19	19	19	19	20	21	21	21	20	20
Total	134	139	149	160	171	176	176	195	203	206	206	206	231	234	243	254	259	265	268	270	277	280	280	280

2006/7	2007/8	2008/9	09/10
FYE	FYE	FYE	FYE
15	40	78	112
28	74	109	148
0	7	19	20
43	121	206	280