

Communications Committee – Wednesday, 24 October 2007

Website Statistics Report

Executive summary and recommendations

Introduction

The Web Manager has produced a statistical report which covers the period 1 April 2007 to 30 September 2007. The reports summarise the number of visits to the site, the average visit duration, the origin of visits as well as identifying the most popular pages and the most popular files downloaded from the site.

The main items to note from the statistics include:

- 43,000 visitors per month (visitors = individual users who have visited the website)
- 81,000 visits per month (visits = the activity of a user to the website)
- 2,657 visits per day
- 491,000 page views per month (page views = individual pages looked at)
- 16.112 page views per day
- 6 page views per visit
- 67% of visits are from the UK
- The top three most visited pages are the home page, the apply section and the about registration section.
- Other frequently visited pages include: the hearings page (28,000 visits); the standards page (26,000 visits); the approved course list (20,000); and the cpd page (18,000).
- The most frequently downloaded documents include: the UK application pack (19,000 downloads); the international application pack (13,500 downloads); and the CPD short and long guides (approximately 7000 downloads each)

Note: the figures quoted are the average amounts for the six months from 1 April 2007 to 30 September 2007

Decision

This paper is for information only. No decision is required.

Background information

Resource implications

None

Financial implications

None

Appendices

Webtrends report for hpc-uk.org 1 April 2007 – 30 September 2007

Date of paper

24 October 2007

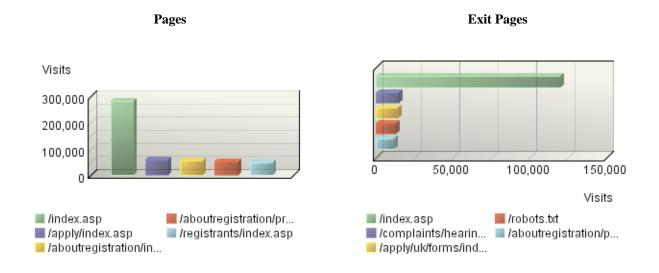
hpc-uk.org

Custom View: 01/04/07 - 30/09/07

01 April 2007 00:00:00 – 30 September 2007 23:59:58

Overview Dashboard

This displays key graphs and tables that provide an overview of the entire report. You can click on a graph title to navigate to the corresponding report page.



Referring Site

100%

Direct Traffic

Visits

Visit Summary

Visits	486,237
Average per Day	2,657
Average Visit Duration	00:09:49
Median Visit Duration	00:02:49
International Visits	32.68%
Visits of Unknown Origin	0.02%
Visits from Your Country: United Kingdom (UK)	67.30%

Overview Dashboard

Visitors Dashboard

This dashboard displays key graphs and tables that provide an overview of the Visitors chapter. You can click on a graph title to navigate to the corresponding report page.

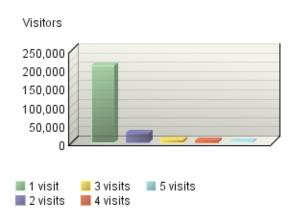
Visit Summary

Visits	486,237
Average per Day	2,657
Average Visit Duration	00:09:49
Median Visit Duration	00:02:49
International Visits	32.68%
Visits of Unknown Origin	0.02%
Visits from Your Country: United Kingdom (UK)	67.30%

Visitor Summary

Visitors	259,322
Visitors Who Visited Once	207,044
Visitors Who Visited More Than Once	52,278
Average Visits per Visitor	1.88

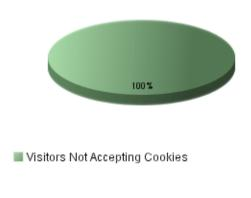
Visitors by Number of Visits



New vs. Returning Visitors

Key Metrics Summary





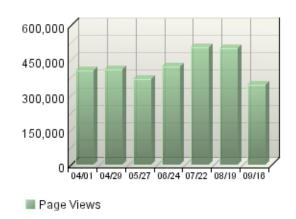
Visits

Visitors Dashboard 1

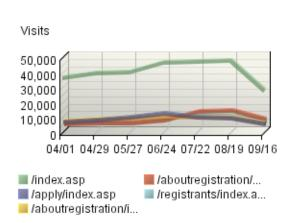
Pages Dashboard

This dashboard displays key graphs and tables that provide an overview of the Pages chapter. You can click on a graph title to navigate to the corresponding report page.





Pages Trend



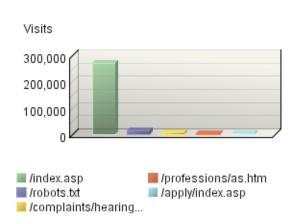
Content Groups

No data is available for this graph.

Page View Summary

Page Views	2,948,650
Average per Day	16,112
Average Page Views per Visit	6.06

Entry Pages

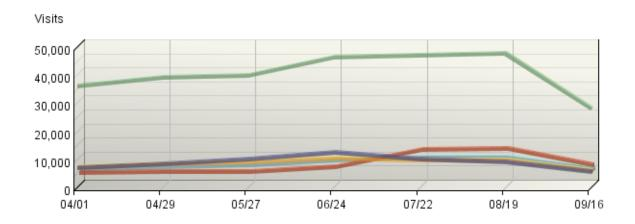


Pages Dashboard 1

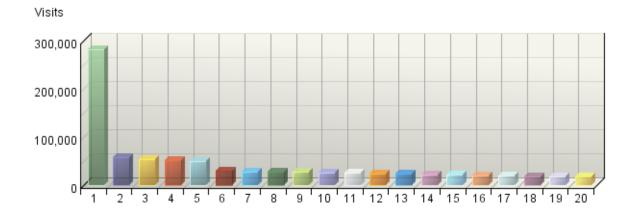
Pages

This identifies the most popular web pages on your site and shows you the number of visits for each, and displays the average length of time the page was viewed.

Pages Trend



Pages



Pages

	Pages	Visits	Views	Average Time Viewed
1.	HPC -Health Professions Council http://www.hpc-uk.org/index.asp	282,248	466,010	00:01:51
2 .	HPC -Health Professions Council -Apply http://www.hpc-uk.org/apply/index.asp	57,815	88,490	00:00:27
3 .	HPC -Health Professions Council -About Registration http://www.hpc-uk.org/aboutregistration/index.asp	54,084	82,575	00:00:38
4 .	HPC -Health Professions Council -Professions http://www.hpc-uk.org/aboutregistration/professions/index.asp	51,468	94,421	00:00:46
5 .	HPC -Health Professions Council -Registrants http://www.hpc-uk.org/registrants/index.asp	49,341	73,641	00:00:34
6.	HPC -Health Professions Council -About Us http://www.hpc-uk.org/aboutus/index.asp	29,210	42,588	00:00:31
7.	HPC -Health Professions Council -Search http://www.hpc-uk.org/search/index.asp	28,945	66,786	00:00:28
8 .	HPC -Health Professions Council -Hearings http://www.hpc-uk.org/complaints/hearings/index.asp	28,638	221,310	00:00:39
9.	HPC -Health Professions Council -Complaints http://www.hpc-uk.org/complaints/index.asp	28,381	40,904	00:00:22
1 0.	HPC -Health Professions Council -Standards http://www.hpc-uk.org/publications/standards/index.asp	26,402	66,480	00:01:35
1 1.	HPC -Health Professions Council -UK approved course http://www.hpc-uk.org/apply/uk/index.asp	25,598	34,221	00:00:28
1 2.	http://www.hpc-uk.org/publications/index.asp	24,064	61,885	00:01:05
1 3.	http://www.hpc-uk.org/aboutregistration/there-gister/index.asp	23,564	34,227	00:00:44
1 4.	HPC -Health Professions Council -International http://www.hpc-uk.org/apply/international/index.asp	22,240	31,634	00:00:50
1 5.	HPC -Health Professions Council -Download application forms http://www.hpc-uk.org/apply/uk/forms/index.asp	21,118	29,401	00:04:10
1 6.	HPC -Health Professions Council -Register of approved courses http://www.hpc-uk.org/aboutregistration/educationandtraining/approvedcourses/index.asp	20,855	32,559	00:00:24
1 7.	HPC -Health Professions Council -UK approved course http://www.hpc-uk.org/apply/uk/	20,844	24,564	00:00:04

	Pages	Visits	Views	Average Time Viewed
1 8.	HPC -Health Professions Council -Continuing professional development http://www.hpc-uk.org/registrants/cpd/index.asp	18,246	28,042	00:00:55
1 9.	HPC -Health Professions Council -Contact us http://www.hpc-uk.org/aboutus/contactus/in-dex.asp	18,068	25,388	00:01:11
20.	HPC -Health Professions Council -News http://www.hpc-uk.org/mediaandevents/news/ index.asp	17,913	31,996	00:00:33
	Subtotal for rows 1–20	-	1,577,122	-
	Other	-	1,371,528	-
	Total	-	2,948,650	-

Items 1-20 of 2,000

Pages

	Pages	Average Time to Serve (ms)
1.	HPC -Health Professions Council http://www.hpc-uk.org/index.asp	0
2 .	HPC -Health Professions Council -Apply http://www.hpc-uk.org/apply/index.asp	0
3.	HPC -Health Professions Council -About Registration http://www.hpc-uk.org/aboutregistration/index.asp	0
4.	HPC -Health Professions Council -Professions http://www.hpc-uk.org/aboutregistration/professions/index.asp	0
5.	HPC -Health Professions Council -Registrants trants http://www.hpc-uk.org/registrants/index.asp	0
6.	HPC -Health Professions Council -About Us http://www.hpc-uk.org/aboutus/index.asp	0
7 .	HPC -Health Professions Council -Search http://www.hpc-uk.org/search/index.asp	0
8 .	HPC -Health Professions Council -Hearings http://www.hpc-uk.org/complaints/hearings/in- dex.asp	0
9.	HPC -Health Professions Council -Com- plaints http://www.hpc-uk.org/complaints/index.asp	0

Pages - Help Card



Column Definitions

Pages

Any displayed page. You can specify for each profile the types of files that qualify as a page. These settings can be changed by the WebTrends administrator.

Visits

Number of visits to this page. A visit is a series of actions that begins when a visitor views the first page from the server, and ends when the visitor leaves the site or remains idle beyond the idle-time limit. The default idle-time limit is thirty minutes. This time limit can be changed by the system administrator.

Views

Number of times this page was viewed by visitors.

Average Time Viewed

Average length of time the specified page was viewed. (The format is hh:mm:ss -hours:minutes:seconds.)

Average Time to Serve

Average amount of time (in milliseconds) it took to serve each document during the specified time interval. The time to serve spans from the time the server got a page request until it transmitted all the data.

Note: Note that in order to show a total for this column, the value is computed to 2 decimal places. However, because the data for each row is an integer measured in milliseconds, the two decimal places are not significant for Average Time to Serve row values. If the entire column shows values of zero, your web server may not be logging Time to Serve information.



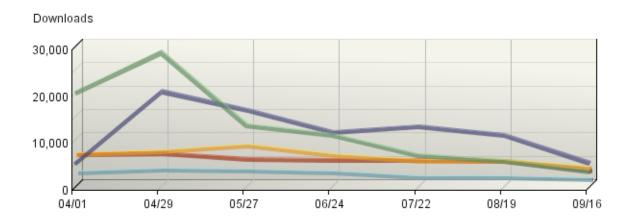
Report Descriptions

Pages with good content and design are more likely to attract visitors and be revisited. Less popular pages on a site can be made more appealing by improving the content or incorporating design elements similar to that on the more important pages. Always remember that people are far more interested in content than in design, and average view times can help determine which content is most important to your visitors.

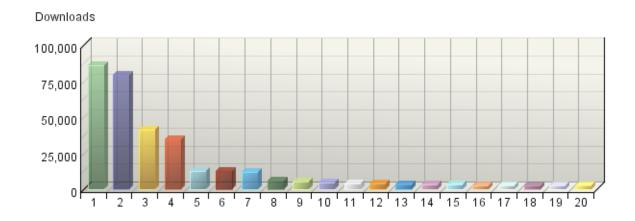
Downloaded Files

This report identifies the most popular files downloaded from your site.

Downloaded Files Trend



Downloaded Files



Downloaded Files

Downloaded Files	Downloads	% Downloads	Visits
1. http://www.hpc-uk.org/assets/documents/ 100008ADHPC_UK_application_pack.pdf	86,204	20.20%	19,505

Downloaded Files 1

	Downloaded Files	Downloads	% Downloads	Visits
2.	http://www.hpc-uk.org/assets/documents/ 10001A5EApprovalProcessSupplementaryIn- formationforEducationProviders.pdf	79,201	18.56%	515
3.	http://www.hpc-uk.org/assets/documents/ 1000119FShort_guide_to_CPD.pdf	41,161	9.64%	7,731
4.	http://www.hpc-uk.org/assets/documents/ 100008AFHPC_International_application_ pack.pdf	34,907	8.18%	13,576
5 .	http://www.hpc-uk.org/assets/documents/ 1000062CHPC034HPCA5_Standards_of_con- duct_performance_and_ethics.pdf	12,693	2.97%	8,370
6.	http://www.hpc-uk.org/Assets/documents/ 10001368HPC_RTP_application_pack.pdf	12,465	2.92%	2,472
7 .	http://www.hpc-uk.org/assets/documents/ 10001314CPD_and_your_registration.pdf	12,232	2.87%	6,589
8 .	http://www.hpc-uk.org/assets/documents/ 1000056AHPC_Course_information_form.doc	6,241	1.46%	5,145
9.	http://www.hpc-uk.org/assets/documents/ 10000DBCStandards_of_Proficiency_Physio- therapists.pdf	5,443	1.28%	3,424
1 0.	http://www.hpc-uk.org/assets/documents/ 10001B15HPC_Readmission_application_ pack.pdf	4,794	1.12%	2,196
11.	http://www.hpc-uk.org/assets/documents/ 10000512Standards_of_Proficiency_Occupa- tional_Therapists.pdf	4,332	1.01%	2,470
1 2.	http://www.hpc-uk.org/assets/documents/ 10000290HPC034HPCA5_Standards_of_con- duct_performance_and_ethics.pdf	4,298	1.01%	2,998
1 3.	http://www.hpc-uk.org/assets/documents/ 10001C84FTP_annual_report_2007_cfw.pdf	3,623	0.85%	458
1 4.	http://www.hpc-uk.org/assets/documents/ 10001364returning_to_practice.pdf	3,377	0.79%	2,085
1 5.	http://www.hpc-uk.org/assets/documents/ 10000575cpd_consultation_document.pdf	3,289	0.77%	380
1 6.	http://www.hpc-uk.org/assets/documents/ 10000BCF46345Educ-Train-SOPA5_v2.pdf	2,912	0.68%	2,111
1 7.	http://www.hpc-uk.org/assets/documents/ 10001A84HPCInFocus,Issue10.pdf	2,582	0.60%	1,764
1 8.	http://www.hpc-uk.org/assets/documents/ 10000DBDStandards_of_Proficiency_Radio- graphers.pdf	2,543	0.60%	1,749
1 9.	http://www.hpc-uk.org/assets/documents/ 100004FDStandards_of_Proficiency_Biomed- ical_Scientists.pdf	2,516	0.59%	1,725
20.	http://www.hpc-uk.org/_vti_bin/owssvr.dll	2,502	0.59%	1,253
	Subtotal for rows 1–20	327,315	76.69%	86,516
	Other	99,497	23.31%	69,131

2 Downloaded Files

Downloaded Files Downloads % Downloads Visits
Total 426,812 100.00% 155,647

Items 1-20 of 1,000

Downloaded Files - Help Card



Column Definitions

Files

The path and filename of the file being analyzed.

Downloads

Number of times the specified file was downloaded by a visitor. If an error occurred during a transfer, the transfer is not counted. Note that downloaded PDF files may cause an inflated count.

Visits

Number of visits that accessed the specified files. A visit is a series of actions that begins when a visitor views their first page from the server, and ends when the visitor leaves the site or remains idle beyond the idle-time limit. The default idle-time limit is thirty minutes. This time limit can be changed by the system administrator.



Report Descriptions

If you are using an SDC data source, then this report is not applicable.

This information shows you the most popular downloadable files on your web site. Files that don't appear on the list, or appear low on the list, may require maintenance such as decreasing the file size, improving link placement, or elimination to make room for more popular content.

Downloaded Files 3

HPC website statistics

	Visits	Visitors	Page views
Jan-06	84,022	39,841	470,102
Feb-06	75,538	36,069	437,895
Mar-06	87,706	41,778	550,879
Apr-06	79,858	39,802	427,703
May-06	83,990	39,934	500,389
Jun-06	79,085	38,411	521,637
Jul-06	83,714	41,000	465,300
Aug-06	75,314	37,222	388,132
Sep-06	72,570	36,855	483,312
Oct-06	78,884	39,603	469,731
Nov-06	71,146	36,563	396,605
Dec-06	56,815	29,616	280,672
Jan-07	76,981	39,593	397,822
Feb-07	68,663	36,639	365,251
Mar-07	73,409	39,877	479,064
Apr-07	67,613	38,449	426,840
May-07	73,761	40,356	449,973
Jun-07	76,634	41,275	401,254
Jul-07	88,523	46,936	505,622
Aug-07	89,023	44,985	552,056
Sep-07	90,683	47,321	612,905

